Merton Council

BUSINESS PLAN 2017-21

SAVINGS PROPOSALS CONSULTATION PACK

Members are requested to bring this consultation pack to the following meetings:-

Healthier Communities & Older People O&S Panel	10 January 2017
Children and Young People Overview and Scrutiny Panel	11 January 2017
Sustainable Communities Overview and Scrutiny Panel	12 January 2017
Overview and Scrutiny Commission	26 January 2017
Cabinet	13 February 2017
Budget Council	1 March 2017



Contents Page

	Page Numbers
Full index listing all contents	3-6
Summary of service departments progress against savings targets	7
Amendments to previously agreed savings Cabinet October 2016 (discussed in round one of budget scrutiny)	9-21
Savings Cabinet December 2016	23-36
Amendments to previously agreed savings Cabinet December 2016	37-44
Budget growth proposals Cabinet December 2016	45-47
Equality Impact Assessments – replacement savings	49-65
Equality Impact Assessments – new savings	67-141
Draft service plans December 2016	143-200
Departmental budget summaries 2017-18	201-238
Council tax and council spending consultation results	239-282



Full list of contents, including page numbers for each savings proposal and associated equality impact assessment (Eq. Impact)
All sections are grouped by Scrutiny Panel/Commission

AMENDMENTS TO PREVIOUSLY AGREED SAVINGS (CABINET 12 OCTOBER)	Page No.	Eq. Impact Page No.
Discussed at budget scrutiny meetings in November		
OVERVIEW AND SCRUTINY COMMISSION		
Infrastructure and Transactions		
CS71 – delete two in-house trainer posts now split	9&12	
between 2017/18 and 2018/19 rather than all in 2017/18		
Human Resources		
CS75 – review of COT team through wider partnership	9&12	
approach deferred from 2017/18 to 2018/19		
Infrastructure and Transactions		
CSD2 – energy savings deferred from 2017/18 to 2018/19	10&13	
CSD7 – restructure post and print section and delete 2FTE	11&13	
posts deferred from 2017/18 to 2018/19		
Human Resources		
CSD30 – removal of dedicated COT support for schools	11&14	
deferred from 2017/18 to 2018/19		
Replacement		
Review of balance sheet management to offset savings	14	
deferred to 2018/19		
Safer Merton		
E&R43 – reductions in staffing replaced savings from other	19&20	55
cost lines following reprofiling of the service's budget		
CHILDREN AND YOUNG PEOPLE O&S PANEL		
Commissioning Strategy and Performance		
CSF2015-05 - schools organisation and contracts service	15	
review brought forward from 2018/19 to 2017/18		
Cross cutting		
CSF2015-06 – data review and centralisation deferred	15&16	
from 2017/18 to 2018/19	_	
CSF2015-09 – review of CSF staffing structure beneath	15&17	49
management level savings deferred for a year		
Cross cutting – new saving		
CSF2016-01 - deletion of an Assistant Director, Service	18	
Manager and 0.5 admin support post as part of phased		
restructure of the department		
SUSTAINABLE COMMUNITIES O&S PANEL		
Library and Heritage Service	<u> </u>	<u> </u>
CH67-additional staffing efficiencies and consolidation of	21	58
branch managers saving for 2017/18 replaced by reduction		
in People's Network costs in 2017/18, with £27k shortfall		

NEW DEPARTMENTAL SAVING PROPOSALS (CABINET 12 DECEMBER 2016)	Page No.	Eq. Impact Page No.
For discussion at budget scrutiny meetings in January		
OVERVIEW AND SCRUTINY COMMISSION		
Corporate Services - Resources		
CS2016-01 Insurance – reduction in contribution to self	23	67
insurance fund		
Corporate Services – Revenues and Benefits		
CS2016-02 restructure of Housing Benefits section due to	24	70
roll out of Universal Credit		
Corporate Services – Corporate Governance		
CS2016-03 Democracy Services – reduction to supplies	25	75
and services budget		
Corporate Services – Customer Services		
CS2016-04 Increase income through Registrars service	25	Not applicable
CS2016-05 Increase income through translations	26	Not applicable
CS2016-06 Merton Link efficiency savings	26	Not applicable
CS2016-07 Cash collection reduction	27	78
Corporate Services – Infrastructure & Transactions		
CS2016-08 Facilities Management – potential income from	28	83
letting two floors of Civic Centre		
CHILDREN AND YOUNG PEOPLE O&S PANEL		
CSF- Social Care and Youth Inclusion		
CSF2016-02 Reduced costs/offer through the national	29	Not applicable
centralised adoption initiative		
CSF – Cross Cutting		
CSF2016-03 Further staff savings to be identified across	30	86
the department.		
HEALTHIER COMMUNITIES & OLDER PEOPLE O&S PA	NEI	
	INCL	
Adult Social Care – Placements	26	100
CH70 – Home Care	36	133
	1	

NEW DEPARTMENTAL SAVING PROPOSALS (CABINET 12 DECEMBER 2016)	Page No.	Eq. Impact Page No.
For discussion at budget scrutiny meetings in January		
SUSTAINABLE COMMUNITIES O&S PANEL		
E&R - Regulatory Services		
ENR1 – further expansion of the shared service	31	102
E&R - Parking & CCTV Services		
ENR2 - Pay & Display Bays parking for motorcycles and	31	105
blue badge owners		
ENR3 - Increase the cost of existing Town Centre Season	32	108
Tickets in Morden, Mitcham and Wimbledon.		
ENR4 - Charge local businesses for monitoring their CCTV	32	111
E&R – Waste Services		
ENR6 – wider departmental restructure	33	118
ENR9 Waste disposal - Increase enforcement activities of	35	129
internal team to ensure operational service is cost neutral		
E&R – Transport Services		
ENR5 - Delete 1 Senior Management post	33	114
ENR7 - Shared Fleet services function with LB Sutton	34	123
E&R - Property Management		
ENR8 - Increased income from rent reviews	34	126
		+
C&H – Library and Heritage Service		
CH67 - Merton Arts Space income	36	137
CH67 - Merton Arts Space income	36	137
	36	137
	36	137
CH67 - Merton Arts Space income	36	137
CH67 - Merton Arts Space income AMENDMENTS TO PREVIOUSLY AGREED SAVINGS	36	137
CH67 - Merton Arts Space income AMENDMENTS TO PREVIOUSLY AGREED SAVINGS	36	137
CH67 - Merton Arts Space income AMENDMENTS TO PREVIOUSLY AGREED SAVINGS (CABINET 12 DECEMBER 2016)	36	137
CH67 - Merton Arts Space income AMENDMENTS TO PREVIOUSLY AGREED SAVINGS (CABINET 12 DECEMBER 2016) SUSTAINABLE COMMUNITIES O&S PANEL Waste Services	36	137
CH67 - Merton Arts Space income AMENDMENTS TO PREVIOUSLY AGREED SAVINGS (CABINET 12 DECEMBER 2016) SUSTAINABLE COMMUNITIES O&S PANEL		137
CH67 - Merton Arts Space income AMENDMENTS TO PREVIOUSLY AGREED SAVINGS (CABINET 12 DECEMBER 2016) SUSTAINABLE COMMUNITIES O&S PANEL Waste Services EV08 - defer saving generated by increased recycling rate from 2017/18 to 2019/20		137
CH67 - Merton Arts Space income AMENDMENTS TO PREVIOUSLY AGREED SAVINGS (CABINET 12 DECEMBER 2016) SUSTAINABLE COMMUNITIES O&S PANEL Waste Services EV08 - defer saving generated by increased recycling rate from 2017/18 to 2019/20 Building and Development Control		137
CH67 - Merton Arts Space income AMENDMENTS TO PREVIOUSLY AGREED SAVINGS (CABINET 12 DECEMBER 2016) SUSTAINABLE COMMUNITIES O&S PANEL Waste Services EV08 - defer saving generated by increased recycling rate from 2017/18 to 2019/20 Building and Development Control D&BC - service review through shared service	37&38	137
CH67 - Merton Arts Space income AMENDMENTS TO PREVIOUSLY AGREED SAVINGS (CABINET 12 DECEMBER 2016) SUSTAINABLE COMMUNITIES O&S PANEL Waste Services EV08 - defer saving generated by increased recycling rate from 2017/18 to 2019/20 Building and Development Control D&BC - service review through shared service discussions- to be replaced by D&BC1-D&BC8:	37&38	
CH67 - Merton Arts Space income AMENDMENTS TO PREVIOUSLY AGREED SAVINGS (CABINET 12 DECEMBER 2016) SUSTAINABLE COMMUNITIES O&S PANEL Waste Services EV08 - defer saving generated by increased recycling rate from 2017/18 to 2019/20 Building and Development Control D&BC - service review through shared service discussions- to be replaced by D&BC1-D&BC8: D&BC1- fast track of householder planning applications	37&38 39 40	92
CH67 - Merton Arts Space income AMENDMENTS TO PREVIOUSLY AGREED SAVINGS (CABINET 12 DECEMBER 2016) SUSTAINABLE COMMUNITIES O&S PANEL Waste Services EV08 - defer saving generated by increased recycling rate from 2017/18 to 2019/20 Building and Development Control D&BC - service review through shared service discussions- to be replaced by D&BC1-D&BC8: D&BC1- fast track of householder planning applications D&BC2- growth in PPA and pre-app income	37&38 39 40 41	92 92
AMENDMENTS TO PREVIOUSLY AGREED SAVINGS (CABINET 12 DECEMBER 2016) SUSTAINABLE COMMUNITIES O&S PANEL Waste Services EV08 – defer saving generated by increased recycling rate from 2017/18 to 2019/20 Building and Development Control D&BC – service review through shared service discussions- to be replaced by D&BC1-D&BC8: D&BC1- fast track of householder planning applications D&BC2- growth in PPA and pre-app income D&BC3- commercialisation of building control	37&38 39 40 41 41	92 92 92 95
AMENDMENTS TO PREVIOUSLY AGREED SAVINGS (CABINET 12 DECEMBER 2016) SUSTAINABLE COMMUNITIES O&S PANEL Waste Services EV08 – defer saving generated by increased recycling rate from 2017/18 to 2019/20 Building and Development Control D&BC – service review through shared service discussions- to be replaced by D&BC1-D&BC8: D&BC1- fast track of householder planning applications D&BC2- growth in PPA and pre-app income D&BC3- commercialisation of building control D&BC4- deletion of 1FTE manager or deputy	37&38 39 40 41 41 42	92 92 95 92
AMENDMENTS TO PREVIOUSLY AGREED SAVINGS (CABINET 12 DECEMBER 2016) SUSTAINABLE COMMUNITIES O&S PANEL Waste Services EV08 – defer saving generated by increased recycling rate from 2017/18 to 2019/20 Building and Development Control D&BC – service review through shared service discussions- to be replaced by D&BC1-D&BC8: D&BC1- fast track of householder planning applications D&BC2- growth in PPA and pre-app income D&BC3- commercialisation of building control D&BC4- deletion of 1FTE manager or deputy D&BC5- eliminate the Planning Duty service	37&38 39 40 41 41 42 42	92 92 92 95 92 92 92
AMENDMENTS TO PREVIOUSLY AGREED SAVINGS (CABINET 12 DECEMBER 2016) SUSTAINABLE COMMUNITIES O&S PANEL Waste Services EV08 – defer saving generated by increased recycling rate from 2017/18 to 2019/20 Building and Development Control D&BC – service review through shared service discussions- to be replaced by D&BC1-D&BC8: D&BC1- fast track of householder planning applications D&BC2- growth in PPA and pre-app income D&BC3- commercialisation of building control D&BC4- deletion of 1FTE manager or deputy D&BC5- eliminate the Planning Duty service D&BC6- stop sending consultation letters on applications	37&38 39 40 41 41 42	92 92 95 92
AMENDMENTS TO PREVIOUSLY AGREED SAVINGS (CABINET 12 DECEMBER 2016) SUSTAINABLE COMMUNITIES O&S PANEL Waste Services EV08 – defer saving generated by increased recycling rate from 2017/18 to 2019/20 Building and Development Control D&BC – service review through shared service discussions- to be replaced by D&BC1-D&BC8: D&BC1- fast track of householder planning applications D&BC2- growth in PPA and pre-app income D&BC3- commercialisation of building control D&BC4- deletion of 1FTE manager or deputy D&BC5- eliminate the Planning Duty service D&BC6- stop sending consultation letters on applications and erect site notices only	37&38 39 40 41 41 42 42 43	92 92 92 95 92 92 92 92
AMENDMENTS TO PREVIOUSLY AGREED SAVINGS (CABINET 12 DECEMBER 2016) SUSTAINABLE COMMUNITIES O&S PANEL Waste Services EV08 – defer saving generated by increased recycling rate from 2017/18 to 2019/20 Building and Development Control D&BC – service review through shared service discussions- to be replaced by D&BC1-D&BC8: D&BC1- fast track of householder planning applications D&BC2- growth in PPA and pre-app income D&BC3- commercialisation of building control D&BC4- deletion of 1FTE manager or deputy D&BC5- eliminate the Planning Duty service D&BC6- stop sending consultation letters on applications and erect site notices only D&BC7 – shared service collaboration with	37&38 39 40 41 41 42 42	92 92 92 95 92 92 92
AMENDMENTS TO PREVIOUSLY AGREED SAVINGS (CABINET 12 DECEMBER 2016) SUSTAINABLE COMMUNITIES O&S PANEL Waste Services EV08 – defer saving generated by increased recycling rate from 2017/18 to 2019/20 Building and Development Control D&BC – service review through shared service discussions- to be replaced by D&BC1-D&BC8: D&BC1- fast track of householder planning applications D&BC2- growth in PPA and pre-app income D&BC3- commercialisation of building control D&BC4- deletion of 1FTE manager or deputy D&BC5- eliminate the Planning Duty service D&BC6- stop sending consultation letters on applications and erect site notices only D&BC7 – shared service collaboration with Kingston/Sutton	37&38 39 40 41 41 42 42 43	92 92 92 95 92 92 92 92
AMENDMENTS TO PREVIOUSLY AGREED SAVINGS (CABINET 12 DECEMBER 2016) SUSTAINABLE COMMUNITIES O&S PANEL Waste Services EV08 – defer saving generated by increased recycling rate from 2017/18 to 2019/20 Building and Development Control D&BC – service review through shared service discussions- to be replaced by D&BC1-D&BC8: D&BC1- fast track of householder planning applications D&BC2- growth in PPA and pre-app income D&BC3- commercialisation of building control D&BC4- deletion of 1FTE manager or deputy D&BC5- eliminate the Planning Duty service D&BC6- stop sending consultation letters on applications and erect site notices only D&BC7 – shared service collaboration with	37&38 39 40 41 41 42 42 43	92 92 92 95 92 92 92 92

BUDGET GROWTH PROPOSALS	Page	
(CABINET 12 DECEMBER 2016)	No.	
OUIL DREW AND VOUNG BEODI E GOOD DANIEL		
CHILDREN AND YOUNG PEOPLE O&S PANEL	15	
C&YP Demographic pressures and new burdens growth	45	
OLIOTAINIADI E OOMMUNITIEO OOO BANIEI		
SUSTAINABLE COMMUNITIES O&S PANEL	40	
ERG1 Future Merton – Morden and Wimbledon	46	
regeneration	40	
ERG2 Waste Services – waste disposal costs	46	
HEALTHIER COMMUNITIES & OLDER PEOPLE O&S PA	ANEL	
	47	
New growth for adult social care placement budgets	47	
Reduction in income target for adult social care placements	47	
piacements		
SERVICE PLANS		
Children Schools & Families		
Children's Social Care and Youth Inclusion	146	
Education	148	
Community and Housing	110	
Adult Social Care	152	
Housing Needs and Enabling Services	154	
Libraries	156	
Merton Adult Education (Commissioned Service)	158	
Public Health	160	
Corporate Services		
Business Improvement	164	
Corporate Governance	166	
Customer Services	168	
Human Resources	170	
Infrastructure and Transactions	172	
Resources	174	
Legal Services	176	
Environment and Regeneration		
Development and Building Control	180	
Future Merton & Traffic and Highways	182	
Leisure & Cultural Development	184	
Parking	186	
Parks & Green Spaces (Commissioned Service)	188	
Property	190	
Regulatory Services Partnership	192	
Safer Merton	194	
Transport	196	
Waste Management & Cleansing (Commissioned Service)	198	

SUMMARY OF SERVICE DEPARTMENT'S PROGRESS AGAINST SAVINGS TARGETS

Savings Targets for 2017-21

Cabinet on 19 September 2016 agreed savings targets to be identified by service departments over the period 2017-21 as follows:-

SERVICE DEPARTMENT'S SAVINGS TARGETS FOR 2017-2021 BUSINESS PLANNING PROCESS	Total £000	Balance in amendments to existing savings £000	
Corporate Services	586	0	586
Children, Schools & Families	912	(234)	678
Environment & Regeneration	1,659	0	1,659
Community & Housing	312	27	339
Total Savings/Income Proposals	3,469	(207)	3,262

The proposals submitted by each department are summarised in the following table and set out in detail in Appendix 2 of the report to Cabinet 12 December 2016.

SUMMARY (cumulative)	2017/18 £000	2018/19 £000	2019/20 £000	2020/21 £000	Total £000
Corporate Services	0	0	586	0	586
Children, Schools & Families	0	0	228	0	228
Environment & Regeneration	0	0	913	0	913
Community & Housing	0	0	339	0	339
Total	0	0	2,066	0	2,066
Net Cumulative total	0	0	2,066	2,066	

Summary of progress to date

If all of the proposals are accepted, the balance remaining to find is:-

	Targets	Proposals	Balance
	£'000	£'000	£'000
Corporate Services	586	(586)	0
Children, Schools & Families	678	(228)	450
Environment & Regeneration	1,659	(913)	746
Community & Housing	339	(339)	0
Total	3,262	2,066	1,196



CORPORATE SERVICES SAVINGS - Original Savings

	Ref		Description of Saving	Baseline Budget £000	2017/18 £000	Risk Analysis Deliverability	Risk Analysis Reputational Impact	Type of Saving (see key)
D	CS71	Description Service Implication Staffing Implications Business Plan implications Impact on other departments Equalities	Infrastructure & Transactions Delete two in house trainers posts None 2 posts None None None		85	Low	Low	SS2
Pune 9	CS75	Implications Description	Human Resources Review of COT team staffing in light of potential for 4-borough shared service opportunities	506	58	M	M	SS1
		Service Implication Staffing Implications Business Plan implications	Aims to improve efficiencies and economies of scale through a wider partnership approach Likely to be x1 FTE reduction arising from staffing review Need to ensure service standards are maintained					
		Impact on other departments Equalities Implications	Need to ensure that service standards are maintained in light of staffing reductions Given the profile of the workforce is mainly female this will have an equality impact					

Jage s

CORPORATE SERVICES SAVINGS - Original Savings

	Ref	OLIVIOLO GA	Description of Saving		2017/18 £000	Risk Analysis Deliverability	Risk Analysis Reputational Impact	Type of Saving (see key)
	CSD2	Description	Infrastructure & Transactions Energy Savings (Subject to agreed investment of £1.5M)		150	М	L	SNS1
		Service Implication	None					
		Staffing Implications	None					
)) !		Business Plan implications	Will contribute towards improving performance in respect to business plan targets for the reduction of CO2 emissions from the Councils buildings.					
		Impact on other departments	None					
		Equalities Implications	None					

CORPORATE SERVICES SAVINGS - Original Savings

	Ref		Description of Saving	Baseline Budget £000	2017/18 £000	Risk Analysis Deliverability	Risk Analysis Reputational Impact	Type of Saving (see key)
		Division	Infrastructure & Transactions					
	CSD7	Description	Restructure Post & Print section and delete 2 FTE posts.	382	47	L	L	SS2
		Service	The reduction in resources will increase the time taken					
		Implication	to process both incoming and outgoing items of post, which may become critical during peak periods such as Council Tax billing.					
		Staffing Implications	Delete 2 FTE posts which will result in two staff redundancies.					
D		Business Plan implications	None					
		Impact on other departments	Reduction in current level of service may impact some time critical processes.					
<u>د</u> د		Equalities Implications	None					
		Division	Human Resources					
	CSD30	Description	Schools COT support (delivery of schools buy-back service)	425	152	Н	Н	SS2
		Service	Removal of dedicated COT support for schools					
		Implication						
		Staffing Implications	Post reductions					
		Business Plan implications	No dedicated COT service					
		Impact on other departments	No dedicated COT service					
		Equalities Implications	Impacts on female workforce					
		Total			492			

aye - I

CORPORATE SERVICES SAVINGS - Replacement Savings

	Ref		ozo ozvintos	Description of Saving	Baseline Budget £000	2017/18 £000	2018/19 £000	Risk Analysis Deliverability	Risk Analysis Reputational Impact	Type of Saving (see key)
Ū	CS71	1 SIII SIII SIII SIII SIII SIII SIII SI	mplications Business Plan mplications	None ication fing 2 posts ications iness Plan None ications act on other Artments allities None ications		(42)	(43)	Low	Low	SS2
200	CS75		Description	Human Resources Review of COT team	506		(58)	M	М	SS1
3		II S II II d E	mplications mpact on other	Aims to improve efficiencies and economies of scale through a wider partnership approach Likely to be x1 FTE reduction arising from staffing review Need to ensure service standards are maintained Need to ensure that service standards are maintained in light of staffing reductions Given the profile of the workforce is mainly female this will have an equality impact						

Page 12

CORPORATE SERVICES SAVINGS - Replacement Savings

	Ref	OLO GAVINGO	Description of Saving	Baseline Budget £000	2017/18 £000	2018/19 £000	Risk Analysis Deliverability	Risk Analysis Reputational Impact	Type of Saving (see key)
	CSD2	Description	Infrastructure & Transactions Energy Savings (Subject to agreed investment of £1.5M)			(150)	M	L	SNS1
		Service Implication	None						
		Staffing Implications	None						
		Business Plan implications	Will contribute towards improving performance in respect to business plan targets for the reduction of CO2 emissions from the Councils buildings.						
Dago		Impact on other departments	None						
2 2 		Equalities Implications	None						
	CSD7	<u>Division</u> Description	Infrastructure & Transactions Restructure Post & Print section and delete 2 FTE posts.	382		(47)	L	L	SS2
		Service Implication	The reduction in resources will increase the time taken to process both incoming and outgoing items of post, which may become critical during peak periods such as Council Tax billing.						
		Staffing	Delete 2 FTE posts which will result in two staff						
		Implications	redundancies.						
		Business Plan implications	None						
		Impact on other	Reduction in current level of service may impact some						
		departments	time critical processes.						
		Equalities	None						
		Implications							

age

CORPORATE SERVICES SAVINGS - Replacement Savings

	Ref		Description of Saving	Baseline Budget £000	2017/18 £000	2018/19 £000	Risk Analysis Deliverability	Risk Analysis Reputational Impact	Type of Saving (see key)
	CSD30	Division Description Service Implication Staffing Implications Business Plan implications Impact on other	Human Resources Schools COT support (delivery of schools buy-back service) Removal of dedicated COT support for schools Post reductions No dedicated COT service No dedicated COT service	425		(152)	Н	н	SS2
Pa		departments Equalities Implications	Impacts on female workforce						
 age 14	Replacement	Description Service Implication Staffing Implications Business Plan implications Impact on other departments	Review of balance sheet management None None To offset savings deferred to 2018/19 None		(450)	450	М	L	SNS1
		Equalities Implications TOTAL ORIGINAL SAVINGS	None		(492) 492	0			
		NET CHANGE			0	0			

Draft
DEPARTMENT: CHILDREN, SCHOOLS AND FAMILIES - SAVINGS TO BE REPLACED

Panel	Ref		Description of Saving	Baseline Budget £000	2017/18 £000	2018/19 £000	2019/20 £000	2020/21 £000	Risk Analysis Deliverability	Risk Analysis Reputational Impact
C&YP	CSF2015-05	<u>Service</u>	Commissioning, Strategy and Performance							
		Description	Property and contracts service review.	451		55			Medium	Medium
C&YP	CSF2015-06	<u>Service</u>	Cross Cutting							
		Description	Data review & centralisation.	377	40				Medium	Low
C&YP	CSF2015-09	<u>Service</u>	Cross Cutting							
		Description	Review of CSF staffing structure beneath management	1,049	189	201			Medium	Low
			level.							
Total C	tal Children, Schools and Families Savings						0	0		

DEPARTMENT: CHILDREN, SCHOOLS AND FAMILIES - REPLACEMENT SAVINGS

Р	Panel	Ref		Description of Saving	Baseline Budget 16/17 £000	2017/18 £000	2018/19 £000	2019/20 £000	2020/21 £000	Risk Analysis Deliverability	Risk Analysis Reputational Impact
age 15	C&YP		Description Service Implication Staffing Implications Business Plan implications	Commissioning, Strategy and Performance Schools organisation and contracts service review. There will be a lower volume of capital works to expand school provision and fewer contracts to manage enabling a reduction in project and contract management capacity. 1 FTE project manager post out of 3. None specific None specific We will use the Council's agreed HR policies and procedures for restructuring and will complete EAs. The TOM refresh includes an increased focus on delivering the restructure as well as flexible working/SCIS. This proposal is in line with TOM drive to increase efficiency and value via ensuring functions operate with minimum capacity needed.		65				Medium	Medium

Draft

Panel	Ref		Description of Saving	Baseline Budget 16/17 £000	2017/18 £000	2018/19 £000	2019/20 £000	2020/21 £000	Risk Analysis Deliverability	Risk Analysis Reputational Impact
Page 16		Service Description Service Implication Staffing Implications Business Plan implications Impact on other departments Equalities Implications TOM Implications	Cross Cutting Data review & centralisation. This saving will be achieved through i) centralising the residual data/performance monitoring capacity currently dispersed across operational divisions and ii) prioritising work to deliver statutory requirements only. Reduced capacity will impact on the deliverability of increased inspection burdons which is why the risk score for this saving has been revised. 1 FTE staffing of overall pool of 8 posts. None We will focus on statutory returns which may impact on requests from other departments. We will use the Council's agreed HR policies and procedures for restructuring. An EA will be developed for the service change staffing proposals. The TOM refresh includes an increased focus on delivering the restructure as well as flexible working and the introduction of the SCIS. This saving is in line with TOM direction of travel to focus on statutory responsibilities and organisation layer strategy. Delivery of a functioning MOSAIC product is key to delivering this saving.	377		40			Medium	Medium

Page 16

Draft

Panel	Ref		Description of Saving	Baseline Budget 16/17 £000	2017/18 £000	2018/19 £000	2019/20 £000	2020/21 £000	Risk Analysis Deliverability	Risk Analysis Reputational Impact
C&YP	CSF2015-09	<u>Service</u>	Cross Cutting							
Dage 17		Description Service Implication Staffing Implications Business Plan implications Impact on other departments Equalities Implications TOM Implications	Review of CSF staffing structure beneath management level. Deliver for September 2018 so estimated full year effect of £390k split over two years. With changes to the structure of the department, the implementation of SCIS and a focus on minimal education and social care core functions we will redesign our workforce across the smaller department. We have reviewed our workforce folowing our stratagy to reduce agency cost and changes to team management positions. Due to less experianced staff and increased inspection burdens, we revised the risk score for this saving. Expect a reduction of 13 posts from a total of 65FTE. We will prioritise our core statutory education and social care functions. A smaller workforce will reduce our ability to work on cross cutting issues and new developments. We will use the Council's agreed HR policies and procedures for restructuring. An EA will be developed for the service change staffing proposals. The TOM refresh includes an increased focus on delivering the restructure as well as flexible working and the introduction of the SCIS. The CSF workforce needs to be more highly skilled and flexible. Delivery of a functioning	1,049		189	201		High	Medium

'age 1 /

Draft

Panel	Ref		Description of Saving	Baseline Budget 16/17 £000	2017/18 £000	2018/19 £000	2019/20 £000	2020/21 £000	Risk Analysis Deliverability	Risk Analysis Reputational Impact
C&YP	CSF2016-01		Cross Cutting							
		Description	Deletion of Assistant Director, Service Manager and	1,509	224				High	Medium
			half an admin support posts as part of phased							
			restructure of the department.							
		Service Implication	The refocusing of our EY Service, minimal Youth offer and							
			reduced commissioning budgets alongside our introduction							
			of a department-wide case work system provide the							
			imperatives to restructure the department. A phased							
			approach across two years is proposed to enable a							
			managed transition to a significantly downsized							
		0. (1) 1 11 11	department.							
		Staffing Implications	2.5 FTE post reductions out of an establishment of 18 FTE							
			in the Senior Leadership Team and 30+ wider management posts across CSF.							
_		Business Plan								
			We will prioritise our core statutory education and social care functions however there will likely be reductions in							
		implications	volume and outcomes.							
5		Impact on other	A smaller management team will reduce our ability to work							
.		Impact on other	on cross cutting issues and new developments. This will							
ò		departments	have an impact on management support for partnership							
			working.							
		Equalities	We will use the Council's agreed HR policies and							
		Implications	procedures for restructuring. A single EIA will be							
		Implications	developed for the service change staffing proposals.							
		TOM Implications	The TOM refresh will include an increased focus on							
		Tom implications	delivering the restructure. The continued focus on LEAN							
			processes and disciplined performance management will							
			be critical. There are inter-dependencies to potential							
			national policy development with regard to Adoption, Youth							
			Justice and the Council's education duties which will impact on the deliverability of this saving.							
Total C	hildren, Schoo	ols and Families Saving		-	289	229	201	0		

60

-27

201

0

234

The net £234k increase in savings will be alloctaed towards the 2019/20 savings target for CSF

Previously Agreed Savings

Confidential

DEPARTMENT: ENVIRONMENT AND REGENERATION SAVINGS

Panel	Ref		Description of Saving	2017/18 £000	Risk Analysis Deliverability	Risk Analysis Reputational Impact	Type of Saving (see key)
2015/18	E&R43	Service/Section	Safer Merton				
		Description	Reductions in staffing across Safer Merton	70	High	High	SS2
		Service Implication	Reduction of our Community Safety offer to a statutory minimum				
			which would be ASB, Annual Strategic Assessment, some				
			Domestic Violence work, and limited strategic / partnership				
			activity.				
		Staffing Implications	2-3 FTEs to be deleted				
		Business Plan	This is in line with the team's TOM.				
		Impact on other	Council wide				
		Equalities Implications	Crime affects all members of the Community . Higher levels of				
			crime are reported in more deprived parts of the borough and				
			any reduction in capacity would potentially affect these areas				
			more .				
J		TOM Implications	None				

Alternative Savings proposals

DEPARTMENT: ENVIRONMENT AND REGENERATION SAVINGS

Panel	Ref		Description of Saving	2017/18 £000	Risk Analysis Deliverability	Risk Analysis Reputational Impact	Type of Saving (see key)
2015/18	E&R43	Service/Section	Safer Merton				
		Description	Reprofiling how Safer Merton will achieve savings of £70,000 in	70	High	High	SNS1
			2017-18. The reprofiling will see staff levels maintained and				
			budget reductions met through cutting back on non statutory				
			budgetary spend.				
		Service Implication	By reviewing every single budget line within Safer Merton's full				
			budget profile we have identified a range of efficiencies to be				
			made. The service will operate only with essential spend				
			requirements and we will remove large, non statutory service				
			costs. By making savings from each cost line we will achieve				
			budget reduction without the need to further reduce staffing levels				
7		Staffing Implications	No reduction in staff				
		Business Plan	In line with the TOM				
		implications					
		Impact on other	No additional impacts. Addressing crime and disorder remains a				
ى ك		departments	council wide responsibility				
		Equalities Implications	Crime affects all areas of the borough and all of the communities				
		_quantios implications	whom live within it. The partnerships response to these issues				
			requires a strong Safer Merton service and as such not reducing				
			staffing further is vital to achieving this outcome				
			, i				
		TOM Implications	None				

age 20

COMMUNITY AND HOUSING DEPARTMENT-Libraries REPLACEMENT FOR PREVIOUSLY AGREED SAVINGS

	Original Saving	js				Revised	Savings							
Ref	Description of Saving	2017/18 £'000		Description of Saving	2016/17 £000	2017/18 £000	2018/19 £000	2019/20 £000	Risk Analysis Deliverabi lity	Risk Analysis Reputatio nal Impact	Risk Analysis - Deliverabi lity	Risk Analysis - Reputatio nal Impact	Type of Saving (see key)	New Ref
				<u>Libraries</u>										
CH67				Additional staffing efficiencies and consolidation of branch managers	0	63			Н	Н			SS2	CH70
2017/18	Library & Heritage Service-Shared Management Structure	130	·	This proposal works in conjunction with the agreed savings of CH7 and CH49 and will further consolidate staffing across libraries whilst ensuring that all libraries remain open with current opening hours arrangements in place.										
				This proposal along with CH7 and CH49 will require an organisational restructure of the library service and a greater dependency on security services and volunteers. The overall FTE reduction is estimated at 10.65 FTE.										
			·	A reduction in staffing capacity could lead to reductions in achievement against KPI's and some key projects but this is mitigated by ensuring that the focus remains on key business plan objectives including library redevelopments and the schools and libraries membership scheme.										
7				Reduced capacity could lead to a reduction in customer support. This may have an impact on assisted digital support work but will be mitigated by reducing backroom processes and increasing voluntary support.										
				An Equalities Analysis has been completed and key actions identified will be implemented.										
CH67			Description	Reduction in People's Network costs	0	40			М	L			SNS1	CH71
2017/18	Library & Heritage Service-Shared Management Structure		Service Implications	Reductions in line costs and contracts mean that current levels of service for public Internet computers and Wi-Fi can be delivered at a reduced cost.										
			Staffing Implications	Not applicable.										
			Business Plan Implications	Not applicable - no impact on service.										
			Impact on other departments	Reduction in budget will mean that there will be no budget available for any unplanned works or upgrades.										
			Equalities Implications	None identified.										
	nmunity and Housing R				0	.00		0						
	mmunity and Housing D				0	130	0	0						
Net Shortfa	all: Community and Hou	ising Savings			Ü	27	0	0						

This page is intentionally left blank

Panel	Ref		Description of Saving	Baseline Budget 16/17 £000	2019/20 £000	Risk Analysis Deliverability	Risk Analysis Reputational Impact	Type of Saving (see key)
osc	CS2016 -01	Service/Section	Insurance					
		Description	Reduction in contribution to self insurance fund.					
		Service Implication	Reduction in fund limit recommended by the authority's actuaries.	870	100	L	L	SNS2
		Staffing Implications	None					
		Business Plan implications	None					
		Impact on other departments	None					
P		Equalities Implications	None					
Page		TOM Implications	None					

Panel	Ref		Description of Saving	Baseline Budget 16/17 £000	2019/20 £000	Risk Analysis Deliverability	Risk Analysis Reputational Impact	Type of Saving (see key)
		Service/Section	Revenues and Benefits					
osc	CS2016 -02	Description	Restructure of Housing Benefits section due to roll out of Universal Credit	1282	66	М	М	SS2
		Service Implication	Universal Credit roll out started for all claimants in SM4 in March 2016 and full roll out for new claims for the whole borough will be completed during 2017/18. This roll out will result in reduced caseload for Housing Benefit claims. The timeframe for the migration of remaining Housing Benefit claims is unknown at this stage					
Page		Staffing Implications	Reduction in 2 FTE - (possible redundancies) To be managed through agreed procedures					
e 24		Business Plan implications	None					
		Impact on other departments	None					
		Equalities Implications	Could impact on vulnerable and less well off in the community although responsibility for helping with housing costs for the majority of working age claimants will be with the DWP and no longer the council.					
		TOM Implications	The full implementation of Universal Credit and its impact are not yet fully known.					

Panel	Ref		Description of Saving	Baseline Budget 16/17 £000	2019/20 £000	Risk Analysis Deliverability	Risk Analysis Reputational Impact	Type of Saving (see key)
osc		Service/Section	Democracy Services					
	CS2016 -03		Supplies and services Proposed reduction in supplies and services budget, partly due to lower petrol and service costs following purchase of hybrid mayoral car and a reduction in printing costs for committee agendas		50	L	L	SNS1
		Staffing Implications	None					
		Business Plan implications	Saving is consistent with business plan objectives to reduce number of suplementary agendas and reduce printing costs					
Page		departments	None					
25		Equalities Implications	None					
		TOM Implications	Consistent with shift away from print towards on-line publication					
osc		Service/Section	Customers Services					
	CS2016 -04	Description	Increase income through Registrars service	-88	15	М	L	SI2
		Service Implication	Promotions to expand take up and introduction of new Home Office services					
		Staffing Implications	None					
		Business Plan implications	In line with business plan					
		=	No impact					
			No impact					
		TOM Implications	In line with TOM					

Panel	Ref		Description of Saving	Baseline Budget 16/17 £000	2019/20 £000	Risk Analysis Deliverability	Risk Analysis Reputational Impact	Type of Saving (see key)
osc		Service/Section	Customers Services					
	CS2016 -05	Description	Increase income through translations	-67	15	М	L	SI2
			Change to staffing structure to increase efficiency and					
		Staffing Implications	support expanded take up None					
			In line with business plan					
		implications Impact on other departments	None					
Page		Equalities	EIA will be required as part of organisational change process					
e 26 osc		TOM Implications	In line with TOM					
osc'		Service/Section	Customers Services					
	CS2016 -06	Description	Merton Link - efficiency savings	613	30	М	М	SNS1
		•	Efficiencies to reduce cost of service associated with expansion of service and introduction of new technology					
		Staffing Implications	None					
		Business Plan implications	In line with business plan					
		<u> </u>	None					
		departments Equalities	None					
		Implications	In line with TOM					

Panel	Ref		Description of Saving	Baseline Budget 16/17 £000	2019/20 £000	Risk Analysis Deliverability	Risk Analysis Reputational Impact	Type of Saving (see key)
osc		Service/Section	Customers Services					
	CS2016 -07	Description	Cash Collection Reduction	123	30	М	М	SP2
		Service Implication	Contract negotiation to reduce cash collection following introduction and roll-out of cashless parking					
		Staffing Implications	None					
Page 2		implications Impact on other departments Equalities Implications	None Reduction of parking collections following the roll-out of cashless parking None None					

Panel	Ref		Description of Saving	Baseline Budget 16/17 £000	2019/20 £000	Risk Analysis Deliverability	Risk Analysis Reputational Impact	Type of Saving (see key)
osc	CS2016 -08	Service/Section	Infrastructure & Transactions/Facilities Management		280	М	L	SI2
		Description	Potential income derived from letting two floors of vacant office space within the Civic centre to external/partner organisations.					
		Service Implication	None as the arrangements will be supported using existing resources within the restructured FM team					
		Staffing Implications	None.					
Page 28		Business Plan implications Impact on other departments	None New arrangements should improve outcomes for residents through a more integrated and efficient approach to the delivery of services that will be bought about through the colocation of health teams with Community & Housing and Children, Schools & Families.					
		Equalities Implications TOM Implications	None None as this is an agreed objective within the Corporate Services TOM impermentation plan.					

Total Corporate Services Savings

586

<u>Saving</u>	s Type	<u>Panel</u>	
SI1	Income - increase in current level of charges	osc	
SI2	Income - increase arising from expansion of existing service/new service		
SS2	Staffing: reduction in costs due to deletion/reduction in service	SPROP	Reduction in Property related costs
SNS1	Non - Staffing: reduction in costs due to efficiency		
SNS2	Non - Staffing: reduction in costs due to deletion/reduction in service		
SP1	Procurement / Third Party arrangements - efficiency		

Procurement / Third Party arrangements - deletion/reduction in service

Grants: Improved Efficiency of existing service currently funded by unringfenced grant

Grants: Existing service funded by new grant

SP2

SG1

SG2

APPENDIX 2

DEPARTMENT: Children, Schools and Families

Panel	Ref		Description of Saving	Baseline Budget 16/17 £000	2018/19 £000	2019/20 £000	2020/21 £000	Risk Analysis Deliverability	Risk Analysis Reputational Impact	Type of Saving (see key)
C&YP	CSF2016-02	<u>Service</u>	Children Social Care & Youth Inclusion							
		= '	Reduced costs/offer through the national centralised adoption initiative	509		78		High	High	SP1
		Service Implication	It is anticipated that the regional centralisation of adoption services will deliver savings through a larger commissioning base and the benefit of economies of scale.							
			Some staff may TUPE into the regional arrangements but this will not be known until later in the project							
		Business Plan implications								
		Impact on other departments	Will be implications with pressures on other CSF services							
			We will need to ensure the new arrangements maintain the							
Page			improvement of the adoption process and post adoption support to maintain and improve outcomes for this group of vulnerable children and young people. We will use the Council's agreed HR policies and procedures for restructuring and will complete EAs.							
			In line with CSF TOM							

DEPARTMENT: Children, Schools and Families

SPROP Reduction in Property related costs

Income - increase in current level of charges

Income - increase arising from expansion of existing service/new service

SI1

SI2

Panel	Ref		Description of Saving	Baseline Budget 16/17 £000	2017/18 £000	2018/19 £000	2019/20 £000	2020/21 £000	Risk Analysis Deliverability	Risk Analysis Reputational Impact	Type of Saving (see key)
C&YP	CSF2016-03	Service Description	<u>Cross Cutting</u> Further staff savings to be identified across the	811			150		High	High	SS2
		Service Implication	department. This is likely to impact on managing safe service and failing to meet regulatory requirements 3-6 staff - we will follow our usual HR processes						J	J	
Page		departments Equalities Implications TOM Implications	These reductions will place additional burdens on universal targeted and specialist services The majority of CSF's General Fund staff are delivering services for highly vulnerable children and young people. We will use the Council's agreed HR policies and procedures for restructuring and will complete EAs. The TOM sets out an approach to prioritisation but this level of saving will impact on those already most at risk and vulnerable young people at the top end of our Well Being								
Total O			Model		0	0	228	0			

<u>Saving</u>	<u>is Type</u>	<u>Panel</u>	
SS1	Staffing: reduction in costs due to efficiency		
SS2	Staffing: reduction in costs due to deletion/reduction in service	C&YP	Children & Young People
SNS1	Non - Staffing: reduction in costs due to efficiency	O&S	Overview & Scrutiny
SNS2	Non - Staffing: reduction in costs due to deletion/reduction in service	HC&OP	Healthier Communities & Older People
SP1	Procurement / Third Party arrangements - efficiency	SC	Sustainable Communities
SG1	Grants: Existing service funded by new grant		
SG2	Grants: Improved Efficiency of existing service currently funded by unringfenced grant		

Panel	Ref		Description of Saving	Baseline Budget 16/17 £000	2019/20 £000	Risk Analysis Deliverability	Risk Analysis Reputational Impact	Type of Saving (see key)
sc	ENR1	Service/Section	Regulatory Services				_	
		Description	Further expansion of the shared service.		100	Med	Low	SI2; SS1; SNS1
		Service Implication	This is a new business development associated with new partners over and above those we are already in discussion with joining the RSP					31131
		Staffing Implications	l					
		Business Plan	In line with TOM aspirations					
		implications						
		Impact on other	Potential increased demand on support services during set					
P		departments	up period					
a		Equalities	None					
Page		Implications						
4.5		TOM Implications	In line with TOM aspirations					
sc	ENR2	Service/Section	Parking & CCTV Services					
		Description	Pay & Display Bays (On and off street)		44	Low	High	SI1
		Service Implication	This proposal involves the introduction of a charge for					
			something that is provided for free at the moment.					
			Currently we make provision for motor cycle and Blue					
			Badge holders to park for free in pay and display bays both					
			on and off street.					
		Staffing Implications	None					
		Business Plan	None					
		implications						
		Impact on other	None					
		departments						
		Equalities	This will have a negative implication for persons who are					
		Implications	RDP.					
		TOM Implications	Would not be consistent with overall aspiration of improved service to customers.					

Panel	Ref		Description of Saving	Baseline Budget 16/17 £000	2019/20 £000	Risk Analysis Deliverability	Risk Analysis Reputational Impact	Type of Saving (see key)
sc	ENR3	Service/Section	Parking & CCTV Services		00	•		010
		Description	Increase the cost of existing Town Centre Season Tickets in Morden, Mitcham and Wimbledon.		33	Low	Med	SI2
		Service Implication	None					
		Staffing Implications	Modest implications related to administration and enforcement associated with permits.					
		Business Plan	None					
		implications						
		Impact on other	None					
Page		departments Equalities	None					
gg		Implications	None					
Ф		TOM Implications	Broadly consistent with TOM					
sထို	ENR4	Service/Section	Parking & CCTV Services					
		Description	Charge local business' for monitoring of their CCTV		100	Med	Low	SI2
		Service Implication	Expanded CCTV service					
		Staffing Implications	May require additional CCTV monitoring staff. The figure of 100k is net of any "invest to save" cost.					
		Business Plan	Expansion of service					
		implications						
		Impact on other	None					
		departments						
		Equalities	None					
		Implications	0 1 1 1 701 1 1 1 1 0 0 7 1					
		TOM Implications	Consistent with TOM objective of growing the CCTV service and developing it's commercial offer.					

Panel	Ref		Description of Saving	Baseline Budget 16/17 £000	2019/20 £000	Risk Analysis Deliverability	Risk Analysis Reputational Impact	Type of Saving (see key)
SC	ENR5	Service/Section Description Service Implication	Transport Services Delete 1 Senior Management post		76	Med	Low	SS2
		Staffing Implications	reduction of 1 fte					
		Business Plan implications	None					
		Impact on other	dependant on new clienting structure in 'Public Space,					
		departments	Contracting and commissioning dept'					
		Equalities	NONE					
P		Implications						
$\boldsymbol{\omega}$		TOM Implications	dependant on outcome of Fleet Review					
sea	ENR6	Service/Section	Waste Services					
		Description	Wider Department restructure		200	High	Low	SS2
33		Service Implication	Moving from a support function towards a commercialised commissioning and clienting service across the wider Public Space and Commissioning / Contract management team.					
		Staffing Implications	Equivalent of a reduction of c5 -6FTE across a range of grades					
		Business Plan	To be assessed following service changes and mobilisation					
		implications	of Phase C contracts.					
		Impact on other	TBC					
		departments						
		Equalities	TBC					
		Implications						
		TOM Implications	Consistent with TOM direction of travel					

Panel	Ref		Description of Saving	Baseline Budget 16/17 £000	2019/20 £000	Risk Analysis Deliverability	Risk Analysis Reputational Impact	Type of Saving (see key)
sc	ENR7	Service/Section Description Service Implication	Transport Services Shared Fleet services function with LB Sutton Additional administration for c40 vehicles		10	Med	Low	SI2
		Staffing Implications	None					
		Business Plan implications Impact on other	None None					
P		departments Equalities	None					
Page (Implications TOM Implications	This proposal is set out in the Council's Transport TOM and accords with maximising income from third parties.					
sc4	ENR8	Service/Section Description Service Implication	Property Mangement Increased income from rent reviews None		150	Med	Low	SI1
		Staffing Implications	Increased workload managed within existing staff team					
		Business Plan implications	Increased income from existing assets					
			Increased legal and corporate finance input					
		Equalities Implications	None					
		TOM Implications	In line with TOM proposals					

35

SG1

SG2

Grants: Existing service funded by new grant

SPROP Reduction in Property related costs

Grants: Improved Efficiency of existing service currently funded by unringfenced grant

Panel	Ref		Description of Saving	Baseline Budget 16/17 £000	2019/20 £000	Risk Analysis Deliverability	Risk Analysis Reputational Impact	Type of Saving (see key)
SC	ENR9	Service/Section	Waste disposal					
		Description	Increase level of Enforcement activities of internal team ensuring the operational service is cost neutral		200	High	Low	SNS1
	Service Implication None		None					
		Staffing Implications Skills Gap - Reduced level of engagement shifting focus to enforcement activities						
		Business Plan	Reduces level of engagement / inspections					
		implications						
		Impact on other	ICT - Upgrade to the current system may be required, as					
		departments	well as mobile devices for staff.					
Р		Equalities	None					
a		Implications						
age		TOM Implications	None					
()			Total Environment and Regeneration	on Savings	913		•	

Savings	<u>s Type</u>	<u>Panel</u>	
SI1	Income - increase in current level of charges	C&YP	Children & Young People
SI2	Income - increase arising from expansion of existing service/new service	CC	Corporate Capacity
SS1	Staffing: reduction in costs due to efficiency		
SS2	Staffing: reduction in costs due to deletion/reduction in service	HC&OP	Healthier Communities & Older People
SNS1	Non - Staffing: reduction in costs due to efficiency	SC	Sustainable Communities
SNS2	Non - Staffing: reduction in costs due to deletion/reduction in service		
SP1	Procurement / Third Party arrangements - efficiency		
SP2	Procurement / Third Party arrangements - deletion/reduction in service		

DEPARTMENT: Community and Housing 2019/20 Type of **Baseline** Risk Analysis 2019/20 Risk Analysis Saving Panel Ref Notes **Description of Saving Budget** Reputational £000 Deliverability (see key) 16/17 **Impact** Adult Social Care Service **Placements** HC&OP CH70 Description £301 SP1 **Home Care** Service Implication With additional investment into the service we plan a full implementation of new Home Care contracts in second full year, transferring all legacy spot placements and incentivising providers to reduce packages of care. Staffing Implications n/a **Business Plan** n/a implications Impact on other n/a departments **Equalities** The care workforce is predominantly female and with some providers may have a significant number of BME staff who would be subject to transfer of employment to an employer not of their **Implications** choice. **TOM Implications** n/a Service **Sub-total Adult Social Care Options** £301 P အ မင&**မှာ** (P Description Merton Arts Space income Library & Heritage CH67 £38 Н SI2 Service-Shared **Management Structure** 36 Outstanding 17/18 £27k , plus £11k allocation Service Implication Proposal to deliver income generation for the new Merton Arts Space venue in Wimbledon 19/20 Staffing Implications Emphasis on existing staff to be more commercially savvy to draw in additional funds **Business Plan** Supports objectives to improve income generation implications Impact on other None identified departments Equalities Merton Arts Space is a new multi-use arts and cultural space based in Wimbledon Library. The project has been funded by Arts Council England with aims to increase access to arts and **Implications** cultural opportunities through libraries. The requirement to draw additional income in will mean that there is less of a balance between community and commercial bookings. Current contract end July 2017 and it is expected to create similar arrangement like Wimbletech TOM Implications The figures included in this savings proposal cannot be fully quantified until a full year of activities has taken place (the space has only been open for 4 months). Savings are indicative at this stage until further analysis is completed Service **Sub-total Libraries Options** 38 Total Community & Housing 2019/20 339 27 Total Balance outstanding 2017/18-Libraries Total C&H Savings Proposal 2019/20 312 **Total C&H Savings Proposals** 339 (Shortfall)/Surplus

Previously Agreed Saving

DEPARTMENT: ENVIRONMENT AND REGENERATION SAVINGS - BUDGET PROCESS

Panel	Ref		Description of Saving	2017/18 £000	2018/19 £000	2019/20 £000	Risk Analysis Deliverability	Risk Analysis Reputational Impact	Type of Saving (see key)
2015/18		Service/Section Description Service Implication Staffing Implications Business Plan implications Impact on other departments Equalities Implications TOM Implications	Waste disposal Increased recycling rate by 3% following education and communications activity funded by WCSS. This will be driven by the incentivisation and education programme due to commence in March 2014. None None None None None None None Non	250			Medium	Medium	SNS1

Hage 3

Deferred Savings proposal

DEPARTMENT: ENVIRONMENT AND REGENERATION SAVINGS - BUDGET PROCESS

Panel	Ref		Description of Saving	2017/18 £000	2018/19 £000	2019/20 £000	Risk Analysis Deliverability	Risk Analysis Reputational Impact	Type of Saving (see key)
2015/18		Service/Section Description	Waste disposal Increased recycling rate by 3% following the introduction of service changes proposed as part of the Phase C Lot 1 contract. It is expected that the introduction of alternate weekly collections of residual waste will drive up recycling activity and increase participation in the food waste service (which will continue as a weekly collection service)			250	Medium	Medium	SNS1
Page 38		Service Implication Staffing Implications Business Plan implications Impact on other departments Equalities Implications TOM Implications	None Improved recycling performance None None The phase C procurement is reflected in the TOM as is the drive to increase and maximise recycling opportunities through the contract.						

Savings Type

SI1	Income - increa	se in current	level of	charges
-----	-----------------	---------------	----------	---------

SI2 Income - increase arising from expansion of existing service/new service

SS1 Staffing: reduction in costs due to efficiency

SS2 Staffing: reduction in costs due to deletion/reduction in service

SNS1 Non - Staffing: reduction in costs due to efficiency

SNS2 Non - Staffing: reduction in costs due to deletion/reduction in service

SP1 Procurement / Third Party arrangements - efficiency

SP2 Procurement / Third Party arrangements - deletion/reduction in service

SG1 Grants: Existing service funded by new grant

SG2 Grants: Improved Efficiency of existing service currently funded by unringfenced grant

SPROP Reduction in Property related costs

Previously Agreed Savings

Budget Process	Ref		Description of Saving vice/Section Building & Development Control		2017/18 £000	2018/19 £000	Risk Analysis Deliverability	Risk Analysis Reputational Impact	Type of Saving (see key)
2015/18	D&BC	Service/Section	Building & Development Control						
		Description							
			neighbouring boroughs - delaying the imlemntation of the		569		Medium	Medium	SS2
			2016/17 savings to 2017/18.						
		Service Implication	To be determined through shared service discussions						
		Staffing Implications	To be determined through shared service discussions						
		Business Plan	To be determined through shared service discussions						
		implications							
l D		Impact on other	None.						
) De	Impact on other departments Equalities None.								
Э		Equalities	ualities None.						
39		Implications							
9		TOM Implications	In line with the TOM.						

Budget Process	Ref		Description of Saving	2016/17 £000	2017/18 £000	2018/19 £000	Risk Analysis Deliverability	Risk Analysis Reputational Impact	Type of Saving (see key)
<u>Alterna</u>	Alternative Savings Proposals								
	D&BC1	Service/Section Description Service Implication Staffing Implications	Fast track of householder planning applications New processes to be implemented and securely embedded None. Sufficient staff will have to be retained to service the		55		Low	Low	SI2
Page 40		Business Plan implications Impact on other departments Equalities Implications TOM Implications	Increased income None None In line with TOM proposals						

Budget Process	Ref		Description of Saving	2016/17 £000	2017/18 £000	2018/19 £000	Risk Analysis Deliverability	Risk Analysis Reputational Impact	Type of Saving (see key)
	D&BC2 Service/Section Description Service Implication Staffing Implications Business Plan implications Impact on other departments Equalities Implications TOM Implications D&BC3 Service/Section Description Service Implications Staffing Implications Business Plan implications Impact on other		Building and Development Control						
			Growth in PPA and Pre-app income		50		Medium	Low	SI2
		Service Implication	Responsiveness to service requests should not change.						
	Description Service In Staffing Implication Impact on department Equalities		As the service/income improves extra staffing will be						
			needed and funded from a proportion of that extra income.						
Business Plan			Increased income						
		Impact on other	Future Merton could also need to adjust staffing						
		departments	accordingly						
		Equalities	none						
ا م		Implications							
g		TOM Implications	In line with TOM proposals						
0	D&BC3	Service/Section	Building and Development Control						
4		Description	Commercialisation of building control		50		High	Low	SI2
		Service Implication	This has so far proven difficult mainly due to recruitment						
			issues						
		Staffing	Will need an invest to save with any additional staff funded						
			by some of the increased income generation						
			Increased income						
		=							
			None . Expanded team could better support other internal						
		departments	users						
		Equalities	None						
		Implications							
		TOM Implications	Integral part of the TOM for BC						

Budget Process	Ref		Description of Saving	2016/17 £000	2017/18 £000	2018/19 £000	Risk Analysis Deliverability	Risk Analysis Reputational Impact	Type of Saving (see key)
Page 4	D&BC4	Service/Section Description Service Implication Staffing Implications Business Plan implications Impact on other departments Equalities Implications TOM Implications Building and Development Control Deletion of 1 FTE (manager or deputy) 25% reduction in investigation capability. New processes required to reduce the need for investigations. reduction of 1 FTE Implications New performance measures will need to be agreed implications Reduced support for joint enforcement investigations none New eforms and investigation criteria will need to be			45		Low	High	SS2
42	D&BC5	Service/Section Description Service Implication Staffing Implications Business Plan implications Impact on other departments Equalities Implications TOM Implications	Building and Development Control Eliminate the Planning Duty service (both face to face and dedicated phone line) Callers will still try to contact officers by other means in any event, so there will have to be a clear understanding and agreed supported message that such calls will not be dealt with. Web site self service improvements will be required Reduce by 1FTE none Less assistance for pre app enquiries (unless charged) reduced assistance for all residents in understanding the planning process Reduced customer care, contrary to the general aims of TOM		35		Low	High	SS2

Budget Process	Ref		Description of Saving	2016/17 £000	2017/18 £000	2018/19 £000	Risk Analysis Deliverability	Risk Analysis Reputational Impact	Type of Saving (see key)
	D&BC6	Service/Section	Building and Development Control						
		Description	Stop sending consultation letters on applications and erect site notices only		10		Low	Medium	SNS2
	D&BC6 Service Descrip Service Staffing Implica Busines implica Impact departn Equaliti Implica Service Staffing Implica Implica Implica Implica Implica Implica Descrip Service Descrip Service Implica	Service Implication	Site notices will be mandatory so failsafe system to be devised						
		Staffing Implications	none						
	Business Plan implications		None						
Impact on ot departments		Impact on other	none						
Pag			Those without web site connections will find it difficult to						
		Implications	search for application details						
g	Implications TOM Implications		None						
	D&BC7		Building and Development Control					_	
3	Staffing Implications Business Plan implications Impact on other departments Equalities Implications TOM Implications D&BC7 Service/Section	Shared service collaboration with Kingston/Sutton			50	Low	Low	SI2	
		Service Implication	Combined analysis of service delivery should result in further additional income streams from PPA's and Pre-apps						
			and more efficient working practices across the service						
	D&BC6 Service/Section Service Impliance Staffing Implications Business Plaimplications Impact on othe departments Equalities Implications TOM Implications TOM Implication Service Impliance Staffing Implications Tom Implications Service Impliance Staffing Implications Business Plaimplications	Staffing	Additional service demand may need more staff.						
		_	Efficiencies should result in less staff.						
		1 -	Increased income, PPA's and pre apps						
		1 -							
		Impact on other	None						
			N						
		1 -	None						
			Significant progress on one of the main TOM etrategies						
		Trow implications	Significant progress on one of the main TOM strategies						

Budget Process	Ref		Description of Saving	2016/17 £000	2017/18 £000	2018/19 £000	Risk Analysis Deliverability	Risk Analysis Reputational Impact	Type of Saving (see key)
	D&BC8	Service/Section	Building and Development Control						
		Description	Review of service through shared service discussions			274	High	Medium	SI1; SI2; SS1;
									SS2;SNS1; SNS2
		Service Implication	To be determined through shared service discussions						
		Staffing Implications	To be determined through shared service discussions						
		Business Plan	To be determined through shared service discussions						
		implications							
ရွိ		Impact on other	None.						
Page		departments	Nana						
		Equalities Implications	None.						
44		TOM Implications	In line with the TOM.						
	•		TOTAL	0	245	324			

Savings Type

SI1	Income -	· increase ir	n c	urre	nt level	of	charg	jes	
010									

SI2 Income - increase arising from expansion of existing service/new service

SS1 Staffing: reduction in costs due to efficiency

Staffing: reduction in costs due to deletion/reduction in service

SNS1 Non - Staffing: reduction in costs due to efficiency

SNS2 Non - Staffing: reduction in costs due to deletion/reduction in service

SP1 Procurement / Third Party arrangements - efficiency

SP2 Procurement / Third Party arrangements - deletion/reduction in service

SG1 Grants: Existing service funded by new grant

SG2 Grants: Improved Efficiency of existing service currently funded by unringfenced grant

SPROP Reduction in Property related costs

DEPARTMENT: Children, Schools and Families

Panel	Ref	Description of growth		2017/18 £000	2018/19 £000	2019/20 £000	2020/21 £000	Type of Growth (see key)
С&УР		Description - Service Implications Staffing Implications	Demographic pressures and new burdens growth Due to the increasing demographic growth as well as increased and new burdens on children social care and services to vulnerable children, there are a range of service and staffing pressures on CSF. It is intended through the growth process to right-size a number of these burdens whilst we continue to exercise strong demand management, ensuring a careful balance between quality and volume. In order to maintain safe caseloads and adhere to regulatory requirements, we will need to increase social work casework and related posts. Eight additional social work posts have been funded from Corporate Contingency since 2014/15 and is not included in this growth bid. The estimated annual cost of recruiting to these posts permanently is c£400k.	1,000	500	500	500	GP1
		Business Plan implications	The demand issues are covered in CSFs four TOM documents as well as in divisional and service plans.					
		Impact on other departments	We will continue to work with Corporate Services and other departments on any cross-cutting issues.					
		Equalities Implications	N/a					
P		TOM Implications	The demand issues are covered in CSFs four TOM documents as well as in divisional and service plans.					
age		Total		1,000	500	500	500	

Type Growth Key
GI1 Income: Decrease due to fall in demand for service
GI2 Income: Decrease due to reduction/deletion of service

GS1 Staffing: increase in level of service

GS2 Staffing: New service

GNS1 Non - Staffing: increase in level of service

GNS2 Non - Staffing: New service

GP1 Addition to Procurement / Third Party arrangements

GPROP Increase in Property Related costs

Panel

C&YP Children & Young People

CC Corporate Capacity

HC&OP Healthier Communities & Older People

SC Sustainable Communities

Panel	Ref		2017/18 £000	2018/19 £000	2019/20 £000	2020/21 £000	Type of Growth (see key)	
	ERG1		Future Merton Morden & Wimbledon regeneration	757	157	(150)		GS1
			To deliver projects that will be transformational to the borough and the council: FutureWimbledon Morden town centre; maximise benefits for the council from transforming the way we work, operate and deliver services, including the reprocurement of the Highways contract.					
			Will mitigate some previously agreed employee savings to allow delivery of services and consultancy income.					
		Business Plan implications						
		Impact on other departments	Positive					
		Equalities Implications	None					
		TOM Implications	Enable delivery of FutureMerton TOM					
	ERG2	Service/Section	Waste Services					
		Description	Waste Disposal Costs	825	65	35		GP1
Page		Service Implication	To ensure the disposal cost of all waste streams is contained within the revenue allocation.					
) O		Staffing Implications	None					
46		Business Plan implications	To be assessed following service changes and mobilisation of new waste collection contracts.					
		Impact on other departments	None					
		Equalities Implications	None - no impact on staff or residents.					
			Consistent with TOM implications in managing our waste disposal cost,					
			minimising waste and increasing recycling will remain the priority.					
		Total	•	1,582	222	(115)	0	

Type of Growth Key

GI1 Income: Decrease due to fall in demand for service GI2 Income: Decrease due to reduction/deletion of service

GS1 Staffing: increase in level of service

GS2 Staffing: New service

Non - Staffing: increase in level of service Non - Staffing: New service GNS1

GNS2

Addition to Procurement / Third Party arrangements GP1

GPROP Increase in Property Related costs

<u>Panel</u>

C&YP Children & Young People

CC Corporate Capacity
HC&OP Healthier Communities & Older People

SC Sustainable Communities **DEPARTMENT: C&H Service Department**

Panel	Ref	Description of growth		2017/18 £000	2018/19 £000	2019/20 £000	2020/21 £000	Type of Growth (see key)
HC&OP		Description - Service Implications Staffing Implications Business Plan implications Impact on other departments Equalities Implications	Adult Social Care supports vulnerable people, of whom a significant proportion	8,045	252	(2,891)	0	GP1
		TOM Implications	have protected characteristics. The growth in the placements budget will secure the service's ability to support people who might be disadvantaged. The growth is consistent with the Target Operating Model, and will enable the service to meet its ambitions and take forward projects to innovate, contain long term demand and improve care.					
HC&OP		Description - Service Implications Staffing Implications Business Plan implications Impact on other departments	Reduction in income target for Adult Social Care placements Most adult social care is means tested. In the last two years the amount of client income received has fallen. Income was £1m less than expected in 2015/16 and is currently projected to be £1.3m short in 2017/18. Putting the budget right supports the placements budget, of which it is part, and thus supports the on-going delivery of services to people who are eligible for local authority funded care. N/A The growth will enable the service to meet its business plan.	1,300	0	0	0	GI2
		Equalities Implications	Adult Social Care supports vulnerable people, of whom a significant proportion have protected characteristics. The growth in the placements budget will secure the service's ability to support people who might be disadvantaged.					
		TOM Implications	The growth is consistent with the Target Operating Model, and will enable the service to meet its ambitions and take forward projects to innovate, contain long term demand and improve care.					
		Total		9,345	252	(2,891)	0	

This page is intentionally left blank

Equality Analysis



Please refer to the guidance for carrying out Equality Impact Assessments is available on the intranet [LINK TO BE ADDED] Text in blue is intended to provide guidance – you can delete this from your final version.

What are the proposals being assessed?	Review of management costs within CSF to deliver savings over 2016/18 – CSF 2015-07
Which Department/ Division has the responsibility for this?	CSF Cross cutting

Stage 1: Overview	
Name and job title of lead officer	Director of CSF
1. What are the aims, objectives and desired outcomes of your proposal? (Also explain proposals g.g. reduction/removal of service, deletion of posts, changing criteria etc)	In the light of the level of savings needed across CSF and the impact on the size and scope of the department to review service structures and to design new structures to enable the department to reduce management costs and remain fit for purpose. At this stage we expect this will require a reduction of 13 posts from a total of 268FTE. There will be a focus on core functions in education and social care and we will redesign our workforce across a smaller overall department.
How does this contribute to the council's corporate priorities?	CSF delivers the council's statutory education, children's social care, early years and youth justice and broader statutory functions relating to children schools and families. The department is down-sizing but must remain fit for purpose with appropriate spans of management to operate a safe and effective set of services within the reduced resources available. A smaller workforce will reduce our ability to work on cross cutting issues and new developments.
3. Who will be affected by this proposal? For example who are the external/internal customers, communities, partners, stakeholders, the workforce etc.	The leadership and management team of the department with be most affected and there will need to be consultation with staff and partners as we deliver integrated children's services through our Children's trust and MSCB partnerships
4. Is the responsibility shared with another department, authority or organisation? If so, who are the partners and who has overall responsibility?	This proposal cuts across CSF but will need to be considered by CMT and partners as it may impact on the department's ability to contribute to shared work and objectives internally and externally. We will use the Council's agreed HR policies and procedures for restructuring. An EA will be developed for the service change staffing proposals as and when we are able to be clearer about the exact number of staff reductions required, the affected divisions and services. We will require new systems to be embedded, primarily (MOSAIC) and to have embedded flexible working across the department. Work is already underway in terms of developing the CSF workforce to be more highly skilled and flexible, therefore, meeting the

Stage 2: Collecting evidence/ data

5. What evidence have you considered as part of this assessment?

Provide details of the information you have reviewed to determine the impact your proposal would have on the protected characteristics (equality groups).

CSF's workforce is diverse and the profile shows that BME staff and women are well represented at most layers in the organisation. We are below our target for employees with disabilities but have some evidence of colleagues with disabilities not identifying themselves formally out of choice. The development of proposals to reshape the department's management structures will be undertaken through the council's agreed processes and there will be particular consideration of the impact of any changes on protected groups. Detailed impact assessments will be undertaken as the project is initiated and throughout the process. HR will provide both advice and challenge to ensure impact is not disproportionately felt on protected groups. The council has statutory duties as an employer which it will also need to fulfil and will need to reconcile any competing requirements across these different legislative areas. During the review of our processes we will ensure they are LEAN.

Stage 3: Assessing impact and analysis

6. From the evidence you have considered, what areas of concern have you identified regarding the potential negative and positive impact on one or more protected characteristics (equality groups)?

Protected characteristic	Tick whi	ich applies	Tick which	n applies	Reason		
(equality group)	Positive impact		Potential		Briefly explain what positive or negative impact has been identified		
, , , ,			negative impact				
	Yes	No	Yes	No			
Age					At this stage of process it is not possible to evidence impact for the different characteristics, however, detailed assessments will be undertaken throughout the development and implementation stages to ensure impact does not fall disproportionately on particular protected groups (staff reductions are being realised via: deleting a vacant post in School Org and two members of the joint leadership team requesting VR).		

		APPENDIX 4
Disability	See above	ALL LINDIA 4
Gender Reassignment	See above	
Marriage and Civil	See above	
Partnership		
Pregnancy and Maternity	See above	
Race	See above	
Religion/ belief	See above	
Sex (Gender)	See above	
Sexual orientation	See above	
Socio-economic status	See above	

7. If you have identified a negative impact, how do you plan to mitigate	gate it?	to miti	plan ¹	vou	v do	, how	impact	negative	ed a	identified	vou have	lf	7.
--	----------	---------	-------------------	-----	------	-------	--------	----------	------	------------	----------	----	----

Stage 4: Conclusion of the Equality Analysis

8. Which of the following statements best describe the outcome of the EA (Tick one box only)
Please refer to the guidance for carrying out Equality Impact Assessments is available on the intranet for further information about these outcomes and what they mean for your proposal

Outcome 1 – The EA has not identified any potential for discrimination or negative impact and all opportunities to promote equality are being addressed. No changes are required.

x Outcome 2 – The EA has identified adjustments to remove negative impact or to better promote equality. Actions you propose to take to do this should be included in the Action Plan.

Outcome 3 – The EA has identified some potential for negative impact or some missed opportunities to promote equality and it may not be possible to mitigate this fully. If you propose to continue with proposals you must include the justification for this in Section 10 below, and include actions you propose to take to remove negative impact or to better promote equality in the Action Plan. You must ensure that your proposed action is in line with the PSED to have 'due regard' and you are advised to seek Legal Advice.

52

Outcome 4 – The EA shows actual or potential unlawful discrimination. Stop and rethink your proposals.

Stage 5: Improvement Action Pan

9. Equality Analysis Improvement Action Plan template – Making adjustments for negative impact

This action plan should be completed after the analysis and should outline action(s) to be taken to mitigate the potential negative impact identified (expanding on information provided in Section 7 above).

Negative impact/ gap in information identified in the Equality Analysis	Action required to mitigate	How will you know this is achieved? e.g. performance measure/ target)	By when	Existing or additional resources ?	Lead Officer	Action added to divisional/ team plan?
To review proposals and implementation at key points to ensure EA is not disproportionate.	Undertake EA's at key stages of the process: design; implementation	EA's undertaken	To be determin ed as part of program me	Existing	CSF Busines s partner	
P age 53						

Note that the full impact of the decision may only be known after the proposals have been implemented; therefore it is important the effective monitoring is in place to assess the impact.

Stage 6: Reporting outcomes

10. Summary of the equality analysis

This section can also be used in your decision making reports (CMT/Cabinet/etc) but you must also attach the assessment to the report, or provide a hyperlink

Programme management to include an overview and actions to mitigate any potential negative equalities implications, to be developed with HR Business Partner and DMT (CSF).

Stage 7: Sign off by Director/ Head of Service						
Assessment completed by	Carol Cammiss	Signature:	Date:			
Improvement action plan signed off by Director/ Head of Service	Yvette Stanley	Signature:	Date:			

Equality Analysis



Safer Merton Savings 2017-18 - Alternative for E&R 43

What are the proposals being assessed?	Re-profiling of Safer Merton savings for 2017-18
Which Department/ Division has the responsibility for this?	Environment and regeneration

Stage 1: Overview	
Name and job title of lead officer	Chris Lee, Director of E&R
1. What are the aims, objectives and desired outcomes of your proposal? (Also explain proposals e.g. reduction/removal of service, deletion of posts, changing criteria etc)	The revised proposal will see Safer Merton achieve savings of £70,000 through refining non-essential spend rather than through staff reductions as previously proposed. The Safer Merton Manager has undertaken review of every single budget line within the services full budget profile and has identified a range of efficiencies to be made. The service will operate only with essential spend requirements and we will remove large, non-statutory service costs alongside trimming back on budgets which have previously been underspent against. By making savings from each cost line we will achieve budget reduction without the need to further reduce staffing levels. This would mean that we can maintain our current offers in key business areas such as ASB, Domestic Violence and Abuse, Neighbourhood Watch, Integrated Offender Management and the partnerships analytical support
2. How does this contribute to the buncil's corporate priorities?	This is a financially driven target to ensure that Safer Merton contributes to E&Rs, and in turn, the councils, saving targets
3. Who will be affected by this proposal? For example who are the external/internal customers, communities, partners, stakeholders, the workforce etc.	There will be minimal effect on our customers as the savings targets do not affect staffing. There may be some impact on campaigns, due to cuts in communications budgets, but actual service delivery is maintained.
4. Is the responsibility shared with another department, authority or organisation? If so, who are the partners and who has overall responsibility?	The delivery of Community Safety functions are the statutory responsibility of all. Under the Crime and Disorder Act 1998, every service and partner needs to consider the impact of crime and ASB under all that they do This work is overseen and driven by the Safer Merton team whom co-ordinate the work

Stage 2: Collecting evidence/ data

5. What evidence have you considered as part of this assessment?

Provide details of the information you have reviewed to determine the impact your proposal would have on the protected characteristics (equality groups).

Through the annual strategic assessment and through changes in the London Mayor we have identified that our previous savings proposals would have negatively impacted upon our residents, businesses and visitors within the borough. Merton is a safe borough and has been consistently. Further staff cuts could put this status at risk.

The re-profiling should allow the Safer Merton Partnership to maintain recent success and build on this moving in to the new financial year and subsequent electoral periods.

Stage 3: Assessing impact and analysis

6. From the evidence you have considered, what areas of concern have you identified regarding the potential negative and positive impact on one or more protected characteristics (equality groups)?

Protected characteristic	Tick which Tick which applies applies			Reason Briefly explain what positive or negative impact has been identified	
Ö	Positiv	e impact	Potential negative impact		
	Yes	No	Yes	No	
Age	Х				If the proposals are agreed there are likely to be significant positive impacts on the community at large as we maintain our status as a safe borough
Disability	Х				As above
Gender Reassignment	Х				As above
Marriage and Civil Partnership	Х				As above
Pregnancy and Maternity	Х				As above
Race	Х				As above
Religion/ belief	Х				As above
Sex (Gender)	Х				As above
Sexual orientation	Х				As above
Socio-economic status	Х				As above

Equality Analysis Improvement Action Plan template – Making adjustments for negative impact

This action plan should be completed after the analysis and should outline action(s) to be taken to mitigate the potential negative impact identified (expanding on information provided in Section 7 above).

Negative impact/ gap in information identified in the Equality Analysis	Action required to mitigate	How will you know this is achieved? e.g. performance measure/ target)	By when	Existing or additional resources?	Lead Officer	Action added to divisional/ team plan?

Note that the full impact of the decision may only be known after the proposals have been implemented; therefore it is important the effective monitoring is in place to assess the impact.

Stage 4: Conclusion of the Equality Analysis							
	best describe the outcome of the EA (Tick one ng out Equality Impact Assessments is available of		out these outcomes and				
OUTCOME 1	OUTCOME 2	OUTCOME 3	OUTCOME 4				
Stage 5: Sign c X irector/ Head of S	Service						
Assessment completed by	Neil Thursday, Safer Merton Manager	Signature:	Date: 19/09/79				
Improvement action plan signed off by Director/ Head of Service	John Hill, Head of Public Protection	Signature:	Date:				

Equality Analysis



Please refer to the guidance for carrying out an Equality Analysis.

Text in blue is intended to provide guidance – you can delete this from your final version.

What are the proposals being assessed?	Introduction of self-service libraries at off peak times in branch libraries. Consolidation of managers at branch libraries and staff reductions at all library sites.
Which Department/ Division has the responsibility for this?	Community and Housing / Libraries

Stage 1: Overview	
Name and job title of lead officer	Annette Acquah – Libraries Transformation Manager
1. What are the aims, objectives and desired outcomes of your croposal? (Also explain proposals e.g. reduction/removal of service, deletion of posts, changing criteria	As part of the Medium Term Financial Strategy, libraries along with all services are required to deliver savings. This proposal will deliver a significant part of the libraries savings target whilst ensuring that all libraries remain open and current opening hours are maintained. There will however be some impact on the quality of service delivered.
etc)	This proposal includes the introduction self-service libraries at branch sites during quiet periods, shared management roles across branch sites, staff reductions across all libraries. In order to achieve this staff roles will need to be redefined with an increased reliance on volunteers and security guards for the continued delivery of services. The alternative delivery model for libraries will deliver a total saving of £190,000.
2. How does this contribute to the council's corporate priorities?	In the set of guiding priorities and principles adopted in July 2011, the council set out its commitment to provide a certain level of essential services for residents with the continued provision of everything that is statutory being the top priority of "must" services. The Council also highlights its commitment to doing all that it can to help residents who aspire. In particular it sets out keeping the borough as a good place for the young to grow as one of its priorities.
	Merton Library Service falls under the Public Libraries and Museums Act 1964 which places a statutory duty on all local authorities to provide a "free and efficient" library service to residents. Whilst library services must be provided with free access to membership, books and information, authorities can decide on how these services are to be delivered.
	This proposal enables the continued provision of a statutory library service. It sees libraries acting as an

	APPENDIX 4
	enabler through the development of partnerships to deliver added value services such as initiatives to help young people to develop their literacy skills and employability sessions to support the unemployed and those looking to improve their career prospects.
	The savings proposed will deliver a significant portion of the libraries savings target set as part of the Council's MTFS.
3. Who will be affected by this proposal? For example who are the external/internal customers, communities, partners, stakeholders, the workforce etc.	The library service is open to anyone living, working, learning or visiting the borough and is intended to benefit all. Some library users reside in neighbouring boroughs that are in close proximity to a Merton library. There are over 65,000 customers that regularly use libraries with over 124,000 registered library members. In 2015/16 there were approximately 1,150,000 visits to a Merton library and 232,472 customers accessed library services online.
	The service currently has a staffing workforce of 43.56 FTE with approximately 340 active volunteers supporting service delivery. Security guards are timetabled in to provide support and enable the continued delivery of services. All library staff, volunteers and security guards will be affected by the proposals.
4. Is the responsibility shared with another department, authority or ganisation? If so, who are the artners and who has overall esponsibility?	There are a number of partnerships in place to support and enable the delivery of library services. Key partners include: - The London Libraries Consortium for the sharing of Library Management Systems and Stock procurement contracts across 18 local authorities - Merton Voluntary Services Council-for the delivery of the Home Visits Library Service and support with volunteering arrangements - Organisations such as the Alzheimer's Society, Next Steps Career Service, University of the Third Age and Explore Learning for the delivery of health, employability support, lifelong learning, children's activities and other added value services in libraries.
	- External contractors assigned to carry out cleaning, building maintenance, and other works in libraries.

Stage 2: Collecting evidence/ data

5. What evidence have you considered as part of this assessment?

Provide details of the information you have reviewed to determine the impact your proposal would have on the protected characteristics (equality groups).

Evidence reviewed:

- Outcome of previous consultation exercises including the Working Age and Older People Library Non-User Survey, Annual Residents Survey, Public Library User Surveys, Opening Hours Survey, Library Staff Surveys and staff consultation on the alternative delivery

APPENDIX 4

model.

- Analysis of library customer profiles including breakdown by age, gender, ethnicity and disability.
- Service monitoring reports looking at volunteer and partner statistics as well as library usage data including visitor figures, self service usage, issue figures, active usage data etc.
- National and local statistics including Merton Observatory, census data and CIPFA benchmarking data
- Insight gathered from library managers, frontline staff, volunteers, partners, security guards, customers and other feedback.
- Quarterly complaints and comments reports.

Summary of key findings:

- High usage of libraries with 62% of Merton residents registered as library members and 32% of residents regularly using library services.
- Wimbledon, Morden and Mitcham Libraries accounted for 69% of all visits to a Merton library.
- There is a higher than average active use of libraries among people from a Black ethnic or mixed race background with 38% and 36% respectively of these populations actively using libraries.
- Usage is lowest among the white population with only 23% of this group actively using libraries. 45% of library users are from a white background.
- 32% of the Asian population actively use libraries, this is consistent with active usage across the entire Merton population.

♥2% of active users have registered a disability. 22% of active library users with a disability have a learning difficulty and 15% have a mental ealth condition. 0.3% of users have a mobility related disability.

Φ42% of library users are male, 56% are female. The gender of 2% of active users is unknown.

298% of users rate opening hours as very good (54%), good (37%) or adequate (9%).

- Satisfaction is well above the London average with 82% of residents rating library services as good to excellent
- 96% of customer transactions are completed through self-service machines.
- 74% of all library transactions take place between 10am and 12pm and 1pm and 5pm on weekdays.
- Libraries were generally quiet over the lunch hour with transaction levels falling to three or less per hour on occasion in four of the seven libraries.
- -Only 5% of transactions took place between 5 and 7pm across all libraries.
- Usage is highest among children aged 5-9. 84% of the Merton population aged 10-14 years and 37% of those aged 0-4 years actively use libraries.
- Usage of libraries progressively declines from the age of 15 years onwards with an average of 9% of those aged 75 years + using libraries.

Stage 3: Assessing impact and analysis

6. From the evidence you have considered, what areas of concern have you identified regarding the potential negative and positive impact on one or more protected characteristics (equality groups)?

APPENDIX 4

Protected characteristic	Tick wh	ich applies	Tick whic	h applies	Reason			
(equality group)	Positive impact		Pote negative		Briefly explain what positive or negative impact has been identified			
Ye		No	Yes	No	1			
Age	Termly librar encourage the		During self-service periods there will be a reduced staffing presence with lone working in place to safeguard the interests of young people and vulnerable adults. Termly library visits are arranged for all Merton school classes to encourage the habit of reading for pleasure from a very young age. A reduction in staffing capacity could restrict the ability to continue to deliver					
					these.			
Disability			х		During self -service periods there will be limited support for people with disabilities to access services.			
					The majority of library customers with a disability have a mental health condition or a learning disability. Staff have been trained to support customers with a mental health problem and customer support will be reduced during self-service periods.			
Gender Reassignment		Х		Х	Limited data is held to ascertain whether there is any potential impact.			
Marriage and Civil Partnership		Х		х	Limited data is held to ascertain whether there is any potential impact.			
Pregnancy and Maternity		Х		Х				
Race	Х		х		There are a wide range of social activities delivered in libraries to promote diversity and community cohesion. With a reduction in staffing levels it is expected that fewer activities and events will be offered.			
					There will be an increased reliance on security guards and volunteers for service delivery. Having a volunteer force that reflect the diversity of the community served will help develop our understanding of the local residents served.			
Religion/ belief		Х		Х				
Sex (Gender)		Х		Х				
Sexual orientation		Х		Х				
Socio-economic status		х	х		Many services are currently offered to support those looking to enter into employment and/or progress their careers. A reduced staffing resource could impact on the capacity to continue to coordinate and deliver these.			

7. If you have identified a negative impact, how do you plan to mitigate it?

- We will seek to maintain opening hours through the introduction of self service periods during quiet periods. A security guard and volunteer presence will be maintained at all times to provide support for all customers and in particular to safeguard the vulnerable and support people with disabilities.
- Ensure that all security guards have enhanced training in safeguarding and disability awareness.
- All staff and security guards will receive training in supporting people with a learning disability.
- All security guards will receive training in supporting customers with mental health problems
- Reduce school visit schedule whilst ensuring that all school children have a quality interaction with their library service over the course of an academic year. We will work with primary schools to develop new initiatives as well as browse and borrow sessions which will involve children accessing services with minimal staff input. Offering services that are less resource intensive will ensure that we continue to promote and encourage the active use of libraries with reduced capacity.
- We will proactively engage with community groups to develop services and activities that are well tailored to their needs.
- To seek to develop a volunteer force that further reflects the diversity of the community served.
- Further develop partner working relations with other organisations to offer a wide range of employability support services in libraries.

8. Which of the following statements best describe the outcome of the EA (Tick one box only) Please refer to the guidance for carrying out Equality Impact Assessments is available on the intranet for further information about these outcomes and what they mean for your proposal Outcome 1 – The EA has not identified any potential for discrimination or negative impact and all opportunities to promote equality are being addressed. No changes are required. X Outcome 2 – The EA has identified adjustments to remove negative impact or to better promote equality. Actions you propose to take to do this should be included in the Action Plan. Outcome 3 – The EA has identified some potential for negative impact or some missed opportunities to promote equality and it may not be possible to mitigate this fully. If you propose to continue with proposals you must include the justification for this in Section 10 below, and

include actions you propose to take to remove negative impact or to better promote equality in the Action Plan. You must ensure that your

Outcome 4 – The EA shows actual or potential unlawful discrimination. Stop and rethink your proposals.

proposed action is in line with the PSED to have 'due regard' and you are advised to seek Legal Advice.

Stage 5: Improvement Action Pan

U

APPENDIX 4

9. Equality Analysis Improvement Action Plan template – Making adjustments for negative impact

This action plan should be completed after the analysis and should outline action(s) to be taken to mitigate the potential negative impact identified (expanding on information provided in Section 7 above).

Negative impact/ gap in information identified in the Equality Analysis	Action required to mitigate	How will you know this is achieved? e.g. performance measure/ target)	By when	Existing or additional resources?	Lead Officer	Action added to divisional/ team plan?
Safeguarding young people and vulnerable adults	To ensure that a security guard presence is maintained in libraries at all times	Security guards in libraries during all opening hours.	End of March 17	Existing	DC	Yes
	To seek to recruit a team of volunteers to provide support in libraries during self-service periods.	Volunteer cover during self-service periods				
Page	To ensure that all security guards receive safe guarding training	100% of security guards receive safeguarding training				
Reduced capacity school activities	Work with schools to develop a consolidated library offer	40% reduction in the staff time spent coordinating school activities	June 2017	Existing	AA	Yes
	Develop and coordinate browse and borrow sessions for children	Maintenance of number of children actively using libraries				
Reduced support for people with mental health conditions	All security guards trained in supporting customers with mental health problems	All security guards trained to identify and support customers with mental health problems	End of March 2017	Existing	DC	Yes
Limited support for people with learning difficulties	All staff and security guards receive training in supporting customers with a learning difficulty	100% of security guards complete training. Mystery shopper exercises	End of March 2017	Existing	DC	Yes

					NDIX 4
		and customer feedback		ALLE	NDIX 4
Restricted access to services for those with mobility issues	Awareness training for all security guards and select volunteers	Number of volunteers and security guards trained	End of March 2017	DC	Yes
Risk of reduced access to services for ethnic minority groups	Engagement workshops held with ethnic minority groups	2 workshops held to gather insight. Priority areas consolidated into service model	End of March 2018	AA/JI	Yes
Limited support for those seeking employment or to develop their career prospects	Identify and establish working relations with partners to provide employability support sessions in libraries.	Weekly employability support sessions available in libraries in the deprived wards of the borough and where there is a demand.	End of March 2017	AA	Yes

Note that the full impact of the decision may only be known after the proposals have been implemented; therefore it is important the effective monitoring is in place to assess the impact.

tage 6: Reporting outcomes

10. Summary of the equality analysis

This section can also be used in your decision making reports (CMT/Cabinet/etc) but you must also attach the assessment to the report, or provide a hyperlink

This Equality Analysis has resulted in an Outcome 2 Assessment

The Equality Analysis in this assessment identifies any potential negative impact of these proposals. The Equality Analysis action plan will be managed by the Library, Heritage & Adult Education Service and reports will be provided to members and officers as and when required.

This proposal will ensure that all libraries remain open and are accessible to all of the community but acknowledges that reduced capacity will mean that levels of support for customers and the breadth of community engagement will be reduced but focused on key groups.

Stage 7: Sign off by Director/ Head of Service							
Assessment completed by	Annette Acquah Service Transformation Manager	Signature:	Date: 21 September 2016				
Improvement action plan signed off by Director/ Head of Service	Anthony Hopkins Head of Libraries, Heritage and Adult Education Services	Signature:	Date: 22 September 2016				

This page is intentionally left blank

Equality Analysis



Please refer to the guidance for carrying out Equality Impact Assessments is available on the intranet Text in blue is intended to provide guidance – you can delete this from your final version.

What are the proposals being assessed?	Saving in 2019/20 from insurance
Which Department/ Division has the responsibility for this?	Corporate Services/ Resources

Stage 1: Overview	
Name and job title of lead officer	Paul Dale: Assistant Director of Resources
What are the aims, objectives and desired outcomes of your proposal? (Also explain proposals e.g. reduction/removal of service, deletion of posts, changing criteria (etc)	CS2016-01 Reduction of £100k in the contribution to the Self Insurance fund.
How does this contribute to the puncil's corporate priorities?	It is a back office saving that protects front line services.
3. Who will be affected by this proposal? For example who are the external/internal customers, communities, partners, stakeholders, the workforce etc.	This is a technical adjustment that will not impact on customers.
4. Is the responsibility shared with another department, authority or organisation? If so, who are the partners and who has overall responsibility?	None.

Stage 2: Collecting evidence/ data

5. What evidence have you considered as part of this assessment?

Provide details of the information you have reviewed to determine the impact your proposal would have on the protected characteristics (equality groups).

The actuarial review of the required size of the reserve/provision.

Stage 3: Assessing impact and analysis

6. From the evidence you have considered, what areas of concern have you identified regarding the potential negative and positive impact on one or more protected characteristics (equality groups)?

Protected characteristic	Tick whi	ch applies	Tick which applies Potential		Reason
(equality group)		e impact			Briefly explain what positive or negative impact has been identified
			negative impact		
<u>ර</u>	Yes	No	Yes	No	
Age		X		Х	
Disability		Х		Х	
Gender Reassignment		Х		Х	
Marriage and Civil		Х		Х	
Partnership					
Pregnancy and Maternity		X		Х	
Race		Х		Х	
Religion/ belief		X		Х	
Sex (Gender)		Х		Х	
Sexual orientation	_	Х		Х	
Socio-economic status		Х		Х	

APPENDIX 7

7. Equality Analysis Improvement Action Plan template – Making adjustments for negative impact

This action plan should be completed after the analysis and should outline action(s) to be taken to mitigate the potential negative impact identified (expanding on information provided in Section 7 above).

Negative impact/ gap in information identified in the Equality Analysis	Action required to mitigate	How will you know this is achieved? e.g. performance measure/ target)	By when	Existing or additional resources?	Lead Officer	Action added to divisional/ team plan?
N/A						

Note that the full impact of the decision may only be known after the proposals have been implemented; therefore it is important the effective monitoring is in place to assess the impact.

Sta	Stage 4: Conclusion of the Equality Analysis						
о а gie 69		ements best describe the outcon carrying out Equality Impact Assessm or your proposal					
	OUTCOME 1	OUTCOME 2	OUTCOME 3	OUTCOME 4			
	Y						

Stage 5: Sign off by Director/ Head of Service				
Assessment completed by	Paul Dale	Signature: Paul Dale	Date:29/11/2016	
Improvement action plan signed off by Director/ Head of Service	Paul Dale/ Assistant Director of Resources	Signature: Paul Dale	Date:29/11/2016	

Equality Analysis



Please refer to the guidance for carrying out Equality Impact Assessments is available on the intranet Text in blue is intended to provide guidance – you can delete this from your final version.

What are the proposals being assessed?	Restructure of Housing Benefits section due to roll out of Universal Credit
Which Department/ Division has the responsibility for this?	Corporate Services/Customer Services Division

Stage 1: Overview	
Name and job title of lead officer	David Keppler, Head of Revenues and Benefits
1. What are the aims, objectives and desired outcomes of your roposal? (Also explain proposals e.g. reduction/removal of service, reletion of posts, changing criteria etc) 2. How does this contribute to the	CS2016-02. Reduction of 2 FTE Benefit Officer posts - Universal Credit roll out started for all claimants in SM4 in March 2016 and full roll out for new claims for the whole borough will be completed during 2017/18. Already there has been a reduction in caseload of Housing Benefit claims and as the roll out continues the caseload will further reduce
2. How does this contribute to the council's corporate priorities?	Assists with balancing the budget
3. Who will be affected by this proposal? For example who are the external/internal customers, communities, partners, stakeholders, the workforce etc.	Two members of staff maybe vulnerable to redundancy, if natural wastage cannot be used
4. Is the responsibility shared with another department, authority or organisation? If so, who are the partners and who has overall responsibility?	None

5. What evidence have you considered as part of this assessment?

Provide details of the information you have reviewed to determine the impact your proposal would have on the protected characteristics (equality groups).

Analysis of live housing benefit caseload since January 2016 on a quarter by quarter basis

Analysis of the reduction of housing benefit caseload for neighbouring council who have fully implemented Universal Credit in their area.

The analysis has shown a 4.2% reduction in the housing benefit caseload (541 claims) since January 2016.

Analysis of number of new claims processed since April 16 compared to similar period in 2015.

Stage 3: Assessing impact and analysis

Protected characteristic	Tick whi	ich applies	Tick which	n applies	Reason
Lequality group)	Positiv	e impact	Potential negative impact		Briefly explain what positive or negative impact has been identified
	Yes	No	Yes	No	
Age			YES		Existing policies and procedures will be applied to ensure fairness.
Disability			YES		Following selection process a disabled member of staff may be vulnerable to redundancy. Existing policies and procedures will be applied to ensure fairness.
Gender Reassignment					None
Marriage and Civil Partnership					None
Pregnancy and Maternity					None
Race			YES		Following selection process a member of staff from B&ME may be vulnerable to redundancy. Existing policies and procedures will be applied to ensure fairness.
Religion/ belief			YES		Following selection process a member of staff from a particular religious background may be vulnerable to redundancy. Existing policies and procedures will be applied to ensure fairness.
Sex (Gender)			YES		Disproportionate number of females employed within the Division.

			Following selection process a member of staff from a particular gender may be vulnerable to redundancy. Existing policies and procedures will be
			applied to ensure fairness.
Sexual orientation		YES	Existing policies and procedures will be applied to ensure fairness.
Socio-economic status			None

Any deletion of posts, where not achieved through existing vacancies or natural wastage, will be achieved through the use of the managing change process and in full consultation with Human Resources and StaffSide.

Equality Analysis Improvement Action Plan template – Making adjustments for negative impact

This action plan should be completed after the analysis and should outline action(s) to be taken to mitigate the potential negative impact identified (expanding on information provided in Section 7 above).

Negative impact/ gap in information identified in the Equality Analysis	Action required to mitigate	How will you know this is achieved? e.g. performance measure/ target)	By when	Existing or additional resources?	Lead Officer	Action added to divisional/ team plan?
Any deletion of posts, where not achieved through existing vacancies or natural wastage, will be achieved through the use of the managing change process and in full consultation with Human Resources and StaffSide.	Use appropriate HR policy	Responses to consultation process	Dec 18	Existing	DK	

P		
Alote that th	full impact of the decision may only be known after the proposals have been implemented; therefore	it is
Important t	e effective monitoring is in place to assess the impact.	
~ı ·	·	

Stage 4: Conclusion of the Equality Analysis

8. Which of the following statements best describe the outcome of the EA (Tick one box only)

Please refer to the guidance for carrying out Equality Impact Assessments is available on the intranet for further information about these outcomes and what they mean for your proposal

OUTCOME 1	OUTCOME 2	OUTCOME 3	OUTCOME 4
	X		

Stage 5: Sign off by Director/ Head of Service

APPENDIX 7 Stage 5: Sign off by Director/ Head of Service						
Assessment completed by	David Keppler, Head of Revenues and Benefits	Signature: David Keppler	Date: 29.11.16			
Improvement action plan signed off by Director/ Head of Service	Add name/ job title	Signature:	Date:			



Please refer to the guidance for carrying out Equality Impact Assessments is available on the intranet Text in blue is intended to provide guidance – you can delete this from your final version.

	Reduction in supplies and services budget (including printing, petrol and maintenance of Mayor's car).
Which Department/ Division has the responsibility for this?	Corporate Services/ Corporate Governance/Democracy Services

Stage 1: Overview	
Name and job title of lead officer	Julia Regan, Head of Democracy Services
1. What are the aims, objectives and desired outcomes of your proposal? (Also explain proposals g.g. reduction/removal of service, deletion of posts, changing criteria etc)	CS2016-03 Proposed reduction in supplies and services budget, partly due to lower petrol and service costs following purchase of hybrid mayoral car and a reduction in printing costs for committee agendas.
How does this contribute to the council's corporate priorities?	Saving is consistent with business plan objectives to reduce number of supplementary agendas and reduce printing costs as well as TOM objectives to move away from print towards online publication.
3. Who will be affected by this proposal? For example who are the external/internal customers, communities, partners, stakeholders, the workforce etc.	Council officers and councillors will be asked to review whether they really need printed agenda papers. Savings in relation to the car will not have an impact on customers – newly purchased hybrid vehicle uses less petrol and has lower maintenance costs than previous leased car.
4. Is the responsibility shared with another department, authority or organisation? If so, who are the partners and who has overall responsibility?	None.

5. What evidence have you considered as part of this assessment?

Provide details of the information you have reviewed to determine the impact your proposal would have on the protected characteristics (equality groups).

These are savings that will be achieved through review of costs and will not have an impact on the protected characteristics. Agendas are available on the website and these comply with accessibility requirements.

Stage 3: Assessing impact and analysis

Protected characteristic	Tick whi	ch applies	Tick which	applies	Reason
(equality group)	Positiv	e impact	Potential negative impact		Briefly explain what positive or negative impact has been identified
	Yes	No	Yes	No	
Age		X		Х	
Disability		X		Х	
Gender Reassignment		Х		Х	
Marriage and Civil		Х		Х	
Partnership					
Pregnancy and Maternity		Х		Х	
Race		Х		Х	
Religion/ belief		Х		Х	
Sex (Gender)		Χ		Х	
Sexual orientation		Х		Х	
Socio-economic status		Χ		X	

7. Equality Analysis Improvement Action Plan template – Making adjustments for negative impact

This action plan should be completed after the analysis and should outline action(s) to be taken to mitigate the potential negative impact identified (expanding on information provided in Section 7 above).

Negative impact/ gap in information identified in the Equality Analysis	Action required to mitigate	How will you know this is achieved? e.g. performance measure/ target)	By when	Existing or additional resources?	Lead Officer	Action added to divisional/ team plan?

Note that the full impact of the decision may only be known after the proposals have been implemented; therefore it is important the effective monitoring is in place to assess the impact.

Stage 4: Conclusion of the Equality Analysis							
Which of the following state Please refer to the guidance for outcomes and what they mean f	ements best describe the outcon carrying out Equality Impact Assessm for your proposal	ne of the EA (Tick one box only nents is available on the intranet for for) urther information about these				
OUTCOME 1	OUTCOME 2	OUTCOME 3	OUTCOME 4				
X							

Stage 5: Sign off by Director/ Head of Service						
Assessment completed by	Julia Regan	Signature:J Regan	Date:28.11.16			
Improvement action plan signed off by Director/ Head of Service	Add name/ job title	Signature:	Date:			



Please refer to the guidance for carrying out Equality Impact Assessments is available on the intranet Text in blue is intended to provide guidance – you can delete this from your final version.

What are the proposals being assessed?	Reduction of front line staff following implementation of on-line transactional processes.
Which Department/ Division has the responsibility for this?	Corporate Services/Customer Services

Stage 1: Overview	
Name and job title of lead officer	Sean Cunniffe, Head of Customer Contact
1. What are the aims, objectives and desired outcomes of your proposal? (Also explain proposals e.g. reduction/removal of service, deletion of posts, changing criteria	CS2016-07 Efficiencies to reduce cost of service associated with expansion of service and introduction of new technology
etc) 2. How does this contribute to the council's corporate priorities?	Assists with a balanced budget
3. Who will be affected by this proposal? For example who are the external/internal customers, communities, partners, stakeholders, the workforce etc.	One member of staff if vacancy has not arisen through natural wastage before implementation. No impact on service delivery.
4. Is the responsibility shared with another department, authority or organisation? If so, who are the partners and who has overall responsibility?	None

5. What evidence have you considered as part of this assessment?

Provide details of the information you have reviewed to determine the impact your proposal would have on the protected characteristics (equality groups).

Service part automated resulting in efficiency gain. No impact on service delivery. Any potential redundancy will be consulted upon and be subject to the agreed procedures in place and advice from HR.

Stage 3: Assessing impact and analysis

-Protected characteristic	Tick whi	ch applies	Tick which applies		Reason
gequality group)	Positiv	e impact	Potential		Briefly explain what positive or negative impact has been identified
<u>Q</u>			negative	impact	
Ø	Yes	No	Yes	No	
Age			Yes		Existing policies and procedures will be applied to ensure fairness.
Disability			Yes		Following selection process a disabled member of staff may be vulnerable
					to redundancy. Existing policies and procedures will be applied to ensure
					fairness.
Gender Reassignment				No	None
Marriage and Civil				No	None
Partnership					
Pregnancy and Maternity			Yes		Following selection process a female member of staff may be vulnerable to redundancy. Existing policies and procedures will be applied to ensure fairness.
Race			Yes		Following selection process a member of staff from B&ME may be vulnerable to redundancy. Existing policies and procedures will be applied to ensure fairness.
Religion/ belief			Yes		Following selection process a member of staff from a particular religious background may be vulnerable to redundancy. Existing policies and procedures will be applied to ensure fairness.
Sex (Gender)			Yes		Disproportionate number of females employed within the Division. Following selection process a member of staff from a particular gender

				ADDENDLY 7
				may be vulnerable to redundancy. Existing policies and procedures will be
				applied to ensure fairness.
Sexual orientation		Yes		Existing policies and procedures will be applied to ensure fairness.
Socio-economic status			No	None

7. Equality Analysis Improvement Action Plan template – Making adjustments for negative impact

This action plan should be completed after the analysis and should outline action(s) to be taken to mitigate the potential negative impact identified (expanding on information provided in Section 7 above).

Negative impact/ gap in information identified in the Equality Analysis	Action required to mitigate	How will you know this is achieved? e.g. performance measure/ target)	By when	Existing or additional resources?	Lead Officer	Action added to divisional/ team plan?
Any redundancy may impact on one of the protected groups but will be done in accordance with agreed policy.	Any deletion of posts, where not achieved through existing vacancies or natural wastage, will be achieved through the use of the managing change process and in full consultation with Human Resources and StaffSide.	Reduction of base budget	March 2019	Existing resource	Sean Cunniffe	No

_	
Æ,	ote that the full impact of the decision may only be known after the proposals have been implemented; therefore it is
	portant the effective monitoring is in place to assess the impact.
∞	.portains and enformer members in practice access and impacts

Stage 4: Conclusion of the Equality Analysis

П

8. Which of the following statements best describe the outcome of the EA (Tick one box only)

Please refer to the guidance for carrying out Equality Impact Assessments is available on the intranet for further information about these outcomes and what they mean for your proposal

OUTCOME 1	OUTCOME 2	OUTCOME 3	OUTCOME 4	
X				

Stage 5: Sign off by Director/ Head of Service

Stage 5: Sign off by Director/ Head of Service									
Assessment completed by	Sean Cunniffe, Head of Customer Contact	Signature: Sean Canniffe	Date: 29.11.2016						
Improvement action plan signed off by Director/ Head of Service	Add name/ job title	Signature:	Date:						



Please refer to the guidance for carrying out Equality Impact Assessments is available on the intranet Text in blue is intended to provide guidance – you can delete this from your final version.

What are the proposals being assessed?	Proposed budget saving CS2016-08 which relates to the generation of income through the commercial letting of vacant office space within the Merton Civic centre to external organisations which has been assessed as not having any potential equalities impact implications.
Which Department/ Division has the responsibility for this?	Corporate Services – Infrastructure & Transactions Division

Stage 1: Overview	
Name and job title of lead officer	Mark Humphries, Assistant Director Infrastructure & Transactions
What are the aims, objectives and desired outcomes of your proposal? (Also explain proposals e.g. reduction/removal of service, etc.)	CS2016-08 relates to the generation of income through the commercial letting of vacant office space within Merton Civic centre to partner and commercial organisations. The co-location of staff from health to work within the same building as Merton colleagues will provide opportunities to improve efficiency through more integrated working that should result in improved outcomes for local residents.
2. How does this contribute to the council's corporate priorities?	The councils current target operating model for the physical locations layer is to reduce demand for office space and minimise operating costs by adopting modern flexible working practices, and to let vacant space to partner organisations in order to improve outcomes through more integrated services and also generate savings and income.
3. Who will be affected by this proposal? For example who are the external/internal customers, communities, partners, stakeholders, the workforce etc.	No direct impact on Merton staff but the proposals to co-locate colleagues from health within the same building should provide opportunities to improve efficiency through integrated working that will result in improved service delivery and better outcomes for local residents.
4. Is the responsibility shared with another department, authority or organisation? If so, who are the partners and who has overall responsibility?	None.

5. What evidence have you considered as part of this assessment?

Provide details of the information you have reviewed to determine the impact your proposal would have on the protected characteristics (equality groups).

None considered as the proposal does not have any adverse impact on any specific groups or individuals.

Stage 3: Assessing impact and analysis

Protected characteristic	Tick whi	ch applies	Tick which applies		Reason				
(equality group)	Positiv	e impact	Pote		Briefly explain what positive or negative impact has been identified				
00			negative impact						
8 4	Yes	No	Yes	No					
Age	Х			Х	Improve efficiency through integrated working will result in improved service delivery and better outcomes for local residents.				
Disability	Х			Х	Improve efficiency through integrated working will result in improved service delivery and better outcomes for local residents.				
Gender Reassignment					None				
Marriage and Civil					None				
Partnership									
Pregnancy and Maternity	Х			Х	Improve efficiency through integrated working will result in improved service delivery and better outcomes for local residents.				
Race					None				
Religion/ belief					None				
Sex (Gender)	Х			Х	Improve efficiency through integrated working will result in improved				
					service delivery and better outcomes for local residents.				
Sexual orientation					None				
Socio-economic status					None				

7. Equality Analysis Improvement Action Plan template – Making adjustments for negative impact

This action plan should be completed after the analysis and should outline action(s) to be taken to mitigate the potential negative impact identified (expanding on information provided in Section 7 above).

Negative impact/ gap in information identified in the Equality Analysis	Action required to mitigate	How will you know this is achieved? e.g. performance measure/ target)	By when	Existing or additional resources?	Lead Officer	Action added to divisional/ team plan?

Note that the full impact of the decision may only be known after the proposals have been implemented; therefore it is important the effective monitoring is in place to assess the impact.

Stage 4: Conclusion	of the I	Equality	Analysis
---------------------	----------	----------	----------

- Which of the following statements best describe the outcome of the EA (Tick one box only)
 - Please refer to the guidance for carrying out Equality Impact Assessments is available on the intranet for further information about these outcomes and what they mean for your proposal

OUTCOME 1	OUTCOME 2	OUTCOME 3	OUTCOME 4
X			

Stage 5: Sign off by Director/ Head of Service			
Assessment completed by	Mark Humphries – Assistant Director Infrastructure & Transactions	Signature: Mark Humphries	Date: 29 th November 2016
Improvement action plan signed off by Director/ Head of Service	Add name/ job title	Signature:	Date:



Please refer to the guidance for carrying out Equality Impact Assessments is available on the intranet [LINK TO BE ADDED] Text in blue is intended to provide guidance – you can delete this from your final version.

What are the proposals being assessed?	Review of management costs within CSF to deliver savings over 2016/18 – CSF 2015-07 & CSF 2016 -03
Which Department/ Division has the responsibility for this?	CSF Cross cutting

Stage 1: Overview	
Name and job title of lead officer	Director of CSF
1. What are the aims, objectives and desired outcomes of your proposal? (Also explain proposals e.g. reduction/removal of service, deletion of posts, changing criteria exc)	In the light of the level of savings needed across CSF and the impact on the size and scope of the department to review service structures and to design new structures to enable the department to reduce management costs and remain fit for purpose. At this stage we expect this will require a reduction of 16-119 posts from a total of 268FTE. There will be a focus on core functions in education and social care and we will redesign our workforce across a smaller overall department.
2. How does this contribute to the council's corporate priorities?	CSF delivers the council's statutory education, children's social care, early years and youth justice and broader statutory functions relating to children schools and families. The department is down-sizing but must remain fit for purpose with appropriate spans of management to operate a safe and effective set of services within the reduced resources available. A smaller workforce will reduce our ability to work on cross cutting issues and new developments.
3. Who will be affected by this proposal? For example who are the external/internal customers, communities, partners, stakeholders, the workforce etc.	The leadership and management team of the department with be most affected and there will need to be consultation with staff and partners as we deliver integrated children's services through our Children's trust and MSCB partnerships
4. Is the responsibility shared with another department, authority or organisation? If so, who are the partners and who has overall responsibility?	This proposal cuts across CSF but will need to be considered by CMT and partners as it may impact on the department's ability to contribute to shared work and objectives internally and externally. We will use the Council's agreed HR policies and procedures for restructuring. An EA will be developed for the service change staffing proposals as and when we are able to be clearer about the exact number of staff reductions required, the affected divisions and services. We will require new systems to be embedded, primarily (MOSAIC) and to have embedded flexible working across the department. Work is already underway in terms of developing the CSF workforce to be more highly skilled and flexible, therefore, meeting the

5. What evidence have you considered as part of this assessment?

Provide details of the information you have reviewed to determine the impact your proposal would have on the protected characteristics (equality groups).

CSF's workforce is diverse and the profile shows that BME staff and women are well represented at most layers in the organisation. We are below our target for employees with disabilities but have some evidence of colleagues with disabilities not identifying themselves formally out of choice. The development of proposals to reshape the department's management structures will be undertaken through the council's agreed processes and there will be particular consideration of the impact of any changes on protected groups. Detailed impact assessments will be undertaken as the project is initiated and throughout the process. HR will provide both advice and challenge to ensure impact is not disproportionately felt on protected groups. The council has statutory duties as an employer which it will also need to fulfil and will need to reconcile any competing requirements across these different legislative areas. During the review of our processes we will ensure they are LEAN.

Stage 3: Assessing impact and analysis

Protected characteristic (equality group)	Tick which applies Positive impact		Tick which applies Potential				Reason Briefly explain what positive or negative impact has been identified
(14) 9. 1		•					
	Yes	No	Yes	No	1		
Age					At this stage of process it is not possible to evidence impact for the different characteristics, however, detailed assessments will be undertaken throughout the development and implementation stages to ensure impact does not fall disproportionately on particular protected groups		
Disability					See above		

	-	.:	
(Š	ב ס	
	Ç	•	2
	C	χ)

		APPENDIX 7
Gender Reassignment	See above	ALL LINDIA I
Marriage and Civil	See above	
Partnership		
Pregnancy and Maternity	See above	
Race	See above	
Religion/ belief	See above	
Sex (Gender)	See above	
Sexual orientation	See above	
Socio-economic status	See above	

7. If you have identified a negative impact, how do you plan to mitigate it?	711 211017(1
N/A	
Stage 4: Conclusion of the Equality Analysis	
8. Which of the following statements best describe the outcome of the EA (Tick one box of Please refer to the guidance for carrying out Equality Impact Assessments is available on the intranet outcomes and what they mean for your proposal	• •
Outcome 1 – The EA has not identified any potential for discrimination or negative impact and all opposing addressed. No changes are required.	portunities to promote equality are
 Outcome 2 – The EA has identified adjustments to remove negative impact or to better promote equ this should be included in the Action Plan. 	ality. Actions you propose to take to do
Outcome 3 – The EA has identified some potential for negative impact or some missed opportunities possible to mitigate this fully. If you propose to continue with proposals you must include the justificat	

include actions you propose to take to remove negative impact or to better promote equality in the Action Plan. You must ensure that your

proposed action is in line with the PSED to have 'due regard' and you are advised to seek Legal Advice.

Page 89

Stage 5: Improvement Action Pan

9. Equality Analysis Improvement Action Plan template – Making adjustments for negative impact

This action plan should be completed after the analysis and should outline action(s) to be taken to mitigate the potential negative impact identified (expanding on information provided in Section 7 above).

Negative impact/ gap in information identified in the Equality Analysis	Action required to mitigate	How will you know this is achieved? e.g. performance measure/ target)	By when	Existing or additional resources ?	Lead Officer	Action added to divisional/ team plan?
To review proposals and implementation at key points to ensure EA is not disproportionate.	Undertake EA's at key stages of the process: design; implementation	EA's undertaken	To be determin ed as part of program me	Existing	CSF Busines s partner	
ge						
90						

Note that the full impact of the decision may only be known after the proposals have been implemented; therefore it is important the effective monitoring is in place to assess the impact.

Stage 6: Reporting outcomes

10. Summary of the equality analysis

This section can also be used in your decision making reports (CMT/Cabinet/etc) but you must also attach the assessment to the report, or provide a hyperlink

Programme management to include an overview and actions to mitigate any potential negative equalities implications, to be developed with HR Business Partner and DMT (CSF).

Stage 7: Sign off by Director/ Head of Service			
Assessment completed by	Carol Cammiss	Signature:	Date:
Improvement action plan signed off by Director/ Head of Service	Yvette Stanley	Signature:	Date:



D&BC1,2,4,5,6 Development Control - Various

What are the proposals being assessed?	Various smaller scale service changes including: Fast Track of householder planning applications (55K), Stop Sending consultation letters on applications and erect site notices only (10k), Eliminate the Planning Duty Service (35k), Growth in PPA and Pre-app income (£50k), Deletion of 1 FTE (enforcement manager or deputy) (£45k)
Which Department/ Division has the responsibility for this?	Building and Development Control, Sustainable Communities

Stage 1: Overview	
ame and job title of lead officer	Neil Milligan Building and development Control Manager
What are the aims, objectives and desired outcomes of your proposal? (Also explain proposals 9.g. reduction/removal of service, deletion of posts, changing criteria etc)	The fast track service will speed up decision making on small applications and generate fee income. Instead of sending consultation letters, site notices will be erected by the case officer on site. At the moment we consult and ask for notices to be erected but there is only a statutory requirement to do one not both. The duty officer is a well-received service for residents and applicants but not a statutory one. Deleting the service will result in the loss of 1FTE. Self service will be promoted through the web site instead. PPA income growth will be promoted although this will need to be serviced by some additional resources this will also be secured through PPA contributions. The enforcement team have reduced the overall backlog of cases and with new IT improvement and service adjustments the team could potentially manage with 3 instead of 4 officers.
2. How does this contribute to the council's corporate priorities?	The proposals will require adjustments to existing services including eliminating certain aspects and enhancing others to the overall benefit of overall regeneration aspirations
3. Who will be affected by this proposal? For example who are the external/internal customers, communities, partners, stakeholders, the workforce etc.	Planning applicants will be offered new service enhancements and speed of decision. The duty service will go as will the consultation letters to residents. Self service will be encouraged and facilitated instead through IT ad website improvements.
4. Is the responsibility shared with another department, authority or organisation? If so, who are the partners and who has overall responsibility?	The service is relatively self-contained but impacts on a wide variety of other services that rely heavily on the service to progress their own individual aims.

5. What evidence have you considered as part of this assessment?

Provide details of the information you have reviewed to determine the impact your proposal would have on the protected characteristics (equality groups).

There is no information presently collected on such groups using the service. Potential impacts on groups could be monitored through an action plan although this would have its own resource implications

Stage 3: Assessing impact and analysis

T

Rrotected characteristic	Tick whi	ch applies	Tick whic	h applies	Reason				
Pequality group)	Positiv	e impact	Pote	ntial	Briefly explain what positive or negative impact has been identified				
<u>ဖ</u> ြ			negative	impact					
ω	Yes	No	Yes	No					
Age		Х		Х	service provision should be enhanced				
Disability		Х		Х	service provision should be enhanced				
Gender Reassignment		Х		Х	service provision should be enhanced				
Marriage and Civil		Х		Х	service provision should be enhanced				
Partnership									
Pregnancy and Maternity		Х		Х	service provision should be enhanced				
Race		Х		Х	service provision should be enhanced				
Religion/ belief		Х		Х	service provision should be enhanced				
Sex (Gender)		Х		Х	service provision should be enhanced				
Sexual orientation		Х		Х	service provision should be enhanced				
Socio-economic status	Х		Х		Those able to afford it will potentially receive a faster service.				

7. Equality Analysis Improvement Action Plan template – Making adjustments for negative impact

This action plan should be completed after the analysis and should outline action(s) to be taken to mitigate the potential negative impact identified (expanding on information provided in Section 7 above).

Negative impact/ gap in information identified in the Equality Analysis	Action required to mitigate	How will you know this is achieved? e.g. performance measure/ target)	By when	Existing or additional resources?	Lead Officer	Action added to divisional/ team plan?
If any identified through service level changes	Action plan to mitigate	Measuring customer feedback	2018	Additional for monitoring	Neil Milligan	no

Note that the full impact of the decision may only be known after the proposals have been implemented; therefore it is important the effective monitoring is in place to assess the impact.

Stage 4: C	onclusion	of the	Equality	Analysis
------------	-----------	--------	----------	-----------------

Which of the following statements best describe the outcome of the EA (Tick one box only)

Please refer to the guidance for carrying out Equality Impact Assessments is available on the intranet for further information about these outcomes and what they mean for your proposal

OUTCOME 1	OUTCOME 2	OUTCOME 3	OUTCOME 4	
	x			

Stage 5: Sign off by Director/ Head of Service							
Assessment completed by	Neil Milligan Building and Development Control Manager	Signature:	Date: 2 nd Dec 2016				
Improvement action plan signed off by Director/ Head of Service	James McGinlay Head of Service (Sustainable Communities)	Signature:	Date: 2 nd Dec 2016				



D&BC3 Commercialisation of Building Control

What are the proposals being assessed?	Commercialisation of Building Control services £50k
Which Department/ Division has the responsibility for this?	Building and development Control / Sustainable Communities.

Stage 1: Overview	
Name and job title of lead officer	Neil Milligan. Building and Development Control Manager
1. What are the aims, objectives end desired outcomes of your proposal? (Also explain proposals e.g. reduction/removal of service, deletion of posts, changing criteria e.c.)	Further commercialisation of Building Control Services It is proposed to enhance the service to generate this additional income by increasing the market share against the approved inspectors and to provide additional services on top of those already identified in the commercialisation plans.
2. How does this contribute to the council's corporate priorities?	Providing a better and additional service for customers.
3. Who will be affected by this proposal? For example who are the external/internal customers, communities, partners, stakeholders, the workforce etc.	All residents and businesses are potential users of the business. This also includes schools, hospitals libraries and other public service proving functions. The additional services will benefit the council by bolstering the existing services on offer to provide a more attractive and effective service provision.
4. Is the responsibility shared with another department, authority or organisation? If so, who are the partners and who has overall responsibility?	The service is relatively self-contained but impacts on a wide variety of other services that rely heavily on the service to progress their own individual aims.

5. What evidence have you considered as part of this assessment?

Provide details of the information you have reviewed to determine the impact your proposal would have on the protected characteristics (equality groups).

There is no information presently collected on such groups using the service. Potential impacts on groups could be monitored through an action plan although this would have its own resource implications

Stage 3: Assessing impact and analysis

⊈ rotected characteristic	Tick whi	ch applies	Tick whic	h applies	Reason
(equality group)	Positiv	e impact	Pote	Potential	
			negative	impact	
	Yes	No	Yes	No	
Age		Х		Х	service provision should be enhanced
Disability		Х		Х	service provision should be enhanced
Gender Reassignment		Х		Х	service provision should be enhanced
Marriage and Civil		Х		Х	service provision should be enhanced
Partnership					
Pregnancy and Maternity		Х		Х	service provision should be enhanced
Race		Х		Х	service provision should be enhanced
Religion/ belief		Х		Х	service provision should be enhanced
Sex (Gender)		Х		Х	service provision should be enhanced
Sexual orientation		Х		Х	service provision should be enhanced
Socio-economic status		Х		Х	service provision should be enhanced

7. Equality Analysis Improvement Action Plan template – Making adjustments for negative impact

This action plan should be completed after the analysis and should outline action(s) to be taken to mitigate the potential negative impact identified (expanding on information provided in Section 7 above).

Negative impact/ gap in information identified in the Equality Analysis	Action required to mitigate	How will you know this is achieved? e.g. performance measure/ target)	By when	Existing or additional resources?	Lead Officer	Action added to divisional/ team plan?
If any identified through service level changes	Action plan to mitigate	Measuring customer feedback	2018	Additional for monitoring	Neil Milligan	no

Note that the full impact of the decision may only be known after the proposals have been implemented; therefore it is important the effective monitoring is in place to assess the impact.

_Stage 4: Conclusion of the Eq	uality Analysis		
	ements best describe the outcor carrying out Equality Impact Assessm for your proposal		
OUTCOME 1	OUTCOME 2	OUTCOME 3	OUTCOME 4

Stage 5: Sign off by Director/ Head of Service							
Assessment completed by	Neil Milligan (DC& BC Manager)	Signature:	Date:2 nd Dec 2016				
Improvement action plan signed off by Director/ Head of Service	James McGinlay (Head of Sustainable Communities)	Signature:	Date:2 nd Dec 2016				



D&BC7, D&BC8 Shared Service/Review of Service

What are the proposals being assessed?	Shared service collaboration with Kingston/Sutton (£50k), Review of service through shared service discussions (£274K)
Which Department/ Division has the responsibility for this?	Building and Development Control/ Sustainable Communities

Stage 1: Overview	
Name and job title of lead officer	Neil Milligan, Building and Development Control Manager
What are the aims, objectives and desired outcomes of your	A recent shared service formal investigation and review resulted in an agreement to collaborate with Kingston and Sutton on aspects of the service to realise savings.
Proposal? (Also explain proposals g.g. reduction/removal of service,	1) Shared website page development
deletion of posts, changing criteria	2) Recruitment collaboration
(c)	3) application validation procedures
	The concept allows a potential transitional and less risky move towards future shared services with Kingston and Sutton incorporating savings in 2018/9
	1) Shared Building Control, enforcement and admin teams and investigation of other shared service options
	2) Increased income generation from planning performance agreements and revised pre application charging
	3) Joint re-procurement of M3 Northgate systems (Sutton and Kingston may be doing this separately)
	4) Improved efficiency and resilience with larger teams.
	5) Efficiencies delivered through Mobile and flexible working arrangement rollout and other TOM improvements
	6) Potential outsourcing of admin scanning functions
	7) Joint recruitment strategies and shared staff during peak work periods
	8) Joint web page collaboration.
2. How does this contribute to the	Designed to deliver savings and improvements to the service. Shared services are designed to reduce the

council's corporate priorities?	overall management structure. Efficiencies delivered in areas will also result in the deletion of posts.
3. Who will be affected by this proposal? For example who are the external/internal customers, communities, partners, stakeholders, the workforce etc.	The potential reduction in posts may result in reduced capacity at a senior level to support the planning application process and the ability to meet targets. Staff reductions will be managed using the managing workforce change procedure. TOM objectives are planned to try and improve processes and mitigate any impact.
4. Is the responsibility shared with another department, authority or organisation? If so, who are the partners and who has overall responsibility?	Sutton and Kingston Council will share the responsibility. There are no other direct service providers although residents and their associations are closely involved in the process. The service is provided for residents, businesses and developers and involves close contact with statutory consultees.

5. What evidence have you considered as part of this assessment?

Provide details of the information you have reviewed to determine the impact your proposal would have on the protected characteristics (equality groups).

A full review assessment was undertaken including detailed analysis of all the performance statistics for all the participating authorities. However, there is no information presently collected on such groups using the service. Potential impacts on groups could be monitored through an action plan although this would have its own resource implications.

Stage 3: Assessing impact and analysis

Protected characteristic	Tick which applies Positive impact		Tick which	n applies	Reason
ॡquality group)			Potential negative impact		Briefly explain what positive or negative impact has been identified
	Yes	No	Yes	No	
Age		X		Х	service provision could be enhanced
Disability		X		Х	service provision could be enhanced
Gender Reassignment		X		Х	service provision could be enhanced
Marriage and Civil		Х		Х	service provision could be enhanced
Partnership					
Pregnancy and Maternity		X		Х	service provision could be enhanced
Race		Х		Х	service provision could be enhanced
Religion/ belief		Х		Х	service provision could be enhanced
Sex (Gender)		Х		Х	service provision could be enhanced
Sexual orientation		Х		Х	service provision could be enhanced
Socio-economic status		Х		Х	service provision could be enhanced

7. Equality Analysis Improvement Action Plan template – Making adjustments for negative impact

This action plan should be completed after the analysis and should outline action(s) to be taken to mitigate the potential negative impact identified (expanding on information provided in Section 7 above).

Negative impact/ gap in information identified in the Equality Analysis	Action required to mitigate	How will you know this is achieved? e.g. performance measure/ target)	By when	Existing or additional resources?	Lead Officer	Action added to divisional/ team plan?
If any identified through service level changes	Action plan to mitigate	Measuring customer feedback	2018	Additional for monitoring	Neil Milligan	no

Note that the full impact of the decision may only be known after the proposals have been implemented; therefore it is important the effective monitoring is in place to assess the impact.

Stage 4: Conclusion of the Equ	ality Analysis		
Which of the following state Please refer to the guidance for outcomes and what they mean for	carrying out Equality Impact Assessm	ne of the EA (Tick one box only nents is available on the intranet for f	r) further information about these
OUTCOME 1	OUTCOME 2	OUTCOME 3	OUTCOME 4
X			

Stage 5: Sign off by Director/ Head of Service								
Assessment completed by	Neil Milligan (DC& BC Manager)	Signature:	Date: 2 nd Dec 2016					
Improvement action plan signed off by Director/ Head of Service	James McGinlay (Head of Service, Sustainable Communities)	Signature:	Date: 2 nd Dec 2016					



ENR1 Further Expansion of the Shared Regulatory Service

What are the proposals being assessed?	£100k budget saving associated with further expansion of the shared regulatory service
Which Department/ Division has the responsibility for this?	E&R – Public Protection

Stage 1: Overview	
Name and job title of lead officer	Paul Foster, Head of the Regulatory Services Partnership
What are the aims, objectives and desired outcomes of your proposal? (Also explain proposals e.g. reduction/removal of service, eletion of posts, changing criteria pec)	The incorporation of an additional local authority partner into the existing shared regulatory service. This is growth in addition to current discussions to expand the partnership.
2. How does this contribute to the council's corporate priorities?	The proposal will reduce running costs, generate income, increase service resilience and increase public protection as well as providing learning and development opportunities for staff.
3. Who will be affected by this proposal? For example who are the external/internal customers, communities, partners, stakeholders, the workforce etc.	Staff, service users, stakeholders and partners will benefit from an improved and more efficient service.
4. Is the responsibility shared with another department, authority or organisation? If so, who are the partners and who has overall responsibility?	We currently share regulatory services with LB Richmond. Merton is the host and lead authority.

5. What evidence have you considered as part of this assessment?

Provide details of the information you have reviewed to determine the impact your proposal would have on the protected characteristics (equality groups).

Demographic & Commercial Data

	Population	No. of enterprises	No. of food businesses
Merton	204,600	10,920	1,792
Richmond	194,700	12,875	1,578

Stage 3: Assessing impact and analysis © ົດ. From the evidence you have consider

Protected characteristic	Tick whi	ch applies	Tick which	n applies	Reason
(equality group)	Positiv	e impact			Briefly explain what positive or negative impact has been identified
			negative	impact	
	Yes	No	Yes	No	
Age		Χ		Х	
Disability		Χ		Х	
Gender Reassignment		Χ		Х	
Marriage and Civil		Х		Х	
Partnership					
Pregnancy and Maternity		Χ		Х	
Race		Χ		Х	
Religion/ belief		Х		Х	
Sex (Gender)		Х		Х	
Sexual orientation		Χ		Х	
Socio-economic status		Χ		Х	

7. Equality Analysis Improvement Action Plan template – Making adjustments for negative impact

This action plan should be completed after the analysis and should outline action(s) to be taken to mitigate the potential negative impact identified (expanding on information provided in Section 7 above).

Negative impact/ gap in information identified in the Equality Analysis	Action required to mitigate	How will you know this is achieved? e.g. performance measure/ target)	By when	Existing or additional resources?	Lead Officer	Action added to divisional/ team plan?
Not applicable	N/A	N/A	N/A	N/A	N/A	N/A

Note that the full impact of the decision may only be known after the proposals have been implemented; therefore it is important the effective monitoring is in place to assess the impact.

	Stage 4:	Conclusion	of the	Equality	y Anal	ysis
--	----------	------------	--------	----------	--------	------

Which of the following statements best describe the outcome of the EA (Tick one box only)

Please refer to the guidance for carrying out Equality Impact Assessments is available on the intranet for further information about these outcomes and what they mean for your proposal

OUTCOME 1	OUTCOME 2	OUTCOME 3	OUTCOME 4	
X				

Stage 5: Sign off by Director/ Head of Service				
Assessment completed by	Paul Foster, Head of the RSP	Signature:	Date: 06/12/ <mark>2016</mark>	
Improvement action plan signed off by Director/ Head of Service	John Hill, Assistant Director, Public Protection	Signature: The fittel	Date: 06/12/2016	



ENR2 Pay and Display Bays

What are the proposals being assessed?	Introduction of charging for pay and display parking by Blue Badge holders in all Council off street car parks
Which Department/ Division has the responsibility for this?	Enf & Regeneration / Public Protection / Parking and CCTV Services

Stage 1: Overview	
-Name and job title of lead officer	Paul Walshe Head of Parking and CCTV Services
What are the aims, objectives and desired outcomes of your proposal? (Also explain proposals e.g. reduction/removal of service, deletion of posts, changing criteria etc)	To manage the demand for pay and display parking spaces in all Council off street car parks providing spaces for ad hoc users who wish to pay. Currently blue badge holders are allowed to park in pay and display spaces for free but do not have the legislative right to do so except in the designative blue badge bays.
2. How does this contribute to the council's corporate priorities?	To provide available affordable parking spaces for ad hoc users
3. Who will be affected by this proposal? For example who are the external/internal customers, communities, partners, stakeholders, the workforce etc.	Blue badge holders from within and external to the London Borough of Merton.
4. Is the responsibility shared with another department, authority or organisation? If so, who are the partners and who has overall responsibility?	The responsibility is not shared with any other department.

5. What evidence have you considered as part of this assessment?

Provide details of the information you have reviewed to determine the impact your proposal would have on the protected characteristics (equality groups).

It is believed that there are sufficient capacity in On Street pay and display parking spaces for any displaced Blue Badge holders still to park for free.

Stage 3: Assessing impact and analysis

Rrotected characteristic	Tick whi	ich applies	Tick which applies Potential negative impact		Reason
(equality group)	Positiv	e impact			Briefly explain what positive or negative impact has been identified
06	Yes	No	Yes	No	
Age		Х		Х	
Disability		Х	Х		The car parks have dedicated blue badge bays but blue badge holders can still park in On Street Pay and Display Spaces for free with no limit on time parked.
Gender Reassignment		Х		Х	
Marriage and Civil Partnership		Х		Х	
Pregnancy and Maternity		Х		Х	
Race		Х		Х	
Religion/ belief		Х		Х	
Sex (Gender)		Х		Х	
Sexual orientation		Х		Х	
Socio-economic status		Х		Х	

APPENDIX 7

7. Equality Analysis Improvement Action Plan template – Making adjustments for negative impact

X

This action plan should be completed after the analysis and should outline action(s) to be taken to mitigate the potential negative impact identified (expanding on information provided in Section 7 above).

Negative impact/ gap in information identified in the Equality Analysis	Action required to mitigate	How will you know this is achieved? e.g. performance measure/ target)	By when	Existing or additional resources?	Lead Officer	Action added to divisional/ team plan?
Stopping of free parking of blue badge holders Council run pay and display car park	None as alternative free parking is available in Council run pay and display parking bays.	An increase in the number of blue badge holders parking on street	12 months from the date of introduction	NA	Paul Walshe	NA

Note that the full impact of the decision may only be known after the proposals have been implemented; therefore it is important the effective monitoring is in place to assess the impact.

	tage 4: Conclusion of the Equ			
0	Which of the following state Please refer to the guidance for outcomes and what they mean f	carrying out Equality Impact Assessr	me of the EA (Tick one box only ments is available on the intranet for for) urther information about these
	OUTCOME 1	OUTCOME 2	OUTCOME 3	OUTCOME 4

Stage 5: Sign off by Director/ Head of Service				
Assessment completed by	Paul Walshe Head of Parking and CCTV Services	Signature:	Date: 5 th December 2016	
Improvement action plan signed off by Director/ Head of Service	John Hill Head of Public Protection	Signature:	Date: 6 th December 2016	



ENR3 Parking Services – Town Centre Season Tickets.

What are the proposals being assessed?	Increase in charges for town centre season tickets/permits
Which Department/ Division has the responsibility for this?	Env & Regeneration /Public Protection/Parking and CCTV Services

-Stage 1: Overview	
Rame and job title of lead officer	Paul Walshe Head of Parking and CCTV Services
What are the aims, objectives and desired outcomes of your proposal? (Also explain proposals e.g. reduction/removal of service, deletion of posts, changing criteria etc)	To reduce demand and increase travel by a more sustainable travel method
2. How does this contribute to the council's corporate priorities?	To improve the health of the Community.
3. Who will be affected by this proposal? For example who are the external/internal customers, communities, partners, stakeholders, the workforce etc.	Resident, non residents who wish to purchase a parking permit
4. Is the responsibility shared with another department, authority or organisation? If so, who are the partners and who has overall responsibility?	The responsibility is not shared with any other department. The section will work closely with the Shared Regulatory Service Pollution Team when implementing the proposal.

5. What evidence have you considered as part of this assessment?

Provide details of the information you have reviewed to determine the impact your proposal would have on the protected characteristics (equality groups).

The legislative requirement and the LB Merton policy on free parking for blue badge holders.

Stage 3: Assessing impact and analysis

6. From the evidence you have considered, what areas of concern have you identified regarding the potential negative and positive impact on one or more protected characteristics (equality groups)?

Protected characteristic dequality group)		ch applies e impact	Tick whice Pote negative		Reason Briefly explain what positive or negative impact has been identified
_	Yes	No	Yes	No	
A ge		Х		Х	
Disability		Х		Х	This will not affect Blue Badge holder as free parking is provided.
Gender Reassignment		Х		Х	
Marriage and Civil		Х		Х	
Partnership					
Pregnancy and Maternity		Х		Х	
Race		Х		Х	
Religion/ belief		Х		Х	
Sex (Gender)		Х		Х	
Sexual orientation		Х		Х	
Socio-economic status		Х	Х		This may affect some people who are unable to fund the proposed increase in charges.

APPENDIX 7

7. Equality Analysis Improvement Action Plan template – Making adjustments for negative impact

This action plan should be completed after the analysis and should outline action(s) to be taken to mitigate the potential negative impact identified (expanding on information provided in Section 7 above).

Negative impact/ gap in information identified in the Equality Analysis	Action required to mitigate	How will you know this is achieved? e.g. performance measure/ target)	By when	Existing or additional resources?	Lead Officer	Action added to divisional/ team plan?
Increase in charges	None as the purpose is to manage (reduce) demand	The numbers of permits/season tickets purchased for town centre car parks is reduced.	12 months from the introduction of changes.	NA	Paul Walshe	NA

Note that the full impact of the decision may only be known after the proposals have been implemented; therefore it is important the effective monitoring is in place to assess the impact.

<u> </u>				
Stage 4:	Conclusion	of the	Equality	Analysis

•
•

U

Which of the following statements best describe the outcome of the EA (Tick one box only)

Please refer to the guidance for carrying out Equality Impact Assessments is available on the intranet for further information about these outcomes and what they mean for your proposal

OUTCOME 1	OUTCOME 2	OUTCOME 3	OUTCOME 4
	X		

Stage 5: Sign off by Director/ Head of Service					
Assessment completed by	Paul Walshe Head of Parking and CCTV Services	Signature:	Date: 5 th Dec 2016		
Improvement action plan signed off by Director/ Head of Service	John Hill Head of Public Protection	Signature:	Date: 6 th Dec 2016		



ENR4 Monitoring of CCTV - Businesses

What are the proposals being assessed?	Due to the recent investment in the public space CCTV infrastructure visit businesses to offer the services of the team in protecting and improving their businesses.
Which Department/ Division has the responsibility for this?	Env & Regeneration / Public Protection / Parking and CCTV Services

Stage 1: Overview	
-Name and job title of lead officer	Paul Walshe Head of Parking and CCTV Services
What are the aims, objectives and desired outcomes of your proposal? (Also explain proposals e.g. reduction/removal of service, deletion of posts, changing criteria etc)	To offer the Public Space and CCTV Services of the Council to our existing and new Partners/Businesses.
2. How does this contribute to the council's corporate priorities?	To provide available affordable CCTV services with the aim to reduce crime and generate efficiencies.
3. Who will be affected by this proposal? For example who are the external/internal customers, communities, partners, stakeholders, the workforce etc.	Partners and external Businesses.
4. Is the responsibility shared with another department, authority or organisation? If so, who are the partners and who has overall responsibility?	The responsibility is not shared with any other department but we will work closely with our colleagues in safer Merton.

5. What evidence have you considered as part of this assessment?

Provide details of the information you have reviewed to determine the impact your proposal would have on the protected characteristics (equality groups).

The improvements in our services due to recent investment in the CCTV infrastructure.

Stage 3: Assessing impact and analysis

6. From the evidence you have considered, what areas of concern have you identified regarding the potential negative and positive impact on one or more protected characteristics (equality groups)?

Rrotected characteristic	Tick whi	ch applies	Tick which	h applies	Reason				
(equality group)	Positiv	e impact	Pote	ntial	Briefly explain what positive or negative impact has been identified				
<u> </u>			negative	impact					
N	Yes	No	Yes	No					
Age		Х		Х					
Disability		Х		Х					
Gender Reassignment		Х		Х					
Marriage and Civil		Х		Х					
Partnership									
Pregnancy and Maternity		Х		Х					
Race		X		Х					
Religion/ belief		Х		Х					
Sex (Gender)		Х		Х					
Sexual orientation		Х		Х					
Socio-economic status		Х		Х					

APPENDIX 7

7. Equality Analysis Improvement Action Plan template – Making adjustments for negative impact

This action plan should be completed after the analysis and should outline action(s) to be taken to mitigate the potential negative impact identified (expanding on information provided in Section 7 above).

Negative impact/ gap in information identified in the Equality Analysis	Action required to mitigate	How will you know this is achieved? e.g. performance measure/ target)	By when	Existing or additional resources?	Lead Officer	Action added to divisional/ team plan?
N/A						
N/A						
N/A						

Note that the full impact of the decision may only be known after the proposals have been implemented; therefore it is important the effective monitoring is in place to assess the impact.

Stage 4: Conclusion	of the I	Equality	Analysis
---------------------	----------	----------	----------

₽.

ယ

Which of the following statements best describe the outcome of the EA (Tick one box only)

Please refer to the guidance for carrying out Equality Impact Assessments is available on the intranet for further information about these outcomes and what they mean for your proposal

OUTCOME 1	OUTCOME 2	OUTCOME	3 OUTCOME 4
X			

Stage 5: Sign off by Director/ Head of Service							
Assessment completed by	Paul Walshe Head of Parking and CCTV Services	Signature:	Date: 5 th December 2016				
Improvement action plan signed off by Director/ Head of Service	John Hill Head of Public Protection	Signature:	Date: 6 th December 2016				



ENR5 Deletion of one Senior Management Post

What are the proposals being assessed?	Delete 1 Senior Management post from Transport
Which Department/ Division has the responsibility for this?	E&R

Stage 1: Overview	
Name and job title of lead officer	Rachel Mawson Transport Services Manager
1. What are the aims, objectives and desired outcomes of your proposal? (Also explain proposals .g. reduction/removal of service,	The current role of the Transport Services Manager is to coordinate the many strands of the current Transport Operation, provide Strategic Planning and Guidance for all transport operations and also to act as Transport Manager and hold the Operator's Licence and prime responsibility for the safe and legal operation of the HGV vehicles.
etc)	Following the restructure of transport as a result of Phase C and the Transport Review Board proposals, the current structure of Transport Services will be fragmented during 2017:
1	 The Operator's' Licence and responsibilities for the safe and proper operation of the HGV Fleet will transfer in April 2017 to new contractors as part of the Phase C outsourcing of Waste Services.
	 The Passenger Transport Commissioning function, which includes the commissioning of Taxis, will be transferred to CSF.
	 The Fleet Management function, which includes the procurement of vehicles and the management and funding of the Retained Fleet, will probably be transferred to the Contract Management function of E&R.
	 The management structure and placement of the remaining Passenger Transport fleet has yet to be resolved.
	Thus there will no longer be a requirement for a dedicated Transport Manager with responsibility for the Operators Licence, or for a Senior Manager to coordinate and provide strategic planning and guidance for the combined functions of the current Transport Services. These functions will either be no longer required, or will be delegated to managers within the new host teams.
2. How does this contribute to the council's corporate priorities?	Reduces head count. Flattens structure.

		APPENDIX 7
3. Who will be affected by this	All vehicle using units and teams remaining within LBM.	ALL LINDIX I
proposal? For example who are the external/internal customers, communities, partners, stakeholders, the workforce etc.	Impact will be negligible once unit has been dispersed.	
4. Is the responsibility shared with another department, authority or organisation? If so, who are the partners and who has overall responsibility?	Responsibility will lie solely within E&R	

5. What evidence have you considered as part of this assessment?

Business plans and structure proposals for E&R post Phase C.

Minimal impact on equality groups.

ğ

★tage 3: Assessing impact and analysis

6. From the evidence you have considered, what areas of concern have you identified regarding the potential negative and positive impact on one or more protected characteristics (equality groups)?

Protected characteristic	Tick whi	which applies Tick which applies		n applies	Reason
(equality group)	Positiv	e impact	Potential negative impact		Briefly explain what positive or negative impact has been identified
(* 4**** 3 3 * * * * * * * * * * * * * *		-			- ····, ·· · · · · · · · · · · · · · ·
	Yes	No	Yes	No	
Age			Х		Senior Management roles are often held by an older person.
Disability					No areas for concern
Gender Reassignment					No areas for concern
Marriage and Civil					No areas for concern
Partnership					
Pregnancy and Maternity					No areas for concern
Race					No areas for concern
Religion/ belief					No areas for concern

Sex (Gender) x Area of work is a traditionally male dominated field.

Sexual orientation No areas for concern

Socio-economic status No areas for concern

7. Equality Analysis Improvement Action Plan template – Making adjustments for negative impact

This action plan should be completed after the analysis and should outline action(s) to be taken to mitigate the potential negative impact identified (expanding on information provided in Section 7 above).

Negative impact/ gap in information identified in the Equality Analysis	Action required to mitigate	How will you know this is achieved? e.g. performance measure/ target)	By when	Existing or additional resources?	Lead Officer	Action added to divisional/ team plan?
Age - Loss of a role usually held by an older person	this will be mitigated by monitoring the workforce profile and using the managing change process and/or future recruitment within the division to balance as far as reasonably possible the profile to reflect the organisation's goals.	Achievement of organisation's target	2018/19	existing	R Mawson	
Gender - Area of operation is traditionally male dominated; current post holder is female.	this will be mitigated by monitoring the workforce profile and using the managing change process and/or future recruitment within the division to balance as far as reasonably possible the profile to reflect the organisation's goals	.Achievement of organisation's target	2018/19	existing	R Mawson	

Note that the full impact of the decision may only be known after the proposals have been implemented; therefore it is important the effective monitoring is in place to assess the impact.

Stage 4:	Conclusion	of the	Equality	/ Anal	ysis
----------	------------	--------	----------	--------	------

8. Which of the following statements best describe the outcome of the EA (Tick one box only)

Please refer to the guidance for carrying out Equality Impact Assessments is available on the intranet for further information about these outcomes and what they mean for your proposal

OUTCOME	1 OUTCOME 2	OUTCOME 3	OUTCOME 4
	X		

Stage 5: Sign off by Director/ Head of Service				
ssessment completed by	Rachel Mawson Transport Services Manager	Signature:	Date:23/11/16	
भिmprovement action plan signed	Cormac Stokes Head of Street Scene and Waste	Signature:	Date: 2 nd Dec 2016	



ENR6 Wider Department restructure

What are the proposals being assessed?	Restructure across all levels of staff within the wider Waste and Street Cleansing support services . Taking into account synergies with Leisure and Green Spaces.
Which Department/ Division has the responsibility for this?	E&R – Street Scene & Waste

Stage 1: Overview	
Name and job title of lead officer	Cormac Stokes, Head of Street Scene & Waste
What are the aims, objectives and desired outcomes of your proposal? (Also explain proposals e.g. reduction/removal of service,	Following contract award in (Dec2016) To undertake a review of the administration services with the aim of moving from a support function towards a commercialized commissioning and clienting service post Phase C
-deletion of posts, changing criteria etc)	The areas in scope of Phase C procurement cover a number of environmental services as part of the South London Waste Partnership (SLWP) This will include
	Waste Collection and recycling Commercial waste Street Cleaning Winter Maintenance Vehicle Maintenance
	Indirectly Leisure and Green Spaces will be impacted as In scope of this review.
2. How does this contribute to the council's corporate priorities?	To provide robust commercial acumen and identify areas of further savings.
Who will be affected by this proposal? For example who are	The current proposal is for the procurement to provide the same level of service minimising any impact on residents
the external/internal customers, communities, partners, stakeholders, the workforce etc.	The staff delivering these universal service are directly impacted and may be required to transfer to a new provider under full TUPE regulations
Stational of the Worklord Cto.	The staff that remains with the council will be required to adapt to changing roles and

		APPENDIX 7
	responsibilities.	ALL LINDIA I
4. Is the responsibility shared with	This project has a direct impact on two main areas.	
another department, authority or organisation? If so, who are the	Street Scene / waste – Cormac Stokes	
partners and who has overall responsibility?	There are indirect links to Parks and Green Spaces –James McGinlay	

5. What evidence have you considered as part of this assessment?

Provide details of the information you have reviewed to determine the impact your proposal would have on the protected characteristics (equality groups).

- 1. skill matrix and change management to be conducted following outcome of SLWP contract award (phase C)
- 2.

Stage 3: Assessing impact and analysis

சு. From the evidence you have considered, what areas of concern have you identified regarding the potential negative and positive impact on one or more protected characteristics (equality groups)?

Rrotected characteristic	Tick whi	ch applies	Tick which	h applies	Reason
equality group)	Positive impact		Potential negative impact		Reason
	Yes	No	Yes	No	
Age		✓		✓	
Disability		✓		✓	
Gender Reassignment		✓		✓	
Marriage and Civil		✓		✓	
Partnership					
Pregnancy and Maternity		✓		✓	
Race					
Religion/ belief		✓		✓	
Sex (Gender)		✓		✓	
Sexual orientation		✓		✓	
Socio-economic status		✓		✓	

7. If you have identified a negative impact, how do you plan to mitigate it?

1.	
Sta	affing levels will reduce. The managing workforce change policy will be used to mitigate any negative impact.
St	age 4: Conclusion of the Equality Analysis
8.	Which of the following statements best describe the outcome of the EA (Tick one box only) Please refer to the guidance for carrying out Equality Impact Assessments is available on the intranet for further information about these outcomes and what they mean for your proposal
	Outcome 1 – The EA has not identified any potential for discrimination or negative impact and all opportunities to promote equality are being addressed. No changes are required.
✓	Outcome 2 – The EA has identified adjustments to remove negative impact or to better promote equality. Actions you propose to take to do this should be included in the Action Plan.
Page	Outcome 3 – The EA has identified some potential for negative impact or some missed opportunities to promote equality and it may not be possible to mitigate this fully. If you propose to continue with proposals you must include the justification for this in Section 10 below, and include actions you propose to take to remove negative impact or to better promote equality in the Action Plan. You must ensure that your proposed action is in line with the PSED to have 'due regard' and you are advised to seek Legal Advice.

Outcome 4 – The EA shows actual or potential unlawful discrimination. Stop and rethink your proposals.

Stage 5: Improvement Action Pan

9. Equality Analysis Improvement Action Plan template – Making adjustments for negative impact

This action plan should be completed after the analysis and should outline action(s) to be taken to mitigate the potential negative impact identified (expanding on information provided in Section 7 above).

Negative impact/ gap in information identified in the Equality Analysis	Action required to mitigate	How will you know this is achieved? e.g. performance measure/ target)	By when	Existing or additional resources?	Lead Officer	Action added to divisional/ team plan?

-Note that the full impact of the decision may only be known after the proposals have been implemented; therefore it is more than the effective monitoring is in place to assess the impact.

stage 6: Reporting outcomes

10. Summary of the equality analysis

This section can also be used in your decision making reports (CMT/Cabinet/etc) but you must also attach the assessment to the report, or provide a hyperlink

This Equality Analysis has resulted in an Outcome 2 Assessment

The scope of the procurement is to ensure that there are no changes to the current service provision currently provided by the in house service. Any proposed changes by the bidders through competitive dialogue which impact on the current provision will require cabinet approval and an additional Impact assessment completed.

Staffing levels will reduce. The managing workforce change policy will be used to mitigate any negative impact.

Stage 7: Sign off by Director/ Head of Service				
Assessment completed by	Charles Baker	Signature:	Date: 02/12/2016	
Improvement action plan signed off by Director/ Head of Service	Cormac Stokes	Signature:	Date: 02/12/2016	



ENR7 Shared Fleet Services

What are the proposals being assessed?	Shared Fleet services function with LB Sutton
Which Department/ Division has the responsibility for this?	E&R

Stage 1: Overview	
Name and job title of lead officer	Rachel Mawson
1. What are the aims, objectives and desired outcomes of your proposal? (Also explain proposals g.g. reduction/removal of service, deletion of posts, changing criteria etc)	LBM will require Fleet Management services for the Retained Fleet. The proposal is to provide fleet management services for Sutton for their Retained Fleet, thereby sharing services, reducing costs and increasing income to LBM.
How does this contribute to the wouncil's corporate priorities?	Additional income, shared services and reduced costs.
3. Who will be affected by this proposal? For example who are the external/internal customers, communities, partners, stakeholders, the workforce etc.	All vehicle using units and teams remaining within LBM and Sutton post Phase C.
4. Is the responsibility shared with another department, authority or organisation? If so, who are the partners and who has overall responsibility?	It is as yet unclear where the retained fleet management service will sit post Phase C, but it is anticipated that it will remain within E&R

5. What evidence have you considered as part of this assessment?

Provide details of the information you have reviewed to determine the impact your proposal would have on the protected characteristics (equality groups).

Business plans and structure proposals for E&R post Phase C.

No anticipated impact on equality groups.

Stage 3: Assessing impact and analysis

6. From the evidence you have considered, what areas of concern have you identified regarding the potential negative and positive impact on one or more protected characteristics (equality groups)?

rotected characteristic (equality group)	Positive impact Yes No		Tick which applies Potential negative impact Yes No		Briefly explain what positive or negative impact has been identified
24					1
Age					No areas for concern
Disability					No areas for concern
Gender Reassignment					No areas for concern
Marriage and Civil Partnership					No areas for concern
Pregnancy and Maternity					No areas for concern
Race					No areas for concern
Religion/ belief					No areas for concern
Sex (Gender)					No areas for concern
Sexual orientation					No areas for concern
Socio-economic status					No areas for concern

APPENDIX 7

7. Equality Analysis Improvement Action Plan template – Making adjustments for negative impact

This action plan should be completed after the analysis and should outline action(s) to be taken to mitigate the potential negative impact identified (expanding on information provided in Section 7 above).

Negative impact/ gap in information identified in the Equality Analysis	Action required to mitigate	How will you know this is achieved? e.g. performance measure/ target)	By when	Existing or additional resources?	Lead Officer	Action added to divisional/ team plan?

Note that the full impact of the decision may only be known after the proposals have been implemented; therefore it is important the effective monitoring is in place to assess the impact.

Stage 4: 0	Conclusion	of the	Equality	/ Analysis
------------	------------	--------	-----------------	------------

age.

25

Which of the following statements best describe the outcome of the EA (Tick one box only)

Please refer to the guidance for carrying out Equality Impact Assessments is available on the intranet for further information about these outcomes and what they mean for your proposal

OUTCOME 1	OUTCOME 2	OUTCOME 3	OUTCOME 4
X			

Stage 5: Sign off by Director/ Head of Service						
Assessment completed by	Rachel Hargreave Mawson Transport Services Manager Signature: Date:23/11/16					
Improvement action plan signed off by Director/ Head of Service	Cormac Stokes	Signature:	Date: 2 nd Dec 2016			



ENR8 Increased Income from Rent Reviews

What are the proposals being assessed?	Increased income from rent reviews
Which Department/ Division has the responsibility for this?	Environment & Regeneration Dept. Sustainable Communities Division.

Stage 1: Overview	
Name and job title of lead officer	Howard Joy Property Management & Review Manager
1. What are the aims, objectives and desired outcomes of your proposal? (Also explain proposals e.g. reduction/removal of service, deletion of posts, changing criteria etc)	Increase in income from rent reviews of non-operational properties.
How does this contribute to the Council's corporate priorities?	n/a
3. Who will be affected by this proposal? For example who are the external/internal customers, communities, partners, stakeholders, the workforce etc.	The proposal will increase income to the council.
4. Is the responsibility shared with another department, authority or organisation? If so, who are the partners and who has overall responsibility?	No other departments or partners will be affected by this proposal.

5. What evidence have you considered as part of this assessment?

Provide details of the information you have reviewed to determine the impact your proposal would have on the protected characteristics (equality groups).

The proposal is not a new or changing policy, services or function' or a financial decision that will have an impact on services. This proposal will have no impact on the protected characteristics (equality groups). Collection of data is therefore not applicable.

Stage 3: Assessing impact and analysis

 \Box

6. From the evidence you have considered, what areas of concern have you identified regarding the potential negative and positive impact on one or more protected characteristics (equality groups)?

<u> </u>			-		
Protected characteristic		ch applies	Tick which		Reason
(Pequality group)	Positiv	e impact	Poter	ntial	
<u></u>			negative	impact	
27	Yes	No	Yes	No	
Age		Х		Х	
Disability		Х		Х	
Gender Reassignment		Х		Х	
Marriage and Civil		Х		Х	
Partnership					
Pregnancy and Maternity		Х		Х	
Race		Х		Х	
Religion/ belief		Х		Х	
Sex (Gender)		Х		Х	
Sexual orientation		Х		Х	
Socio-economic status		Х		Х	

APPENDIX 7

7. Equality Analysis Improvement Action Plan template – Making adjustments for negative impact

X

This action plan should be completed after the analysis and should outline action(s) to be taken to mitigate the potential negative impact identified (expanding on information provided in Section 7 above).

Negative impact/ gap in information identified in the Equality Analysis	Action required to mitigate	How will you know this is achieved? e.g. performance measure/ target)	By when	Existing or additional resources?	Lead Officer	Action added to divisional/ team plan?
n/a						

Note that the full impact of the decision may only be known after the proposals have been implemented; therefore it is important the effective monitoring is in place to assess the impact.

Page	age 4: Conclusion of the Equ	uality Analysis						
<u>ı</u> ge ∲ 28	Which of the following state Please refer to the guidance for outcomes and what they mean	ements best describe the outcor carrying out Equality Impact Assessm for your proposal	ne of the EA (Tick one box only nents is available on the intranet for f) urther information about these				
	OUTCOME 1	OUTCOME 2	OUTCOME 3	OUTCOME 4				

Stage 5: Sign off by Director/ Head of Service						
Assessment completed by	Howard Joy	Signature:	Date:2 nd Dec 216			
Improvement action plan signed off by Director/ Head of Service	James McGinlay. Head of Sustainable Communities	Signature:	Date: 2 nd Dec 2016			



ENR9 Increased Level of Enforcement Activity

What are the proposals being assessed?	 Increase the level of enforcement activity for environmental offences ensuring that the service is cost neutral.
Which Department/ Division has the responsibility for this?	E&R – Street Scene & Waste

Stage 1: Overview	
Name and job title of lead officer	Cormac Stokes, Head of Street Scene & Waste
1. What are the aims, objectives and desired outcomes of your proposal? (Also explain proposals g. reduction/removal of service, geletion of posts, changing criteria (Ctc)	The aim is to maintain the current in house enforcement team (£250k operational budget) and ensure the level of Fixe Penalty Notices (FPN) issued cover the operational cost of providing the service.
How does this contribute to the bouncil's corporate priorities?	Increasing revenue, reducing the level of street litter, improving the image of the public realm.
3. Who will be affected by this proposal? For example who are the external/internal customers, communities, partners, stakeholders, the workforce etc.	The 'in house 'enforcement team.
4. Is the responsibility shared with another department, authority or organisation? If so, who are the partners and who has overall responsibility?	No, The service will continue to be managed as part of the current Street Scene Service.

5. What evidence have you considered as part of this assessment?

Provide details of the information you have reviewed to determine the impact your proposal would have on the protected characteristics (equality groups).

1. Litter is the number one concern of our residents

Stage 3: Assessing impact and analysis

6. From the evidence you have considered, what areas of concern have you identified regarding the potential negative and positive impact on one or more protected characteristics (equality groups)?

Protected characteristic	Tick whi	ch applies	Tick whic	h applies	Reason
(equality group)	Positiv	e impact	Pote	ntial	Briefly explain what positive or negative impact has been identified
— · · · · · · ·			negative	impact	
30	Yes	No	Yes	No	
Age		✓		✓	
Disability		✓		✓	
Gender Reassignment		✓		✓	
Marriage and Civil		✓		✓	
Partnership					
Pregnancy and Maternity		✓		✓	
Race					
Religion/ belief		✓		✓	
Sex (Gender)		✓		✓	
Sexual orientation		✓		✓	
Socio-economic status		✓		✓	

7.	If you have identified a negative impact, how do you plan to mitigate it?	APPENDIX /
1.		
N/	[/] A	
Si	tage 4: Conclusion of the Equality Analysis	
8.	Which of the following statements best describe the outcome of the EA (Tick one box only) Please refer to the guidance for carrying out Equality Impact Assessments is available on the intranet for further info outcomes and what they mean for your proposal	rmation about these

√	Outcome 1 – The EA has not identified any potential for discrimination or negative impact and all opportunities to promote equality are being addressed. No changes are required.
	Outcome 2 – The EA has identified adjustments to remove negative impact or to better promote equality. Actions you propose to take to do this should be included in the Action Plan.
Page	Outcome 3 – The EA has identified some potential for negative impact or some missed opportunities to promote equality and it may not be possible to mitigate this fully. If you propose to continue with proposals you must include the justification for this in Section 10 below, and include actions you propose to take to remove negative impact or to better promote equality in the Action Plan. You must ensure that your proposed action is in line with the PSED to have 'due regard' and you are advised to seek Legal Advice.

Outcome 4 – The EA shows actual or potential unlawful discrimination. Stop and rethink your proposals.

Stage 5: Improvement Action Pan

9. Equality Analysis Improvement Action Plan template – Making adjustments for negative impact

This action plan should be completed after the analysis and should outline action(s) to be taken to mitigate the potential negative impact identified (expanding on information provided in Section 7 above).

Negative impact/ gap in information identified in the Equality Analysis	Action required to mitigate	How will you know this is achieved? e.g. performance measure/ target)	By when	Existing or additional resources?	Lead Officer	Action added to divisional/ team plan?

-Note that the full impact of the decision may only be known after the proposals have been implemented; therefore it is important the effective monitoring is in place to assess the impact.

stage 6: Reporting outcomes

10. Summary of the equality analysis

This section can also be used in your decision making reports (CMT/Cabinet/etc) but you must also attach the assessment to the report, or provide a hyperlink

This Equality Analysis has resulted in an Outcome 1

The scope of the procurement is to ensure that there are no changes to the current service provision currently provided by the in house service. Any proposed changes by the bidders through competitive dialogue which impact on the current provision will require cabinet approval and an additional Impact assessment completed.

Stage 7: Sign off by Director/ Head of Service							
Assessment completed by	Charles Baker	Signature:	Date: 2 nd Dec 2016				
Improvement action plan signed off by Director/ Head of Service	Cormac Stokes	Signature:	Date: 2 nd Dec 2016				



Please refer to the guidance for carrying out Equality Impact Assessments is available on the intranet Text in blue is intended to provide guidance – you can delete this from your final version.

What are the proposals being assessed?		Budget saving CH 70 Home Care re-commissioning - With additional investment into the service we plan a full implementation of new Home Care contracts in second full year, transferring all legacy spot placements and incentivising providers to reduce packages of care.		
Which Department/ Division has th	e responsibility for this?	Community & Housing / Adult Social Care - Commissioning		
Stage 1: Overview				
Name and job title of lead officer	Richard Ellis, Interim Hea	d of Commissioning		
1. What are the aims, objectives and desired outcomes of your roposal? (Also explain proposals e.g. reduction/removal for service, deletion of posts, changing criteria etc)	The home care contracts are due to be re-commissioned during 2017 as the current framework contract expires. The current contract has not been working effectively, with providers exiting due to inflexibility and fixed prices. As a result a significant amount of care is spot purchased on a wide range of rates. The new contracts will be procured at a price that is sustainable for the sector and affordable to the council. As a result, once fully implemented packages of care on higher rates will be transferred to the newly appointed providers, generating a saving to the council of c £400k pa.			
How does this contribute to the council's corporate priorities?	The Adult Social Care Service plan and TOM contribute to the council's overall priorities and will ensure that the savings targets are achieved in line with the corporate Business Plan and the Medium Term Financial Strategy. It is also in line with the July principles, adopted in 2011 by councillors, which sets out guiding strategic priorities and principles, where the order of priority services should be to continue to provide everything which is statutory and maintain services, within limits, to the vulnerable and elderly, with the council being an enabler, working with partners to provide services.			
3. Who will be affected by this proposal? For example who are the external/internal customers, communities, partners, stakeholders, the workforce etc.	Users of Home Care services will be affected by the proposals. The impact should be mainly beneficial with improved access to carers and better reliability and quality of care. Some service user may have to move their existing care agency to a new agency. The new contracts will aim to promote good employment practice, including appropriate training and development, and so should be beneficial to the external care workforce. The council will be offering a better service to vulnerable people, will have greater assurance on quality and reliability and will save on higher spot purchase fees.			
4. Is the responsibility shared with another department, authority or organisation? If so, who are the partners and who has overall responsibility?	The responsibility is share	ed with the appointed care agencies, as care providers and as employers.		

5. What evidence have you considered as part of this assessment?

Provide details of the information you have reviewed to determine the impact your proposal would have on the protected characteristics (equality groups).

We have reviewed service user data, current patterns of usage, volumes of business by area and qualitative data including complaints.

This showed that the service predominantly supports disabled, vulnerable and older people as major users of the service. Women are also the major part of the workforce. The current pattern of contracts means that care workers are often under-employed and travel unnecessary distances to clients. The new arrangements will enable a rationalisation of care rounds, which will improve reliability and reduce care worker travel time.

The evidence, including complaints, showed that the new service needs to be able to ensure greater reliability of delivery to these service users, otherwise they are disadvantaged. The service design has a strong emphasis on quality and reliability. Quality will represent 100% of the contract evaluation.

Ď

tage 3: Assessing impact and analysis



From the evidence you have considered, what areas of concern have you identified regarding the potential negative and positive impact on one or more protected characteristics (equality groups)?

Protected characteristic	Tick whi	ch applies	Tick whic	h applies	Reason
(equality group)	Positiv	e impact	Pote negative		Briefly explain what positive or negative impact has been identified
	Yes	No	Yes	No	
Age	Х		Х		The new contracts should improve quality of service, but users may have to switch provider which can be disruptive
Disability	х		Х		The new contracts should improve quality of service, but users may have to switch provider which can be disruptive
Gender Reassignment	х			х	The consolidation of work should enable better training and assignment of appropriate care workers
Marriage and Civil Partnership		Х		Х	
Pregnancy and Maternity		Х		Х	
Race		Х		Х	
Religion/ belief	Х			Х	The consolidation of work should enable better training and assignment of

			APPENDIX 7
			appropriate care workers
Sex (Gender)	Х	X	The workforce is predominantly female, who should benefit from better employment practice.
Sexual orientation	Х	X	The consolidation of work should enable better training and assignment of appropriate care workers
Socio-economic status	Х	X	The new contracts will better enable us to ensure that care workers are properly rewarded and given opportunities to develop

7. Equality Analysis Improvement Action Plan template – Making adjustments for negative impact

This action plan should be completed after the analysis and should outline action(s) to be taken to mitigate the potential negative impact identified (expanding on information provided in Section 7 above).

Negative impact/ gap in information identified in the Equality Analysis	Action required to mitigate	How will you know this is achieved? e.g. performance measure/ target)	By when	Existing or additional resources?	Lead Officer	Action added to divisional/ team plan?
Some service users	The transfer of existing packages of care will happen gradually and over time to ensure safe and appropriate transfer and to minimise disruption to service users. No deadline will be set	By careful monitoring of the transfers with providers	Dec 2018	Existing	Godfrey Luggya	

Note that the full impact of the decision may only be known after the proposals have been implemented; therefore it is important the effective monitoring is in place to assess the impact.

Stage 4: Conclusion of the Equality Analysis

8. Which of the following statements best describe the outcome of the EA (Tick one box only)

Please refer to the guidance for carrying out Equality Impact Assessments is available on the intranet for further information about these outcomes and what they mean for your proposal

OUTCOME 1	OUTCOME 2	OUTCOME 3	OUTCOME 4

The EA has not identified any potential for discrimination or negative impact and all opportunities to promote equality are being addressed. No changes are required.

The EA has identified adjustments to remove negative impact or to better promote equality. Actions you propose to take to do this should be included in the Action Plan.

The EA has identified some potential for negative impact or some missed opportunities to promote equality and it may not be possible to mitigate this fully.

The EA shows actual or potential unlawful discrimination. Stop and rethink your proposals.

Stage 5: Sign off by Director/ Head of Service							
Assessment completed by	Richard Ellis, Interim Head of Commissioning	Signature: Richard Ellis	Date: 29.11.15				
Improvement action plan signed off by Director/ Head of Service	Simon Williams, Director of Community and Housing	Signature: Simon Williams	Date: 29.11.15				



Please refer to the guidance for carrying out Equality Impact Assessments is available on the intranet Text in blue is intended to provide guidance – you can delete this from your final version.

What are the proposals being assessed?	Merton Arts Space Income – CH67
Which Department/ Division has the responsibility for this?	Community & Housing / Library, Heritage & Adult Education Service

Stage 1: Overview	
Name and job title of lead officer	Anthony Hopkins, Head of Library, Heritage & Adult Education Service
What are the aims, objectives and desired outcomes of your proposal? (Also explain proposals e.g. reduction/removal of service, deletion of posts, changing criteria	Merton Arts Space is a new multi-use space at Wimbledon Library that has been developed with an Arts Council grant with the aim of increasing engagement amongst residents with arts and libraries. The grant enabled the space to be enhanced as library space during normal opening hours and to be used for arts and cultural activities outside of normal opening hours.
(getc) (e 137	Part of the project and the sustainability of the space is to generate income from private use of the space by arts and other organisations. The proposal included for 2019/20 provides some estimates from additional income to be generated from the space through arts and commercial lettings.
2. How does this contribute to the	This proposal contributes towards the following corporate priorities:
council's corporate priorities?	Work to support by economic growth, by increasing skills
	Work to increase economic growth
	Value for money
3. Who will be affected by this proposal? For example who are the external/internal customers, communities, partners, stakeholders, the workforce etc.	Wimbledon Library has over 461,000 customer visits per annum (source 2015/16 CIPFA data). In the first 6 months of running activities in Merton Arts Space there have been 24,423 audience members who have engaged with arts activities with 2,522 participants in the activities and 123 artists used. This proposal should not affect the existing use of the space by library customers or arts organisations but will mean the space will be available more for out of hours private bookings.
4. Is the responsibility shared with another department, authority or organisation? If so, who are the partners and who has overall responsibility?	Merton Arts Space is managed by the Library, Heritage & Adult Education Service. The project has been delivered in collaboration with a number of local arts and community groups including Wimbledon College of Art, Attic Theatre Company, Merton Music Foundation, Love Wimbledon and over 60 other local organisations. This collaborative approach to the use and management of the space is proposed to continue and will focus to a greater extent on generating income to ensure the long term sustainability of the

5. What evidence have you considered as part of this assessment?

Provide details of the information you have reviewed to determine the impact your proposal would have on the protected characteristics (equality groups).

The mid-evaluation report to Arts Council England and the original bid documents have been used to ensure that the equalities considerations in the original application are addressed through these proposals. Data that has also been used includes:

- Library customer data including visitor numbers, active users and stock issues.
- Census information.

Stage 3: Assessing impact and analysis

gg.

From the evidence you have considered, what areas of concern have you identified regarding the potential negative and positive impact on one or more protected characteristics (equality groups)?

(Brotected characteristic	Tick whi	ch applies	Tick whic	h applies	Reason			
(equality group)	Positiv	e impact	Potential		Briefly explain what positive or negative impact has been identified			
			negative impact					
	Yes	No	Yes	No				
Age	√			√	The project aims to increase engagement amongst all protected characteristics with arts and libraries. The income generated will ensure that the new service is sustainable and will continue to deliver a diverse range of activities whilst drawing in commercial income where possible.			
Disability	✓			✓				
Gender Reassignment	✓			✓				
Marriage and Civil	✓			✓				
Partnership								
Pregnancy and Maternity	✓			✓				
Race	✓			✓				
Religion/ belief	✓			✓				
Sex (Gender)	✓			✓				
Sexual orientation	✓			✓				
Socio-economic status	✓			✓				

7. Equality Analysis Improvement Action Plan template – Making adjustments for negative impact

This action plan should be completed after the analysis and should outline action(s) to be taken to mitigate the potential negative impact identified (expanding on information provided in Section 7 above).

Negative impact/ gap in information identified in the Equality Analysis	Action required to mitigate	How will you know this is achieved? e.g. performance measure/ target)	By when	Existing or additional resources?	Lead Officer	Action added to divisional/ team plan?
N/A	N/A	N/A	N/A	N/A	N/A	N/A

Note that the full impact of the decision may only be known after the proposals have been implemented; therefore it is important the effective monitoring is in place to assess the impact.

C1	A -	Conclusion		46-			:-
Stade	4:	Conclusion	OT	tne	FOUALITY	/ Anan	vsis
			•		=900:0	, ,	,

age

Which of the following statements best describe the outcome of the EA (Tick one box only)

Please refer to the guidance for carrying out Equality Impact Assessments is available on the intranet for further information about these outcomes and what they mean for your proposal

OUTCOME 1	OUTCOME 2	OUTCOME 3	OUTCOME 4
\checkmark			

Stage 5: Sign off by Director/ Head of Service							
Assessment completed by	Anthony Hopkins / Head of Library, Heritage & Adult Education Service	Signature: Anthony Hopkins	Date: 29/11/2016				
Improvement action plan signed off by Director/ Head of Service	Simon Williams / Director of Community & Housing	Signature: Simon Williams	Date: 29/11/2016				

This page is intentionally left blank

Second Draft Service Plans.

Attached are our 21 Second Draft Service Plans, in departmental order.

It should be noted that as these are Second Draft Service Plans they are subject to revisions as the Service Planning process continues.

Final plans will be completed on the 26 January 2017 and these plans will form part of our 2017/21 Business Plan.

Also included here are 3 Second Draft Commissioning Plans for our commissioned services, which are also subject to review as the process continues.

There is one Commissioning Plan for Merton Adult Education and two for Environment and Regeneration's services which fall under the Phase C arrangement; one plan for Lot 1: Waste Management and Cleansing, and one plan for Lot 2: Parks and Green Spaces.

Environment and Regeneration's Commissioning Plans currently contain limited information; however, once the Phase C arrangements have been finalised, these plans will be fully updated.

Environment and Regeneration's Transport Plan is also subject to further change, due to the Phase C arrangements.

Index of Departmental Service and Commissioning Plans

Children, Schools and Families	Community and Housing	Corporate Services	Environment and Regeneration
Children's Social Care	Adult Social Care	Business Improvement	Development & Building Control
Education	Housing Needs & Enabling	Corporate Governance	Future Merton & Traffic and Highways
	Libraries	Customer Services	Leisure & Cultural Development
	Merton Adult Education*	Human Resources	Parking
	Public Health	Infrastructure & Transactions	Parks & Green Spaces* (Phase C - Lot 2)
		Resources	Property
		Shared Legal Services	Regulatory Service Partnership
			Safer Merton
			Transport
			Waste Management and Cleansing* (Phase C - Lot 1)

^{*}Commissioning Plan

Children Schools & Families

Children's Social Care & Youth Inclusion			Planning Assur	nptions				The Corporate strategies your
Cllr Katy Neep: Cabinet Member for Children's Services	Anticipated demand	2015/16	2015/16 2016/17 2017/18 201			2019/20	2020/21	service contributes to
Enter a brief description of your main activities and objectives below	Population growth - looked after children & Care leavers		15	5-30				ked after Children and Care Leavers Strat
Children's Social Care (CSC) delivers a range of government prescribed & legislated functions to children at risk of harm,	Population growth - Child Protection Plans		30)-60				Safeguarding Children's Board Annual Pla
children in care, care leavers & young offenders, as well as wider services for families.	Increase in 0-19 population		3,	210				Children and Young People's Plan
CSC works within an integrated context co-ordinating multi agency support to those families at all levels of Merton's Child	UASC - increased numbers and impact on resources		30)-32				Children and Young People's Plan
& Young Person (CYP) Well-being Model. The service works with approximately 1,300 children at any one time who have the greatest needs in the borough across a range of outcomes: safety, well-being, health, education & life chances.	Anticipated non financial resources	2015/16	2016/17	2017/18	2018/19	2019/20	2020/21	
	Staff (FTE)		209	210	204	198	198	

Merton's CYP Well-being Model sets out Merton's approach to supporting families which seeks to provide services at the time they are needed to prevent further need arising & escalation up the model. This is the most efficient use of resources & CSC undertakes a range of family support activity to prevent children entering either child protection or care systems at every stage of childhood. This necessitates a strong commitment to robust assessment & thresholds, which require a quality assurance function to ensure on-going success of the model.

Merton has lower numbers of children subject to child protection plans in the care system than the majority of London Boroughs, as well as lower numbers of first time entrants, and seeks to continue this approach, therefore ensuring that we minimise the use of costly high end interventions with our families & promote family strengths to enable them to care for their own children.

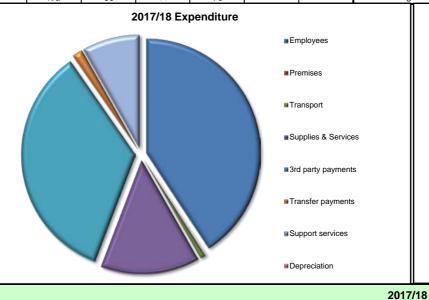
Youth Inclusion provides a targeted service to support vulnerable young people & their parents to prevent offending & reoffending. It also supports the transforming families programme, helping targeted families to get back into work, & improve the outcomes for their children by preventing reoffending or going into care. It also leads on participation for CSF.

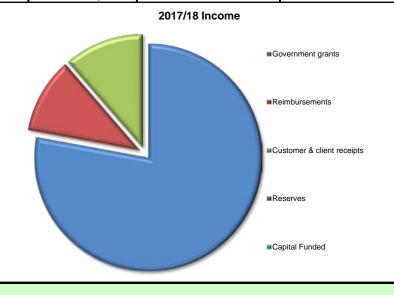
Access to resources for looked after children/external placement provision Recruitment of in house foster carers.

s	(FTE subject to change as a result of restructures)										
t	Performance indicator	Actual P	erformance ((A) Performa	nce Target (1	Γ) Proposed T	arget (P)	Polarity	Reporting cycle	Indicator type	Main impact if indicator not met
		2015/16(A)	2016/17(T)	2017/18(P)	2018/19(P)	2019/20(P)	2020/21(P)				mer
	% single assessments completed within agreed timescales	92%	85	90	91			High	Monthly	Business critical	Safeguarding issues
е	Care application average duration (national target 26 weeks)	30	35	27	26			Low	Quarterly	Quality	Safeguarding issues
	Children in care adopted or receiving a Special Guardianship Order	13	13	13	13			High	Monthly	Outcome	Reduced customer service
.	% CYP on Child Protection Plan for 2nd or subsequent time	24%	16	16	16			Low	Monthly	Quality	Safeguarding issues
	% NEET aged 16-18	3.60%	4.7	4.7	4.6			Low	Monthly	Outcome	Social exclusion
F.	Number YJS first time entrants	61	70	50	50			Low	Monthly	Outcome	Social exclusion
	% LAC (2.5 years or more) in same placement for 2 years	n/a	66	66	69			High	Monthly	Outcome	Safeguarding issues
	% LAC experiencing 3 or more placements moves	n/a	12	12	11			Low	Monthly	Outcome	Social exclusion
	% fostered LAC in external agency FC placements	37.2%	42	42	40			High	Quarterly	Business critical	Increased costs
	Number of in house foster carers recruited	13	15	15	15			High	Quarterly	Quality	Increased costs
	Care Leavers who are ETE aged 19-21	n/a	66	68	70			High	Quarterly	Outcome	Socail Exclsuion

					12020			
		DEPARTM	IENTAL BUDG	ET AND RESO	URCES			
Revenue £'000s	Final Budget 2015/16	Actual 2015/16	Budget 2016/17	Forecast Variance 2016/17 P7	Budget 2017/18	Budget 2018/19	Budget 2019/20	Budget 2020/21
Expenditure	24,735	26,428	23,800	2,269	25,434	25,451	25,778	26,484
Employees	10,775	10,921	9,878	463	10,373	10,275	9,988	10,079
Premises	47	48	43	31	59	59	59	60
Transport	163	204	164	9	184	186	188	190
Supplies & Services	3,830	4,033	3,509	185	3,577	3,624	3,920	3,966
3rd party payments	7,839	8,769	7,751	1,591	8,781	8,842	9,152	9,713
Transfer payments	359	437	369	-10	374	380	385	391
Support services	1,723	2,016	2,085	0	2,085	2,085	2,085	2,085
Depreci <u>atio</u> n	0	0	0	0	0	0	0	0
Revenue 1000s	Final Budget 2015/16	Actual 2015/16	Budget 2016/17	Variance 2016/17 P7	Budget 2017/18	Budget 2018/19	Budget 2019/20	Budget 2020/21
Income	1,763	2,305	1,163	(104)	1,061	1,061	1,061	1,061
Government grants	1,134	1,114	806	(37)	826	826	826	826
Reimburgements	508	646	236	(105)	114	114	114	114
Customer client receipts	121	544	121	38	121	121	121	121
Reserve								
Capital Funded								
Council Funded Net Budget	22,972	24,123	22,637	2,165	24,374	24,391	24,718	25,423
On the Line of State	Final Budget	Actual	Budget	Variance	Budget	Budget	Budget	Budget

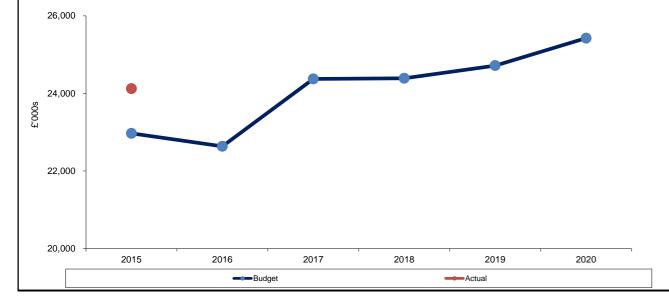
Council Funded Net Budget	22,972	24,123	22,637	2,165	24,374	24,391	24,718	25,423
Capital Budget £'000s	Final Budget 2015/16	Actual 2015/16	Budget 2016/17	Variance 2016/17 P7	Budget 2017/18	Budget 2018/19	Budget 2019/20	Budget 2020/21
	0	0	0	0	0	0	0	0





(Deletion of 1 AD, 1 Head of Service and half an admin post: £224,000 to be split across CSC/YI and Education).

(Review of CSF staffing structure beneath management level: £189,000 to be split across CSC/YI and Education). (Data review & centralisation: £40,000 to be split across CSC/YI and Education).



2019/2

2018/19

(Review of CSF staffing structure beneath management level: £201,000 to be split across CSC/YI and Educaiton). (Review of CSF management staffing structure: £150,000 to be split across CSC/YI and Educaiton). (Reduced cost/offer through the national centralised adoption initiative: £75,000).

			DETAILS OF MAJOR PROJECTS (INCLUDING PROCUREMENT) Children's Social Care & \				
			PROJECT DESCRIPTION	MAJOR PROJECT BENEFITS	Likelihood	Risk	Coore
Pro	oject 1	Project Title:	MOSAIC (CYPWB & TOM) Phase 1 and 2.	Improved efficiency (savings)	Likeiiiioou	Impact	Score
Start date	2013-14	Project Details:	Cross-cutting project to provide system for both CSF & C&H including financial aspects; the new system has full casework management capability to deal with statutory requirements including C&F Act in relation to CYP with SEND, management information & reporting for both case management and nspection purposes. Implementation phase will include extensive work to improve associated processes. Also interim project is delivering improvements re data quality & reporting in CF. Involves parts of Education Division dealing with casework. System also used by R&I & ART within CSP.		3	3	9
Pro	oject 2	Project Title:	Regionalisation of Adoption	Improved effectiveness			
Start date	2016-17	Project Details:	Reginalisation of Adoption. The government requires Local Authorities will establish regional arrangements for some elements of adoption services. Merton is part of the developing Pan London		3	2	6
End date	2018-19	Project Details.	Approach approvd by Cabinet (Sept 2016).				
Pro	oject 3	Project Title:	Continuous Improvement and Inspection Readiness	Improved effectiveness			
Stantplate aa Q	2013-14	Project Details:	To improve data quality, case records & management, filing & retention, & reporting to provide improved and easily accessible information for inspection purposes. To continually improve the day to day management across our services, delivery of improvement plans and embedding our revised QA		4	3	12
En d date	2017-18		framework. Continue to utilse all data sources to inform best practice sources include; JTAI's,YJ,EY's,SEND, QA framework and our SIF.				
Pro	oject 4	Project Title:	Youth Justice	Improved efficiency (savings)			
Start date	2014-15	Project Details:	Responding to Charlie Taylor review and potential reconfiguring of Youth Justice. Development of policy framework in response to regulation and likely funding changes.		3	2	6
Pro	oject 5	Project Title:	Well Being Model - CSC & CYPWB/TOM	Improved effectiveness			
Start date	2013-14	Project Details:	A review of the well being model is underway, engagmeent with partners and a task and finish group is established, the review will incude; looking at structures in CSC, our Early Help model and points of access. we will deliver the CSC and EH Tom programme through a range of projects and programmes including: recruitment and retention strategy; restructuring of central teams; Flexible		4	3	12
End date	2019-20		working; Care proceedings as outlined in the relevant TOM; rationalisng access points; raising thresholds; increased targeting and practice.				
Pro	oject 6	Project Title:	Workforce development	Improved staff skills and development			
Start date	2015-16		We will continue to work towards our ambition to be London's Best Council, as part of this aspiration all our managers are engaged in a differentiated leadership programme. Strong focus remains on our recruitment and retention strategy and to support this we have developed a 'Practice Model' which is now established. We have continued the development and delivery of Signs of Safety/Signs of Well		4	3	12
End date	2019-20	Project Details:	Being and this is being rolled out across the department. We are supporting/complimenting this this with a programme to deliver both Systemic Practice and Motivational Interviewing across the department. We have a clear time line for this programme with appropriate milestones to ensure we have a strong, highly skilled workforce. Our workforce strategy alongside our overarching practice model has been developed to support our transformation plan.				

Education	
Cllr Katy Neep: Cabinet Member for Children's Services	
Cllr Caroline Cooper-Marbiah: Cabinet Member for Education	
Enter a brief description of your main activities and objectives below	
Merton School Improvement (MSI) will improve outcomes for all pupils in Merton Schools by:	
monitoring, analysing & evaluating pupil & school performance developing skills in planning, teaching, assessment, leadership & management	
• working with schools to reduce inequality & improve achievement for vulnerable groups	
strengthening partnership working and school to school support	
Special Education Needs & Disabilities Integrated Service (SENDIS) will improve outcomes for CYP with SEND by:	
puilding early help capacity in schools & settings, families & the community	
 building early help capacity in schools & settings, families & the community focus on safeguarding, early intervention & prevention as well as direct support for families implementing the requirements of the Children and Families Act ensuring that families are central 	
and receive a joined up service	
Specialist placement provision for pupils with SEN. Early Years Services will improve outcomes for all children aged 0-5 by:	
managing the childcare market to ensure the supply of good quality funded early education provision for children aged 2.3 and 4 in accordance with statutory duties	

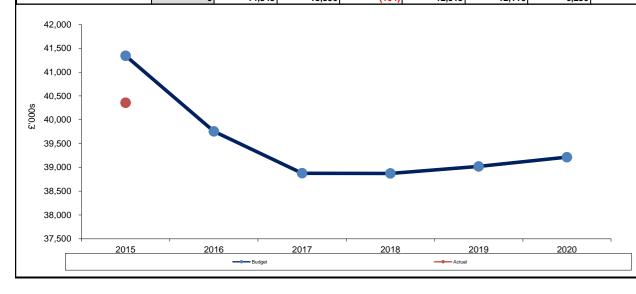
Early Years Services will improve outcomes for all children aged 0-5 by:
imanaging the childcare market to ensure the supply of good quality funded early education provision
for children aged 2, 3 and 4 in accordance with statutory duties
delivering Children's Centre services through a locality model with a focus on early help & targeted
services for vulnerable families
using the CASA to inform robust planning and case work for identified families
working with the early years sector to improve quality, reduce inequality and improve outcomes for
vulnerable children and their families
Developing the work force to deliver holistically to vulnerable families and young children
introducing a more robust performance management framework
Education Inclusion will improve outcomes for Young People by:
providing universal & targeted in house & commissioned services for YP & schools
providing support to prevent bullying, substance misuse & teenage pregnancy, to improve attendance
to encourage emotional & social development
developing alternative education offerings to enable YP to stay in education, training & employment
leading on the council's partnership with the police & CAMHS for education
improving attendance and reduce PA in Merton schools
Wy Futures Service
School Org
Pupil place planning, & schools admissions
School expansion & capital programme management.

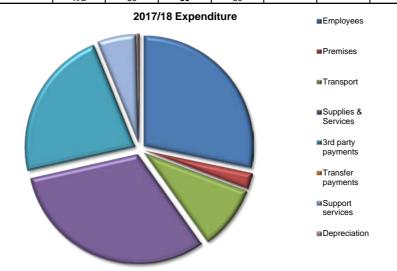
		Planning Assumption	ıs				The Corporate strategies your			
Anticipated demand	2015/16	2016/17	2017/18	2018/19	2019/20	2020/21	service contributes to			
Forecast increase in population 0-4			78	80			Children and Young People's Plan			
Forecast increase in population 5-19			24	.00			Children and Young People's Plan			
Raise in Participation age 16-18							Children and Young People's Plan			
Forecast increase in Children & Y/P with EHCP		200-400 S								
Increased demand for primary school (total across all schools)	1fte						School Expansion Strategy			
Increased demand for secondary school (total across all schools)		1-3fte	4-6 fte (cumulative)	10-14 fte (cumulative)			School Expansion Strategy			
Increased demand for special school places (total across all schools)			100 more SEN	places by 18-19			School Expansion Strategy			
Anticipated non financial resources	2015/16	2016/17	2017/18	2018/19	2019/20	2020/21				
Staff (FTE subject to change as a result of restructures)		297	292	288	282	282				

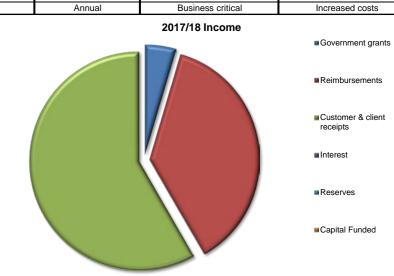
L	Stall (FTE subject to change as a result of restructures)				91		92	200	282	282	
	Performance indicator	Actual pe	erformance (A) Performai	nce Target (T) Proposed	Target (P)	Polarity	Reporting cycle	Indicator type	Main impact if indicator not met
L		2015/16(A)	2016/17(T)	2017/18(P)	2018/19(P)	2019/20(P)	2020/21(P)				met
ı	Merton pupil average Attainment 8 score	n/a	52	53	54			High	Annual	Outcome	Reputational risk
ı	Merton pupil Average Progess 8 score	n/a	0.28	0.28	0.28			High	Annual	Outcome	Reputational risk
- [% outcome of Ofsted school inspections good or outstanding	89	89	91	92			High	Monthly	Outcome	Inspection outcomes
ı	% pupils achieving expected standard in reading, writing and maths at KS2	82	57	58	59			High	Annual	Outcome	Reputational risk
ı	% secondary school attendance	95.2	95.1	95.2	95.3			High	Annual	Outcome	Increased costs
ı	% primary school attendance	96	96.1	96.1	96.2			High	Annual	Outcome	Breach statutory duty
ı	% of new EHCP requests completed within 20 weeks	67	55	55	55			High	Quarterly	Outcome	Safeguarding issues
ı	% Good or Outstanding children's centres per Ofsted	100	100	100	100			High	Quarterly	Outcome	Inspection outcomes
ı	% reception year surplus places	6.2	5.5	6	8			Low	Annual	Business critical	Parental choice
ı	%secondary school Yr7 surplus places Inc.Academies	5.5	5	5	5			Low	Annual	Business critical	Parental choice
	% major capital projects green/amber to time	89.28%	90	90	90			High	Quarterly	Business critical	Increased costs
ı	% spend on approved capital programme	n/a	80	80	80			High	Annual	Business critical	Increased costs

DEPARTMENTAL BUDGET AN	ID RESOURCES							
Revenue £'000s	Final Budget 2015/16	Actual 2015/16	Budget 2016/17	Forecast Variance 2016/17 P7	Budget 2017/18	Budget 2018/19	Budget 2019/20	Budget 2020/21
Expenditure	47,569	47,004	44,977	-329	43,981	44,127	44,273	44,469
Employees	12,473	12,023	12,465	-165	12,422	12,502	12,556	12,660
Premises	1,436	1,281	1,450	-233	1,072	1,075	1,078	1,080
Transport	4,144	4,415	4,132	166	4,158	4,219	4,279	4,339
Supplies & Services	16,731	16,257	14,402	-419	13,784	13,798	13,812	13,826
3rd party payments	9,926	9,924	9,835	322	9,838	9,827	9,841	9,855
Transfer payments	19	34	19	0	19	20	20	20
Support@ervices	2,664	2,895	2,498	0	2,521	2,521	2,521	2,521
Deprequation	175	175	176	0	167	167	167	167
Revenu 2'000s	Final Budget 2015/16	Actual 2015/16	Budget 2016/17	Variance 2016/17 P7	Budget 2017/18	Budget 2018/19	Budget 2019/20	Budget 2020/21
Income—	6,224	6,644	5,220	(127)	5,104	5,254	5,254	5,254
Government grants	365	221	150	(9)	232	232	232	232
Reimbu © nents	2,343	2,741	2,397	(325)	1,897	1,897	1,897	1,897
Customer & client receipts	3,516	3,682	2,673	207	2,975	3,125	3,125	3,125
Interest								
Reserves								
Capital Funded								
Council Funded Net Budget	41.345	40.359	39 758	(456)	38,877	38 873	39.019	39,215

	,	,	00,.00	(100)	,	30,0.0	,	,
Capital Budget £'000s	Final Budget 2015/16	Actual 2015/16	Budget 2016/17	Variance 2016/17 P7	Budget 2017/18	Budget 2018/19	Budget 2019/20	Budget 2020/21
Primary Expansion		10,548	3,799	0	30	0	0	0
Secondary Expansion		183	7,798	0	8,919	6,156	4,481	0
Devolved Formula Capital		362	368	0	0	0	0	0
Schools Capital Maintenance		723	986	0	670	650	650	650
SEN Expansion		2,244	317	0	3,196	5,310	1,000	0
Other		288	129	(104)	104	0	105	0
	0	14.348	13.396	(104)	12,919	12.116	6.236	650







2017/18

Substantial reduction in EY budgets whilst retaining existing Children's Centres targeted work in areas of higher deprivation: £546,000

Reduced service offer from school improvement: £75,000

Increased income from schools/ reduced LA service offer: £200,000

Property and contracts: £65,000

(Deletion of 1AD, 1 HOS and half and admin post £224,000) spilt across CSC/YI and Education).

2018/19

Increased income from schools/ reduced LA service offer: £200,000

Commissioning rationalisation: £60,000

(Review of CSF staffing structure beneath management level £189,00) split across CSC/YI and Education). Data review & centralisation £40,000) split across CSC/YI and Education).

(Review of CSF stafifng structure beneath managment level £200,000 (split across CSC/YI and Education).

				- MAXIMUM OF 10 OVER THE FOUR YEAR PERIOD			
DETAILS OF MAJOR PROJECTS (INCLUDING PROCUREMENT) - Education PROJECT DESCRIPTION				MAJOR PROJECTS BENEFITS	Likelihood	Risk Impact	Score
Pro	Project 1 Project Title: Improving pupil outcomes at KS2 & KS4 (Edn TOM) & School Improvement through partnership (Edn TOM) Rigorous support and challenge for schools in RI or vulnerable to RI including implemention Support and Challenge Groups. Training and briefings on Ofsted, assessment, curriculum an improving teaching. Maintenance of outstanding teacher courses for primary and secondary teachers. Ongoing support for all schools on the basis of the new School Improvement Strate Merton Education Partners. The development of strengthened school to school support through School Improvement Steering Group, ongoing support for the Merton Education Partnership brokerage of school to school support through Merton Leaders of Education, primary expert and liaison with Teaching Schools. Partnership with schools on redefining LA functions as p Education TOM. Project 2 Project Title: Transforming Early Years (EY's TOM)		1	Improved effectiveness	LIKEIIIIOOU	impact	ocore
Start date	2013-14	Project Details:	Rigorous support and challenge for schools in RI or vulnerable to RI including implemention of Support and Challenge Groups. Training and briefings on Ofsted, assessment, curriculum amd improving teaching. Maintenance of outstanding teacher courses for primary and secondary teachers. Ongoing support for all schools on the basis of the new School Improvement Strategy from Merton Education Partners. The development of strengthened school to school support through the School Improvement Steering Group, ongoing support for the Merton Education Partnership and		2	3	6
End date	2018-19		and liaison with Teaching Schools. Partnership with schools on redefining LA functions as part of				
Pro	oject 2	Project Title:	Transforming Early Years (EY's TOM)	Improved efficiency (savings)			
Start date	2013-14	Project Details:	Securing supply of good quality sufficient number of funded education places for 2, 3 and 4 year olds.; On-going development of the Locality Model to reorganise Children's Centre provision to maximise outcomes within available funding. Service realignment and standardisation across back office functions. Develop further alternative / shared / mixed use for the centres to include an		3	2	6
End date	2019-20		accommodation review and ICT infrastructure review. To increase income and develop a charging framework across the service, includes customer contact and self serve options for fee paying customers.				
Pro	oject 3	Project Title:	Implementation of requirements of Children & Families Act (Edn TOM & CYPWB) & Education TOM/CYPWB Model & Personal Budgets (Education TOM/C+F Act)	Improved customer experience			
Start date	2013-14		Implementation of legislative requirements including assessment framework, Ed, Health & Care Plan, development of the local offer, preparation for adulthood pathways, secure web portal, personal budgets for those families that want them. Related to SCIS Programme. Addressing new statutory duty for age 19-25. Develop plan and manage process within available funding streams. Develop		4	3	12
Pagdate	2019-20	Project Details:	and deliver the Education TOM & CYPWB Model across CSF Services, Including implementation of MOSAIC phases 1 & 2. Progress further rollout of Personal Budgets for families of children subject to education, health and care plans (ex SEN Statements). Work with SENDIS service to maintain focus of encouraging Personal Budgets for SEN travel assistance and support implementation of next phase of PBs for Short Breaks services.				
O Pro	oject 4	Project Title:	Development of Adolescent offer including My Futures (NEET's) & linked provision	Improved customer experience			
Start date	2013-14	Project Details:	Development of Melbury College and commissioning of AltEd provision. Including addressing new		3	2	6
End date	2018-19	·	statutory duty for age 19-25. Develop plan and manage process within available funding streams.				
Pro	oject 5	Project Title:	Youth transformation phases 3 & 4 (Edn TOM)	Improved efficiency (savings)			
Start date	2013-14	Project Details:	Implementation of new funding models for Phipps Bridge & Pollards Hill. Expaning community partnerships to achive a more self funding community model in each locality. The plan for each area		4	3	12
End date	2017-18	,	will evolve from these partnerships.				
Pro	Project 6 Project Title: Implementation of Secondary & Special School (SEN) Places Strategy (Education)		Implementation of Secondary & Special School (SEN) Places Strategy (EducationTOM)	Infrastructure renewal			
Start date	2015-16		Continue liaison with Education Funding Agency and Harris Federation to deliver a new secondary (Free) school in the Wimbledon area. Implement expansion of 2/3 secondary schools in east of the borough to achieve everall additional places peopled. Undertake statutory processes and		4	2	8
End date	2018-2019	Project Details:	borough to achieve overall additional places needed. Undertake statutory processes and procure/plan/deliver construction contracts. Develop overall strategy for provision of sufficient and suitable SEN places in Merton; undertake capital bidding and procure/plan/deliver construction contracts.				

Community & Housing

Adult Social Care is a statutory service, underpinned by several pieces of legislation, whereby the
council has a duty to provide or commission support, based on an assessment of need for people
over the age of 18. People who are in need /at risk due to disability or illness. Once a need has

Adult Social Care Cllr Tobin Byers:Cabinet Member for Adult Social Care Enter a brief description of your main activities and objectives below

been defined, there is a duty to meet it.

There are eligibility criteria to define need and to keep this in line with resources as far as possible.

Our approach to redesign the service and find savings is based on a model for using resources. This means maintaining some focussed investment in prevention and recovery in order to limit spend on long term support. Where long term support is needed, we do this in a person centred way which encourages maximum independence, minimises processes if they don't add value for customers or taxpayers, to work in partnership to achieve these goals, and to enable and encourage everyone to contribute to their own or others' support alongside what is funded by the

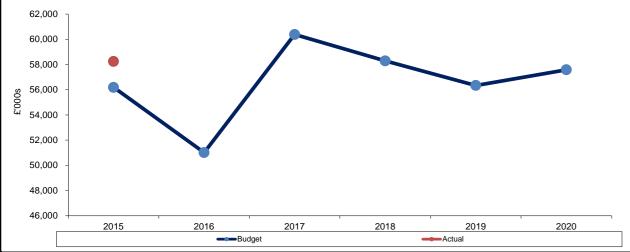
Looking ahead there is a key national policy challenge to incorporate in our redesign, namely the integration with health services.

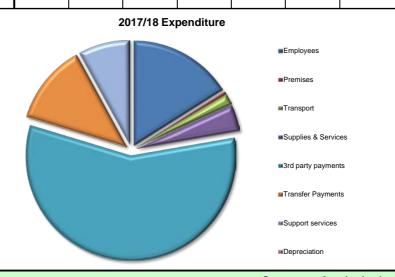
		Planning Assum	nptions				The Corporate strategies your
Anticipated demand	2015/16	2016/17	2017/18	2018/19	2019/20	2020/21	service contributes to
No. of people requiring services	3331	3307	3278	3252	3191	3170	Health & Wellbeing Strategy
People aged 85-89	407	375	358	335	315	293	
People aged 95+	221	195	190	185	180	175	
No. of people aged 65+ with dementia	385	395	407	419	431	448	
Anticipated non financial resources	2015/16	2016/17	2017/18	2018/19	2019/20	2020/21	
Staff (FTE)	383.53	335.26	324.5	313.5	313.5	313.5	

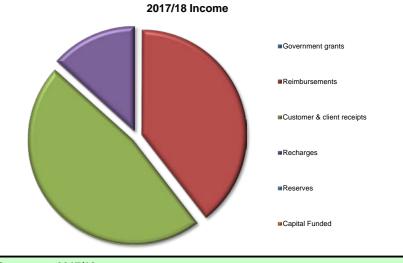
Performance indicator	Actual P	Actual Performance (A) Performance Target (T) Proposed Target (T)						Reporting cycle	Indicator type	Main impact if indicator not
renormance mulcator	2015/16(A)	2016/17(T)	2017/18(P)	2018/19(P)	2019/20(P)	2020/21(P)	Polarity	Reporting cycle	Indicator type	met
No of carers receiving a service	967	996	1000	1010	1020	1040	High	Monthly	Business critical	Breach statutory duty
% Older people still at home following Reablement	81.5%	73.2	78.8	78.8	78.8	78.8	High	Annual	Outcome	Increased costs
% People receiving 'long term' Community Services	80%	72	72	72	72	72	High	Monthly	Business critical	Increased costs
% People with 'long term' services receiving Self-Directed	98%	95	95	95	95	95	High	Monthly	Unit cost	Government intervention
The rate of Delayed Transfers of care from hospital (both NHS and Merton)	8.4	5	7	7	7	7	Low	Monthly	Business critical	Increased costs

DEPARTMENTAL BUDGET AND RESOURCES											
Revenue £'000s	Final Budget 2015/16	Actual 2015/16	Budget 2016/17	Forecast Variance 2016/17 P7	Budget 2017/18	Budget 2018/19	Budget 2019/20	Budget 2020/21			
Expenditure	78,971	82,371	73,925	8,215	82,562	80,470	78,520	79,764			
Employees	14,824	14,916	12,948	1,058	13,252	12,013	12,125	12,237			
Premises	370	297	363	-30	352	357	362	367			
Transport	1,439	1,397	1,406	31	1,441	1,462	1,483	1,504			
Supplies & Services	4,206	2,784	3,976	-1,005	3,344	2,154	2,213	2,274			
3rd party payments	41,655	45,456	38,927	8,156	47,381	47,241	44,644	45,239			
Transfer Payments	9,551	9,490	9,763	5	10,213	10,664	11,114	11,564			
Support services	6,850	7,956	6,466	0	6,501	6,501	6,501	6,501			
Deprec <u>iatio</u> n	76	76	76	0	78	78	78	78			
Revenue £'000s	Final Budget 2015/16	Actual 2015/16	Budget 2016/17	Variance 2016/17 P7	Budget 2017/18	Budget 2018/19	Budget 2019/20	Budget 2020/21			
Incon(C)	22,782	24,124	22,908	-91	22,181	22,181	22,181	22,181			
Government grants	1,059	1,317	882	-315	17	17	17	17			
Reimbursements	8,275	10,144	8,613	-1,095	8,751	8,751	8,751	8,751			
Customer & client receipts	10,327	9,058	10,453	1,319	10,453	10,453	10,453	10,453			
Recharges	3,121	3,606	2,960	0	2,960	2,960	2,960	2,960			
Reserve	0	0	0	0	0	0	0	0			
Capital Funded	0	0	0	0	0	0	0	0			
Council Funded Net Budget	56,189	58,247	51,017	8,124	60,381	58,289	56,339	57,583			

Capital Budget £'000s	Final Budget 2015/16	Actual 2015/16	Budget 2016/17	Variance 2016/17 P7	Budget 2017/18	Budget 2018/19	Budget 2019/20	Budget 2020/21
T Schemes		2	132	0				
The Gables Mitcham		591						
	0	593	132	0	0	0	0	0







Summary of major budget etc. changes ~ 2017/18

Growth for Concessionary fares increase - £0.450m

Growth in Placement budget - £ 9.3m

Total Savings - £2.248m (CH1,CH2,,CH3,CH35,CH36,CH37,CH38,CH52&CH53 & CH57)

Growth for Concessionary fares increase - £0.450m Growth in Placement budget - £0.252m.

Total Savings - £2.988m (CH20,CH36,CH39,CH54&CH55 & CH57 - a further £918k to be identified)

2019/20

Growth for Concessionary fares increase - £0.450m Reduction of growth in placement budget - £2.8m

2020/21

Growth for Concessionary fares increase - £0.450m

			DETAILS OF MAJOR PROJECTS (INCLUDING PROCUREMENT Adult Social (
			PROJECT DESCRIPTION	MAJOR PROJECTS BENEFITS	Likelihood	Risk	Score
Pr	roject 1	Project Title:	Home Care re-commissioning	Improved effectiveness	<u> </u>	Impuot	55515
Start date	01/04/2017	Project Details:	Implementation of new Home Care model post tender. The contract will have two tiers. Tier 1 will be for 3 prime providers who will be our core partners. Tier 2 will be small local and specialist providers		3	3	9
End date	31/03/2018	,	who will provide back-up supply or meet nche requirements.				
Pr	roject 2	Project Title:	Supporting People re-commissioning	Improved efficiency (savings)			
Start date	01/04/2017	Project Details:	Re-commissioning of SP contracts due to expire in November 2017 with the aim of supportign the council's homelessness prevention duties and financial plans.		4	2	8
End date	01/11/2017		council's nomelessness prevention duties and imancial plans.				
Pr	roject 3	Project Title:	Assessment & Care Management Processes	Improved effectiveness			
Start date	01/04/2017	Project Details:	Continue the review, redesign and delivery of a plan to ensure that all assessment and care management processes including those related to safeguarding, the Mental Capacity Act and DOLS are efficient, effective, consistently promote independence and adequately resourced.		3	3	9
End date	31/12/2017		are emolent, enective, consistently promote independence and adequately resourced.				
Pr	roject 4	Project Title:	scis	Improved effectiveness			
Start date	01/04/2017	Project Details:	Ensure that the new Core Logic Mosaic social care information system (SCIS) is fit for purpose for the foreseeable future. Achieve this by ensuring that processes, data quality and outcomes are kept		3	2	6
End date	31/03/2018		under constant review.				
Pr	roject 5	Project Title:	Transitions	Improved customer experience			
Start date	Undertake and implement a review		Undertake and implement a review of the transitions pathway to ensure that the transition to adulthood is planned in a timely manner with the service user and their family, that upcoming	3	2	6	
End date	30/09/2017	•	transitions are reflected in the commissioning and financial plans.				
Pr	roject 6	Project Title:	Early intervention	Improved customer experience			
Start date	01/04/2017	Project Details:	Develop a refreshed early intervention strategy that builds on the existing hub service models		2	2	4
End date	30/09/2017	·					
Pr	roject 7	Project Title:	Business Development	Improved effectiveness			
Start date	01/04/2017	Project Details:	Develop and implement business plans to expand the provision of alternatives to traditional care, such as telecare, shard lives, supported living and short term interventions.		2	2	4
End date	31/03/2018		and the second of the second o				
Pr	roject 8	Project Title:	Information, access & advice	Improved efficiency (savings)			
Start date	01/04/2017	Project Details:	Develop the offer through Merton Link and the voluntary sector to provide earlier advice, self service		3	2	6
End date	31/03/2018	r roject Betane.	and referral to non-statutory interventions.				
Pr	roject 9	Project Title:	Integration	Improved effectiveness			
Start date	- co-location with CLCH and MCCG			3	2	6	
End date	30/06/2017	Project Details:	- embedding joint working with CLCH - developing joint commissioning approach with MCCG				
Pro	oject 10	Project Title:	Bed based care	Improved effectiveness			
Start date	01/04/2017	Project Details:	Develop a commissioning strategy for bed based care, working with the sector, health and		4	3	12
End date	31/03/2018		neighbouring authorities to develop a sustainable offer and range of solutions.				

Enter a brief description of your main activities and objectives below
To fulfil statutory housing functions to prevent homelessness and avoid the use of temporary
accommodation.

Housing Needs and Enabling Services Cllr Martin Whelton: Cabinet Member for Regeneration, Environment & Housing

To plan services in response to changes in national policies and in the housing market, and to develop innovative projects or models of delivery that maximise the use of resources and deliver services that minimise costs to the council.

The purpose of this service is to

- Prevent homelessness in accordance with statutory housing law
- Provide homes to people in housing need
- Plan for the future delivery of housing via general conformity with the London Housing Strategy
- Formulate and deliver statutory housing strategies for the borough
- Maintain the housing register and choice based lettings process and nominate households to vacant housing association homes
- Maximise supply of affordable homes with registered providers and private landlords
 Provide care and housing support to vulnerable adults
 Relationship management between the council and stock transfer housing associations
 Carry out a statutory duty to enforce Environmental Health (Housing) legislation

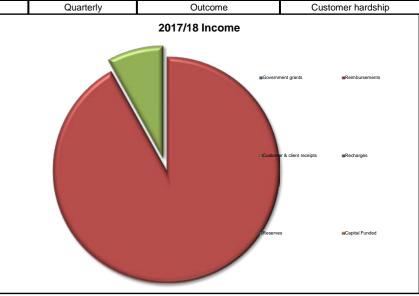
- Provide grant assistance for improvements and adaptations

		Planning Assum	ptions				The Corporate strategies your	
Anticipated demand	2015/16	2016/17	2017/18	2018/19	2019/20	2020/21	service contributes to	
Housing advice, options, private tenants & landlords advice	11000	11000	11000	11000	11000	11000	Homeless Placements Policy (Interim)	
Housing register applicants	8150	8100	9600	10250	10900	11550	Homelessness Strategy	
Housing options casework	1000	1000	1000	1000	1000	1000	Housing Strategy	
Demand for temporary accommodation	380	420	420	435	455	470		
Anticipated non financial resources	2015/16	2016/17	2017/18	2018/19	2019/20	2020/21		
Housing Needs Staff (FTE)	24.5	21.79	19.30	18.30	18.30	18.30		
Environmental Health (Housing)	6.03	5.03	5.03	4.03	4.03	4.03		
TOTALS	30.53	26.82	24.33	22.33	22.33	22.33		
Performance indicator	Actual Performance (A	A) Performance Target (T) Proposed Target (P)	Polarity	Reporting cycle	Indicator type	Main impact if indicator not	

			1							
Performance indicator		erformance (•		<u> </u>	• , ,	Polarity	Reporting cycle	Indicator type	Main impact if indicator not
Performance indicator	2015/16(A)	2016/17(T)	2017/18(P)	18(P) 2018/19(P) 2019/20(P)		2020/21(P)	Polarity	Reporting cycle	indicator type	met
No. of homelessness preventions	561	450	450	450	450	450	High	Monthly	Business critical	Increased costs
No. of households in temporary accommodation	158	225	225	235	250	250	Low	Monthly	Business critical	Increased costs
Highest no. of families in B&B	4	10	10	10	10	10	Low	Monthly	Business critical	Increased costs
Highest no. of adults in B&B	4.75	10	10	10	10	10	Low	Monthly	Business critical	Increased costs
Affordable homes delivered	81	30	70	60	40	50	High	Annual	Outcome	Reputational risk
Social housing lets	353	375	360	350	340	345	High	Quarterly	Outcome	Increased waiting times
Rent deposit - new tenancies	49	50	40	40	40	40	High	Annual	Outcome	Increased waiting times
No. of enforcement/improvement notices	107	55	70	70	60	60	High	Quarterly	Outcome	Reduced enforcement
Number of Disabled Facilities Grants approved	34	60	60	60	60	60	High	Quarterly	Outcome	Customer hardship

DEPARTMENTAL BUDGET AND RESOURCES										
Revenue £'000s	Final Budget 2015/16	Actual 2015/16	Budget 2016/17	Forecast Variance 2016/17 P7	Budget 2017/18	Budget 2018/19	Budget 2019/20	Budget 2020/21		
Expenditure	3,490	4,658	4,207	1,540	4,418	4,408	4,460	4,512		
Employees	1,226	1,156	1,119	-45	1,005	967	991	1,015		
Premises	43	42	39	0	39	40	42	43		
Transport	28	26	28	-3	29	30	30	31		
Supplies & Services	242	604	219	-29	186	190	194	198		
Transfer Payments	1,396	2,278	2,262	637	571	571	571	571		
3rd party payments	304	288	249	980	2,296	2,318	2,340	2,362		
Transfer Payments										
Support services	251	265	292	0	292	292	292	292		
Depreci <u>atio</u> n										
Revenue 1'000s	Final Budget 2015/16	Actual 2015/16	Budget 2016/17	Variance 2016/17 P7	Budget 2017/18	Budget 2018/19	Budget 2019/20	Budget 2020/21		
Incom	1,337	3,028	2,198	-1,051	2,198	2,198	2,198	2,198		
Govern æ nt grants	1,185	2,543	2,000	0	0	0	0	0		
Reimbu <u>rse</u> ments	5	191	20	-806	2,020	2,020	2,020	2,020		
Customer & client receipts	147	294	178	-245	178	178	178	178		
Recharges	0	0	0	0	0	0	0	0		
Reserves	0	0	0	0	0	0	0	0		
Capital Funded	0	0	0	0	0	0	0	0		
Council Funded Net Budget	2,154	1,630	2,009	489	2,220	2,210	2,262	2,314		

2017/18 Expenditure		
	■Employees	
	■ Transport	
	■Transfer Payments	
	mTransfer Payments	
	₩Depreciation	



	-							
Capital Budget £'000s	Final Budget 2015/16	Actual 2015/16	Budget 2016/17	Variance 2016/17 P7	Budget 2017/18	Budget 2018/19	Budget 2019/20	Budget 2020/21
Disabled Facilities Grant		447	1,043	(543)	755	629	280	280
8 Wilton Road		60		0				
Western Road		0	760	0				
			·					
	0	507	1,803	(543)	755	629	280	280

Summary of major budget etc. changes

2017/18

Savings £30k Rationalisation of admin budget (CH9)

Savings -£36k - Deletion of one staffing post ((CH10)

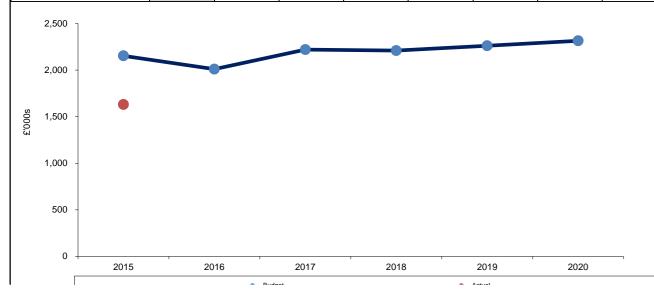
Savings -£100k Further Staff reductions (Any areas of HNES & EHH) (CH43)

Savings £50k - Staff reduction in Housing Services (CH57) - CH57 is a repeat of CH43 and the saving has been double counted. (refer to conversations with Finance and text at back of TOM) This savings will be transferrred to Adult Social Care.

2018/19

Savings -£62k Further Staff reductions (Any areas of HNES & EHH) (CH43)

Savings £118k - Staff reduction in Housing Services (CH57) - CH57 is a repeat of CH43 and the saving has been double counted. (refer to conversations with Finance and text at back of TOM) This savings will be transferrred to Adult Social Care.



2019/20

			DETAILS OF MAJOR PROJECTS (INCLUDING PROCUREMENT) - MAXIMUM OF Housing Needs and Enabling Services				
			PROJECT DESCRIPTION	MAJOR PROJECTS BENEFITS	Likelihood	Risk Impact	Score
Pro	oject 1	Project Title:	Deliver on-line self-assessment tools	Improved effectiveness			
Start date	2016-17	Project Details:	Implement on-line Housing Register pre-application assessment tool.		3	1	3
End date	2017-18						
Pro	oject 2	Project Title:	Homeless Placement Policy	Risk reduction and compliance			
Start date	2016-17	Project Details:	Implement and monitor the Homeless Placement policy		2	2	4
End date	2017-18						
Pro	oject 3	Project Title:	CHMP Regeneration	Improved reputation			
Start date	2014-15	Project Details:	Input to CHMP regeneration with Future Merton.		1	2	2
End date	2018-19	,					
Pro	oject 4	Project Title:	Service re-structure	Improved efficiency (savings)			
Start date	2016-17						
Ctart date	2010-17	Project Details:	Develop plans in 2016/17 to re-structure the service in 2017/18 and 2018/19 in light of the need to continue to provide a service with a reduced workforce.		2	3	6
End date	2018-19		continue to provide a service with a reduced workforce.				
Pro	oject 5	Project Title:	Shared Lives Development	Improved effectiveness			
Sta tt date	2015-16		Explore ways to potentailly develop the Shared Lives range of services, considering the business case				
End date		Project Details:	for any service developments and liaise with the appropriate referring agencies to provide any		3	1	3
End date	2017-18		additional funding where necessary				
Ol Pro	oject 6	Project Title:	Technology Review	Improved effectiveness			
Start date	2016-17				2	1	2
Fred data	2017-18	Project Details:	Work with IT / E&R on re-procurement / replacement of M3PP.			·	_
End date							
Pro	oject 7	Project Title:	Selective Licencing	Improved effectiveness			
Start date	2016-17		Produce a business case to consider selective licencing and/or additional licencing in parts of the borough and progress any actions arising where necessary.(Government is currentlyconsulting on		2	1	2
End date	2017-18	Project Details:	whether or not mandatory licensing of HMOs should be extended to 2 story dwellings. Accordingly it is sensible to await the outcome of governments consultation before emarking upon this project.)				
Pro	oject 8	Project Title:	EDRMS Workflow	Improved effectiveness			
Start date	2015-16		Work with Cornerate to implement EDDMS in Hereing and then undetermediate worldow processes		2	2	4
End date	2016-17	Project Details:	Work with Corporate to implement EDRMS in Housing and then update workflow processes accordingly		2	2	7
		Duning at Title		language de (ficience (continue)			
	oject 9	Project Title:		Improved efficiency (savings)			
Start date		Project Details:					0
End date		Froject Details:					
Pro	ject 10	Project Title:		Select one major benefit			
	•	2,222		y			
Start date		Project Details:					0
End date							
							<u></u>

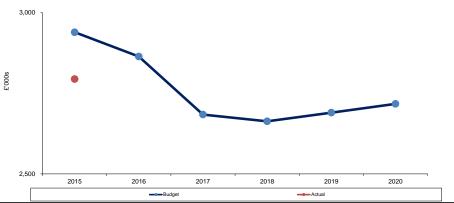
Libraries				Pla	nning Assum	ptions					The Corporate strategies your		
Cllr Nick Draper: Cabinet Member for Community & Culture	Anticipated demand	201	2015/16		6/17	2017/18		2018/19	2019/20	2020/21	service contributes to		
Enter a brief description of your main activities and objectives below	Active users	55	55,000		5,000 56,0		56,000		000	56,000	56,000	56,000	Customer Contact Strategy
The purpose of the service is to provide a 'comprehensive and efficient' library service, addressing the	Stock issues		1,000,000		,000	950	,000	900,000	900,000	900,000			
'needs of adults and children' according to the Public Libraries and Museums Act 1964.	Registered members	135	5,000	135	,000	135	,000	135,000	135,000	135,000			
	Visitor figures	1,20	0,000	1,20	0,000	1,21	0,000	1,210,000	1,210,000	1,210,000			
Local authorities have a statutory duty to make provision for a library service but may decide on how this is delivered.	Anticipated non financial resources	201	5/16	201	6/17	201	7/18	2018/19	2019/20	2020/21			
tills is delivered.	Staff (FTE)	45	5.71	43.71		33.62		33.62	33.62	33.62			
Certain aspects of the service must be provided for free:	Accommodation (Libraries)	7		7		7		7	7	7			
Free lending of books	Equipment (PC's)	144		14	144		44	144	144	144			
Free access to information Free library membership													
Free library membership	Performance indicator	Actual Performance (A) performance target (T) Proposed Target (P)					arget (P)	Polarity	Reporting cycle	Indicator type	Main impact if indicator not		
The Library Service aims to provide a modern, high quality and cost effective service that is	r criormance maleator	2015/16(T)	2016/17(T)	2017/18(P)	2018/19(P)	2019/20(P)	2020/21(P)	lolarity	reporting cycle	indicator type	met		
responsive to the needs of customers. Our vision is to remain the most efficient library service in	Number of visitors accessing the library service online	232472	200,000	210,000	220,000	230,000	230,000	High	Monthly	Quality	Reduced uptake of service		
London whilst continuing to achieve some of the highest customer satisfaction levels.	Active users - peoples network terminal	65269	56,000	56,000	56,000	56,000	56,000	High	Monthly	Outcome	Reduced uptake of service		
	% self service usage for stock transactions	96	96	97	97	97	98	High	Monthly	Business critical	Increased costs		
	Active volunteers in libraries	337	210	220	230	230	230	High	Monthly	Business critical	Reduced service delivery		
	Maintain Income	361,000	£316,000	£346,000	£346,000	£346,000	£346,000	High	Monthly	Unit cost	Increased costs		
								High	Monthly	Quality	Reduced service delivery		

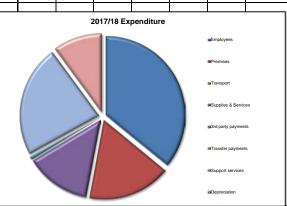
n/a

% customer satisfaction (ARS)

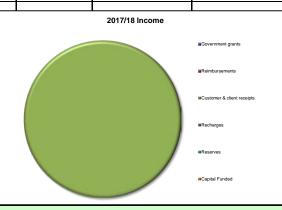
		DEPARTM	ENTAL BUDGE	T AND RESOU	RCES			
Revenue £'000s	Final Budget 2015/16	Actual 2015/16	Budget 2016/17	Forecast Variance 2016/17 P7	Budget 2017/18	Budget 2018/19	Budget 2019/20	Budget 2020/21
Expenditure	3,296	3,190	3,221	-138	2,993	2,972	2,999	3,026
Employees	1,350	1,265	1,348	-48	1,076	1,041	1,054	1,067
Premises	399	406	403	-46	507	515	523	531
Transport	4	5	4	0	4	4	4	4
Supplies & Services	508	454	449	-43	399	404	409	414
3rd party payments	37	30	27	-1	18	19	20	21
Transfer payments			0	0	0	0	0	0
Support services	696	727	688	0	688	688	688	688
Depreciatio	303	303	303	0	301	301	301	301
Revenue 🚳s	Final Budget 2015/16	Actual 2015/16	Budget 2016/17	Variance 2016/17 P7	Budget 2017/18	Budget 2018/19	Budget 2019/20	Budget 2020/21
Income (D	357	396	357	-25	309	309	309	309
Government grants	0	0	0	0	0	0	0	0
Reimbursements	41	34	41	0	0	0	0	0
Customer & client receipts	316	361	316	-25	309	309	309	309
Recharges O	0	0	0	0	0	0	0.	0
Reserves ()	0	0	0	0	0	0	0	0
Capital Funded	0	0	0	0	0	0	0	0
Council Funded Net Budget	2,939	2,794	2,864	(163)	2,684	2,663	2,690	2,717
Capital Budget £'000s	Final Budget 2015/16	Actual 2015/16	Budget 2016/17	Variance 2016/17 P7	Budget 2017/18	Budget 2018/19	Budget 2019/20	Budget 2020/21

2,939	2,794	2,864	(163)	2,684	2,663	2,690	2,717
Final Budget 2015/16	Actual 2015/16	Budget 2016/17	Variance 2016/17 P7	Budget 2017/18	Budget 2018/19	Budget 2019/20	Budget 2020/21
				200			
	255	95	0				350
				200			
				100			
0	255	95	0	500	0	0	350
	Final Budget	Final Budget 2015/16 Actual 2015/16 255	Final Budget Actual Budget 2015/16 2015/16 2016/17 255 95	Final Budget 2015/16	Final Budget	Final Budget	Final Budget 2015/16





78



Perception

Reduced customer service

Annual

Summary of major budget etc. changes 2017/18

78

Savings - Introduce self-serve libraries at off peak times - £90k Savings - Staffing - £38k Savings - Additional staff savings - £62k Savings - Reduction in ICT contracts - £40k

2018/19

Savings - Letting of space for coffee shop franchise in libraries - £30k

2019/20

			DETAILS OF MAJOR PROJECTS (INCLUDING PROCUREMENT) - MAXIMUM OF Libraries	TO OVER THE FOOR TEAR FERIOD			
			PROJECT DESCRIPTION	MAJOR PROJECTS BENEFITS	Likelihood	Risk Impact	Score
Pro	oject 1	Project Title:	Partnership development	Improved customer experience	Likeliilood	Шрасс	Score
Start date	2015-16	Project Details	Continue to develop partnership approach to delivering services in libraries. Increase health partnerships along with developing projects such as Merton Arts Space and the integration of adult education services.		2	1	2
End date	2017-18						
Pro	oject 2 	Project Title:	Heritage Strategy	Improved effectiveness			
Start date	2015-16	Project Details	Promote the Heritage Strategy and increase community participation in heritage activities. Continue to draw in external funding and improve income streams.		3	1	3
End date	2019-20						
Pro	oject 3	Project Title:	Stock efficiency program	Improved efficiency (savings)			
Start date	2015-16	Project Details	Continue to deliver efficiencies in the way that stock is managed. Deliver media fund savings and consolidate team structure. Maximise usage of e-resources.		3	1	3
End date	2017-18						
Pro	oject 4	Project Title:	Children & Young People's projects	Improved customer experience			
Start date	2013-14	Project Details	Continue to deliver the Schools and Libraries Membership scheme for primary school children and promote reading through a variety of projects. Rollout the Schools and Libraries Membership scheme		3	1	3
End date	2017-18		to high schools.				
Pro	oject 5	Project Title:	Customer consultation, marketing and promotion	Improved customer experience			
Sta ti date	2016-17	Project Details	Undertake a new customer survey to gain user views and consult on any significant changes to service delivery. Continue to develop e-marketing services and undertake promotional activities such		2	1	2
End date	2020-21		as Library Connect.				
	oject 6	Project Title:	Frontline Transformation	Improved efficiency (savings)			
Start date	2016-17	Project Details	Implement agreed savings through the consolidation of staffing and the implementation of self-service libraries at off peak times in branch libraries.		3	2	6
End date	2017-18						
Pro	oject 7	Project Title:	Assisted digital support	Improved customer experience			
Start date	2013-14	Project Details	Increase volunteer numbers and skills in supporting customers with more complex IT needs. Support national initiatives to improve literacy and support the Customer Contact project.		2	1	2
End date	2016-17		, and supplied the supplied to				
Pro	oject 8	Project Title:	Security services contract	Improved efficiency (savings)			
Start date	2015-16	Project Details	On-going monitoring of performance. Develop security guard services to play a more active role in		3	2	6
End date	2018-19	,	service transformation and to support with new lone working arrangements.				
Pro	oject 9	Project Title:	Library redevelopments	Improved customer experience			
Start date	2015-16	Project Details	Open the new Colliers Wood Library and maximise the use of space in existing libraries.		3	2	6
End date							
Pro	oject 10	Project Title:	London Libraries Consortium	Improved efficiency (savings)			
Start date	2015-16	Project Details	Implement actions in the LLC Strategy and procure a new library management system.		3	2	6
Projects	2018-19	,					

Cllr Caroline Cooper	erton Adult Education -Marbiah Cabinet Me Service Providers: outh Thames College Groundwork London	mber for Education		wellbeing of sophisticate	The London Borough of Merton is committed to providing high quality and sustainable adult learning in order to improve the social, economic, health and wellbeing of our residents. The service is delivered through a commissioning model, contracting services to the best providers in the field and by developin sophisticated evidence based approaches to what we deliver. The service will continue to provide popular courses whilst expanding provision for families and enhancing our range of maths, English and employability courses.										
				Planning Assu	mptions						The Corporate strategies the				
Anticipated demand	d	2015/16		2016/17 2017/18			2018/19 2019/20		2020/21	service contributes to					
Total number of learne	ers	3129		32	285	32	85	3285	3285	3285	Culture and Sport Framework				
Number of accredited lea	rners	1397		14	167	14	67	1467	1467	1467	Employment and Skills Action Plan				
Total number of enrolme	ents	4256		39	964	39	64	3964	3964	3964	Medium term Financial Strategy				
										Special Educational Needs and Disabilities Strategy					
Anticipated non financial re	esources	2015/16		201	6/17	201	7/18	2018/19	2019/20	2020/21					
Staff (Commissioning Te		28.26		3.	.55	3.		3.66	3.66	3.66					
Staff (LDD Curriculum mai	o ,	0			1	1		1	1	1					
South Thames Colleg								resources to provide serv							
Groundwork London							Sufficient	resources to provide serv	ice						
Performance indicate	or	2015/16(T)	2016/17(T)) & Provisional 2017/18(P)	Performance 2018/19(P)	Targets (P) 2019/20(P)	2020/21(P)	Polarity	Reporting cycle	Indicator type	Main impact if indicator not met				
Number of enrolments per	annum	20.07.0(.)	2010/11(1)	3964	3964	3964	3964	High	Quarterly	Outcome	Reduced uptake of service				
Number of new learners per annum (not registered				50%	45%	40%	40%	High	Quarterly	Outcome	Reduced uptake of service				
Number of completers (% retention	rate per annum)			93%	94%	95%	95%	High	Annual	Outcome	Reduced service delivery				
overall success rate of accredited co				85%	86%	88%	90%	High	Annual	Outcome	Reduced uptake of service				
% of end of course evaluations where teachin good or above	g and learning is rated as			95%	95%	95%	95%	High	Annual	Perception	Reduced service delivery				
% of enrolments from deprive	ed wards			27%	30%	32%	35%	High	Quarterly	Quality	Reduced uptake of service				
Average cost per learn	ner			£247	£247	£247	£247	Low	Annual	Unit cost	Reduced uptake of service				
	Financial Inform	nation						Additional	Expenditure Information	tion					
Revenue	Budget	Budget	Budget	Budget											
Expenditure	2017/18 1,256	2018/19 1,266	2019/20 1,271	2020/21 1,312	1										
Contractor's Fee	985	990	995	1,014	1										
Employees (Commissioning Team)	182	185	183	203	1										
Employees (LDD Curriculum Manager) Other Costs	45 44	45 46	45 48	45 50	1										
	Budget	Budget	8 Budget	Budget	1										
Revenue	2017/18	2017/18	2017/18	2017/18	1										
Income	1,380	1,380	1,380	1,380	1										
Adult Education Block Grant	1,346	1,346	1,346	1,346	1										
Adult Apprenticeships Grant Other Income	27	27 7	27	27 7	1										
Capital Expenditure	Budget 2017/18	Budget 2017/18	Budget 2017/18												

Description of main activities and objectives

Commissioned Service

			DETAILS OF MAJOR PI				
			Merton Adult Edu	cation	•	Diele	
			PROJECT DESCRIPTION	MAJOR PROJECTS BENEFITS	Likelihood	Risk Impact	Score
Pro	oject 1	Project Title:	Improve Ofsted status	Improved effectiveness			000.0
Start date	2016/17	Project Details:	Implement agreed actions in Post Ofsted Improvement Action Plan (PIAP) ready for re-inspection with		3	2	6
End date	2018/19	ŕ	the view to achieving a 'Good' status				
Pro	oject 2	Project Title:	Embed employability, maths and English strands in courses where applicable	Economic outcomes			
Start date			Embed key threads around employability, maths and English into courses delivered by new providers.		2	1	2
End date	2018/19	8/19					
Pro	oject 3	Project Title:	Launch new apprenticeship scheme	Economic outcomes			
Start date	2016/17	Project Details:	Procure an organisation to increase apprenticeship numbers in the borough.		2	1	2
End date	2017/18	ŕ					
Pro	oject 4	Project Title:	Expand provision in deprived areas of the borough and / or amongst deprived communities	Improved effectiveness			
Start date	2016/17	Project Details:	Deliver a range of community and family learning initiatives in the broough to increase take up and		3	1	3
End date	2018/19	ŕ	proactively market services to residents with the greatest needs.				
Pro	oject 5	Project Title:	Embed new evidence base and overhaul course provision	Improved customer experience			
Start date	2017/18	Project Details:	Make more effective usage of learner and community data to inform the future commissioning of adult		2	1	2
En Q late	2018/19	,	learning courses whilst retaining a healthy breadth of provision.				
→ Pro	oject 6	Project Title:	Embed new commissioning arrangements across all services	Improved effectiveness			
Start date	2016/17	Project Details:	Undertake regular contract reviews and identify improvement plans to embed and improve the quality		3	2	6
End date 2019/20 of the new adult learning services							

Cllr Tobin Byers:Cabinet Member for Adult Social Care											
Enter a brief description of your main activities and objectives below	Enter a brief description of your main activities and objectives below										
Public Health services currently comprise: Services to improve health and wellbeing that are the commissioning responsibility of PH ir (including the following mandatory services: sexual health, NHS health checks, Healthy Cl 5 services, National Child Measurement Programme) Commissioning support function to the CCG (mandatory)and council; Health protection oversight function (mandatory) Health intelligence including JSNA (mandatory)											

Public Health

Our vision for public health in Merton over the next five years is to:

- Protect and improve physical and mental health outcomes for the whole population in Merton throughout the life course, and reduce health inequalities, especially between the West and East of the borough, within the shrinking financial envelope available.
- Fulfil our statutory PH duties.
- Contribute to Merton becoming London's best council in 2020

Our strategic objectives are:

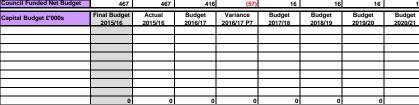
Objective 1: Service transformation - Deliver East Merton Model of Health and Wellbeing and Wilson health and community campus as blueprint for borough-wide health and care transformation

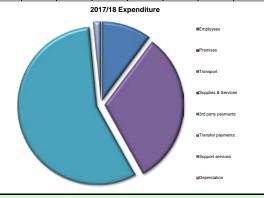
Objective 2: Embedding health & wellbeing into council business - Embed health and wellbeing as relevant outcome across the whole council business (and partners) including establishing health as marker for good government and as investment rather than expenditure, integral to 2020 vision of best London council

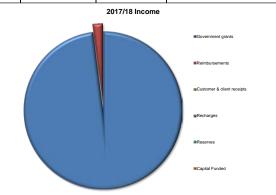
Objective 3: Strengthening commissioning and commissioning support – Develop public health strategic commissioning (end-to-end) & public health support to commissioning for health and wellbeing outcomes using a range of specific purposefully chosen collaborative commissioning approaches for development and delivery of integrated service models

			Pla	nning Assur	nptions					The Corporate strategies your
Anticipated demand	201	5/16	201	6/17	201	7/18	2018/19	2019/20	2020/21	service contributes to
Sexual health	20	,554	20,	913	21,	645	22,403	23.187	TBC	Sexual Health Strategy
Drugs & alcohol	452 Drugs	253 Alcohol	467 Drugs/	280 Alcohol	400 drugs/	340 alcohol	TBC	TBC	TBC	Health & Wellbeing Strategy
Support to CCG	40% of PH	staff capacity	40% of PH s	staff capacity	40% of PH staff capacity		40% of PH staff capacity	40% of PH staff capacity	TBC	
NHS Health Checks	62	211	63	300	3,0	000	3,100	3,200		
National Child Measurement Programme				Reception Cohort : 2,655 Year 6 Cohort: 2,068		ohort : 2,700 hort: 2,125	Reception Cohort : 2,745 Year 6 Cohort: 2,182	TBC		
NHS Smoking Cessation	11	168	10	000	Т	вс	TBC	TBC		
Health Visiting New Birth Visits: estimated new births	32	237	31	170	31	104	3037	2971		
Anticipated non financial resources	201	5/16	201	6/17	201	7/18	2018/19	2019/20	2020/21	
Staff (FTE)	14	.77	15	.43	3 16.56		TBC	TBC	TBC	
Staff (Trainees)		1		2		2	TBC	TBC	TBC	
Performance indicator			e (A) Performance Target (1				Polarity	Reporting cycle	Indicator type	Main impact if indicator not m
renormance indicator	2015/16(A) 2016/17(T) 2017/18(F		2017/18(P)	2018/19(P)	2019/20(P)	2020/21(P)	•		••	want impact it indicator not in
Chlamydia diagnosis	N/a	1,977	2,046	2,118	2,192		High	Quarterly	Output	
Late diagnosis of HIV rate	38.5%	42%	38%	36%	35%		Low	Annual	Outcome	Failure to meet PHOF target
Successful completion of drug treatment (opiates)	N/a	56.2%	9.5%	TBC	TBC			Quarterly	Outcome	
Signed Memo Of Understanding (MOU) with MCCG	Yes	Yes	Yes	Yes	Yes			Annual	Business critical	Breach statutory duty
% NHS health checks uptake of those offered service	44.7%	50%	50%	52%	54%		High	Quarterly	Output	
% excess weight in children age 10 - 11 years	N/a	35.6%	35.7%	TBC	TBC		Low	Annual	Outcome	Increase prevalence of long tern conditions
Successful completion of alcohol treatment	N/a	TBC	60%	TBC	TBC		High	Quarterly	Outcome	Conditions
Health Visiting – Percentage of New Birth Reviews within 14 days of birth			90%	90%	High	Monthly	Outcome	Poor childhood outcomes		
% of participation in National Child Measurement Programme (Sep - Aug)	N/a	95%	95%	95%	95%	95%	High	Annual	Outcome	Breach statutory duty

DEPARTMENTAL BUDGET AN	ID RESOURCES							
Revenue £'000s	Final Budget 2015/16	Actual 2015/16	Budget 2016/17	Forecast Variance 2016/17 P7	Budget 2017/18	Budget 2018/19	Budget 2019/20	Budget 2020/21
Eug enditure	11,536	10,926	11,897	36	10,964	10,964	10,964	10,964
ployees	1,133	1,044	1,090	-23	1,117	1,117	1,117	1,117
Pemises	2	1	2	-1	2	2	2	2
Tansport	2	2	2	1	2	2	2	2
Sipplies & Services	5,019	4,544	3,750	300	3,476	3,476	3,476	3,476
and party payments	5,208	5,156	6,886	-241	6,200	6,200	6,200	6,200
ansfer payments	0	0	0	0	0	0	0	0
Support services	172	178	167	0	167	167	167	167
preciation	0	0	0	0	0	0	0	0
enue £'000s	Final Budget 2015/16	Actual 2015/16	Budget 2016/17	Variance 2016/17 P7	Budget 2017/18	Budget 2018/19	Budget 2019/20	Budget 2020/21
income	11,069	10,458	11,481	-93	10,948	10,948	10,948	10,948
Government grants	10,712	10,071	11,181	-15	10,727	10,727	10,727	10,727
Reimbursements	356	388	300	-78	221	221	221	221
Customer & client receipts	0	0	0		0	0	0	
Recharges	0	0	0		0	0	0	
Reserves	0	0	0		0	0	0	
Capital Funded	0	0	0		0	0	0	
Council Funded Net Budget	467	467	416	(57)	16	16	16	16
Capital Budget £'000s	Final Budget	Actual	Budget	Variance	Budget	Budget	Budget	Budget







Summary of major budget etc. changes 2017/18

Funding for PH will continue to be allocated through the ring-fenced grant. Following a national decision to reduce the total PH grant the a 2.5% cut is required in 2017/18. That means the national PH Grant is £10.7m in 2017/18. In addition the Council's medium term financial strategy has committed PH to transfer recurrently £400k to CSF and £600k to C8H. This reduces the budget available for PH to £9.7m.

For 2017/18 there is a total of £870k required savings.

The approach to savings will be to minimise the negative impact from shrinking resources on population health, protection of vulnerable residents and reduction of inequalities, and to avoid savings



For 2018/19 the national grant remains the same and there are no additinal transfer requirements in the MYFS over an above the £1 million (£400k CSF & £600k C&H) . if there is no other change the budget available for PH will be £9.7m.

Q: this was the text from last year -are we expecting additional 2.6% national cut in 18/19?: Dependent on Government grant, exact figures to be confirmed (CSR in Nov 2015 announced: Ring Fence removed; from 2018/19 Recurrent 6.2% savings (2015/16) plus 2.2% in 2016/17 plus 2.5% in 2017/18 plus additional 2.6% in 2018/19)


2019/20

From 2019/20 the national public health grant will end and funding will be via local business rates. Work is underway at national, regional and local levels to understand the implications of this change on the PH budget

change on the PH budget.

2020/21

Public Health budget wil be funded from local business rates.



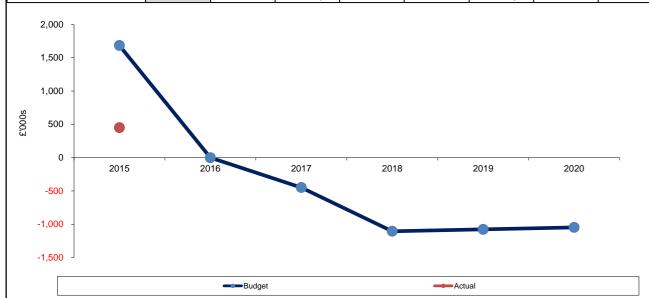
			DETAILS OF MAJOR PROJECTS (INCLUDING PROCUREMENT) - MAXIMUM OF Public Health	F 10 OVER THE FOUR YEAR PERIOD			
			PROJECT DESCRIPTION	MAJOR PROJECTS BENEFITS	Likelihood	Risk Impact	Score
Pro	oject 1	Project Title:	East Merton Model of Health and Wellbeing	Improved effectiveness	Likelinood	шрасс	CCOTC
Start date	2016/17	Project Details:	Public Health, Merton CCG and the East Merton GP Locality are working in partnership to develop and deliver the East Merton Model of Health and Wellbeing and Wilson health and community campus as blueprint for borough-wide health and care transformation. This is a major programme aimed at co-creating a model for East Merton, incorporating design of health and community campus,		3	3	9
End date	2020-21		community engagement,better use of wider public sector estates and development of social investment funding models . PH Lead: Anjan Ghosh				
Pro	oject 2	Project Title:	Embed Health and Wellbeing in all policies programme	Improved effectiveness			
Start date End date	2016-17	Project Details:	Embed health and wellbeing in all policies programme as a relevant outcome across the whole council business (and partners) incl establish health as marker for good government and as investment rather than expenditurework in partnership with HR to deliver Healthy Workplace Programme; engage in growth and regeneration agenda, including optimising health improvement through the planning process. PH lead: Clarissa Larsen		2	2	4
Pro	oject 3	Project Title:	Integrated sexual health services	Improved effectiveness			
Ctort data	2046 47						
Start date	2016-17	Project Details:	Commission on a sub-regional level fully integrated sexual health services, joining up community pharmacy and GP practice level services with Level 2 CaSH services and Level 3 GUM services in a seamless provision. PH Lead: Anjan Ghosh		3	3	9
End date	2016-19						
Pro	oject 4	Project Title:	Redesign of Adult substance misuse treatment services (drugs and alcohol)	Improved effectiveness			
Start date	2015-2016	Project Details:	Commission a redesigned adult substance misuse service based on a preventative and recovery orientated model, that is aligned with mental health services for Merton working in conjunction with		3	3	9
End date	2017-18		CCG. Develop a comprehensive substance misuse prevention framework that encompassess community safety, licensing and regulation. PH Lead: Amanda Killoran				
Pro	oject 5	Project Title:	Redesign of Prevention and Health improvement Services	Improved effectiveness			
Start date	2014-15	Dunia et Dataila	Commission a redesigned integrated lifestyle and NHS Health checks programme as part of taking forward the Merton Prevention Framework. The healthy lifestyle will comprise four related		2	2	4
ව E@date	2017-18	Project Details:	components: outreach and community resilience, a universal digital gateway and offer, stop smoking, and front line training. This is combined with a redesigned NHS Health Checks programme comprising primary and community based elements, underpinned by risk stratification. PH Lead: Amanda Killoran				
	oject 6	Project Title:	Development of integrated Children's Services	Improved effectiveness			
St art date	2016-17	Project Details:	Lead transformation of the Community health services towards a Healthy Child 0-19 years service, embedding health visiting and school nursing locality teams; develop a shared vision and development programme for closer integration Early Years services including 0-19 Healthy Child and		2	3	6
End date	2018-19		Children's Centres, to provide seamless care pathways for children and young people. Develop a CYP joint commissioning function between PH, CSF and MCCG. PH Lead: Julia Groom				
Pro	oject 7	Project Title:	Childhood Obesity Action Plan	Improved effectiveness			
Start date	2016-17	Project Details:	Deliver a whole systems childhood obesity action plan to reduce childhood obesity and health inequalities. This will address the wider social and environmental influences, and include leadership,		2	2	4
End date	2018-19	,,,,,,,,,,,,,,,,,,,,,,,,,,,,,,,,,,,,,,,	the food environment, physical environment, early years and schools as well as community and staff engagement. PH Lead: Julia Groom				
Pro	oject 8	Project Title:	Development of social prescribing	Improved effectiveness	 		
Start date	2016/17		Develop and evaluate a service model for social prescribing in Merton that improves health and wellbeing of patients through providing access to non-medical support that increase self help, self management and social engagement and healthy behaviours, and prevent ill health. Social		2	2	4
End date	2020/21	Project Details:	prescribing is part of the EMMHWB and a major component in the CCG's Primary Care Strategy and the development of the model of multi-speciality community provider, strenghthening relationships between primary care and the voluntory and community sector and services. PH Lead: Amanda Killoran		2	2	4
Pro	oject 9	Project Title:	Joint Strategic Needs Assessment Plus	Improved efficiency (savings)			
Start date	2016-17	Project Details:	Develop a programmatic approach to public health intelligence covering: the JSNA analysis and support to strategy and commissioning decisions through a range of accessible outputs /products; Performance measurement and monitoring in support of continuous improvement of strategies and		2	2	4
End date	2020-21	. Tojoot Botano.	services in achieving outcomes; and Information management including sharing /linkages of data across the council/CCG. PH Lead: Amanda Killoran				
Pro	ject 10	Project Title:	Dementia Friendly Merton Relaunch the Dementia Action Alliance (DAA) in Merton, as the principal vehicle for the development	Improved effectiveness			
Start date	2016-17	Project Details:	of Dementia Friendly Merton. This partnership will have strategic steer from the Dementia Strategy Steering Group. Governance structures and terms of reference will be developed and formalised and		2	2	4
End date	2020-21	.,	an action plan will be developed to roll out the DAA and ensure the sustainabilty of the programme, exploring thefeasiblity of having a designated coordinator or an alternaitve mechanism. PH Lead: Anian Ghosh				

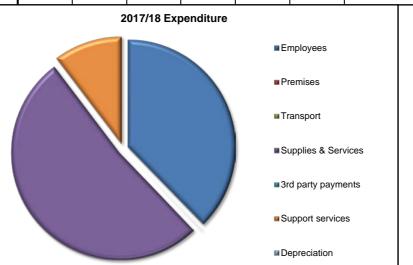
Corporate Services

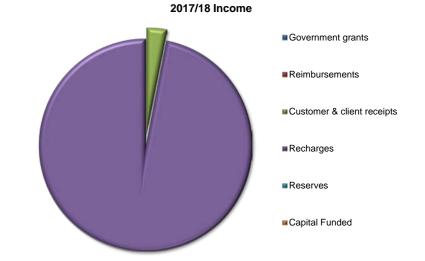
Business Improvement				Pla	nning Assur	nptions					The Corporate strategies your		
Cllr Mark Allison: Deputy Leader & Cabinet Member for Finance	Anticipated demand	201	15/16	201	6/17	201	7/18	2018/19	2019/20	2020/21	service contributes to		
Enter a brief description of your main activities and objectives below	Core service request (days)	40	023	35	555	33	355	3355	3355	1355	Customer Contact Strategy		
	Non Core service requests (days)	16	620	14	50	14	150	1350	1350	1350	IT Strategy and Implementation Plan		
 Operate as a Centre of Excellence for Project and Programme Management (PPM), raising the capacity of the organisation to consistently plan and deliver projects/programmes successfully. 	Support for continuous/business improvement (days)	8	380	8	30	8	80	880	880	880	Information Management Strategy		
- Support DMTs to embed a culture of continuous business improvement within the organisation through the	Project/Programmes	21	FTE	19	FTE	11	FTE	0 FTE	0 FTE	0 FTE			
provision of tools, techniques, advice and support – including but not limited to lean.													
- Manage and deliver adhoc Projects and Programmes of work at the direction of CMT and Merton Improvement Board.	Anticipated non financial resources	201	2015/16		6/17	2017/18		2018/19	2019/20	2020/21			
- Through the Programme Management Office (PMO), ensure that the corporate improvement portfolio is	Staff -Management & Programme Office (FTE)	6.	6.46		6.46		6		1.5	3	3	3	
directed and monitored through DMTs, MIB and CMT so that resources, dependencies, risks and issues are managed effectively and benefits – aligned to organisational objectives (especially LBC 2020) are realised.	Staff - Business Systems Team (FTE)	25		2	23	2	21	21	21	21			
- Ensure change is effectively managed across the organisation and strong change management principles	Staff - Programmes and projects (fixed term)	2	21	2	.0	1	11	6	6	6			
and methodologies are embedded within improvement projects and programmes.													
- Work with businesses and I&T to establish – under the direction of CMT – the strategy for IT, an associated implementation plan and manage its delivery.	Performance indicator	Actual P	Performance	(A) Performa	nce Target (P) Proposed	Target (T)	Polarity	Reporting cycle	Indicator type	Main impact if indicator not		
- Lead and coordinate the Technical Design Authority (TDA), ensuring the organisation takes a coordinated	r criorinance maleator	2015/16(A)	2016/17(T)	2017/18(P)	2018/19(P)	2020/21(P)	2019/20(P)	1 Olarity	reporting cycle	maleator type	met		
and planned approach to systems implementation that complies with and drives agreed corporate strategy, standards and supportability.	Systems availability	99.3%	98%	99%	99%	99%	99%	High	Monthly	Business critical	Reduced service delivery		
- Proactively advise businesses of opportunities to exploit emerging technologies and to leverage existing	% positive and neutral coverage tone	94.75%	92%	92%	92%	92%	92%	High	Monthly	Perception	Reputational risk		
systems investments for improved business efficiency and service.													
- Provide support to the business for operational and maintenance related tasks for applications including upgrades, housekeeping, periodic scheduled tasks and batch processing, thus sustaining business continuity:													
availability, performance, and capability of the systems.		1		1			1 1						

		DEPARTM	IENTAL BUDG	ET AND RESO	JRCES			
Revenue £'000s	Final Budget 2015/16	Actual 2015/16	Budget 2016/17	Forecast Variance 2016/17 P7	Budget 2017/18	Budget 2018/19	Budget 2019/20	Budget 2020/21
Expenditure	4,689	5,021	3,712	165	3,264	2,606	2,635	2,664
Employees	2,933	3,069	2,363	230	1,231	1,229	1,242	1,256
Premises		1	0	0	0	0	0	0
Transport	3	1	3	-3	3	3	3	3
Supplies & Services	1,345	1,440	1,011	-62	1,693	1,039	1,054	1,069
3rd party payments			0	0		0		
Support services	408	508	335	0	335	335	335	335
Depreciation								
Revenue 0000s	Final Budget 2015/16	Actual 2015/16	Budget 2016/17	Variance 2016/17 P7	Budget 2017/18	Budget 2018/19	Budget 2019/20	Budget 2020/21
Income	3,004	4,571	3,713	-356	3,713	3,713	3,713	3,713
Government grants								
Reimbulsements								
Customer & client receipts	164	424	114	(356)	114	114	114	114
Rechar	2,840	4,146	3,599	0	3,599	3,599	3,599	3,599
Reserve								
Capital Funded								
Council Funded Net Budget	1,685	450	(0)	(191)	(449)	(1,107)	(1,078)	(1,049)

Council Funded Net Budget	1,000	430	(0)	(191)	(449)	(1,107)	(1,070)	(1,049)
Capital Budget £'000s	Final Budget 2015/16	Actual 2015/16	Budget 2016/17	Variance 2016/17 P7	Budget 2017/18	Budget 2018/19	Budget 2019/20	Budget 2020/21
Document management system			740	0				
Plan Web/Capita Housing					100	42		
Customer contact programme		99	686	0				
Protective Marking		0	81	0				
Replace Social Care System		191	563	0	426	350		
Electronic Asset Management			21	0	250	75		
Public Protection & Map Info Systems					40	510		
Revenues & Benefits						400		
	0	290	2,090	0	816	1,377	0	0







Summary of major budget etc. changes

2017/18

2018/19

Reorganisation of systems development and support arrangements CS63 £74k. CSD42 Restructure functions, delete 1 AD and other elements of management 170k CS2015-08 Staffing support savings 13k

CS2015-01 Rationalisation of IT systems, removal of support for some systems 3k CS2015-02 Expiration of salary protection 16k

2019/20

			DETAILS OF MAJOR PROJECTS (INCLUDING PROCUREMENT Business Improve				
			PROJECT DESCRIPTION	MAJOR PROJECT BENEFIT	l ilsəlibə ə əl	Risk	Caara
Pro	oject 1	Project Title:	Customer Contact programme	Improved customer experience	Likelihood	Impact	Score
Start date	01/04/2013	Project Details:	Lead and deliver CC programme; to deliver improvements (technology and service redesign) set out in CC Strategy.	The programme is part of the move to a 21st Century organisation, with technology that supports a more comprehensive and cohesive service to customers and recognises the new, modern ways in which they wish to access services. Through channel shift and a reduction in avoidable contact/failure demand we expect the programme to support and enable the achievement of savings and efficiencies within individual services.	2	2	4
Pro	oject 2	Project Title:	Electronic document and records management system	Improved efficiency (savings)			
Start date End date	01/04/2013	Project Details:	Procure and implement a replacement EDRMS to support and enable flexible/remote working and Customer Contact.	EDRMS will enable flexible and remote working, more efficient and cost effective storage and retrieval of documentation.	3	2	6
		5	Out in Country from Country				
Pro	oject 3	Project Title:	Social Care Information System	Improved efficiency (savings)			
Start date End date	01/06/2014	Project Details:	Procure and implement a Social Care Information system to support adults social and children and families integrated care.	A fit for purpose system that supports efficient business practices and care management now and into the future	1	3	3
Pro	oject 4	Project Title:	SCIS Phase 2	Improved efficiency (savings)			
Start date End date	01/06/2017	Project Details:	Expand the new SCIS solution into other business areas and develop integration with EDRMS and Customer Contact solutions.	A fit for purpose system that supports efficient business practices and care management now and into the future	2	3	6
		D : T''	FAMO				
Pro	oject 5	Project Title:	EAMS	Improved efficiency (savings)			
Statt date	01/01/2017	Project Details:	Reprocure and implement the council's Asset Management solution and ensure end-to-end channel shift is achieved.	A fit for purpose system that supports channel shift and end-to-end process improvement	1	2	2
End date	31/06/17						
O) Pro	oject 6	Project Title:	MADI	Improved effectiveness			
Start date End date	01/07/2015	Project Details:	Cleansing and geocoding the council's geospatial data and establishing arrangements for the ongoing maintenance of data.	Customers can access and interact with geospatial data to achieve online reporting.	1	2	2
Pro	oject 7	Project Title:					
Start date	ojeci i	Project Details:					0
End date		Floject Details.					
Pro	oject 8	Project Title:		Select one major benefit			
Start date		Project Details:					0
End date		,					
Pro	oject 9	Project Title:		Select one major benefit			+
Start date	oject 9			Select one major benefit			0
End date		Project Details:					
Pro	ject 10	Project Title:		Select one major benefit			
Start date		Project Details:					0
End date		i rojou Dotaiis.					

	Corp	orate Governar	nce							Plai	ınning Assun	nptions				The Corporate strategies your
Clir Mark	Allison: Deputy			Finance			Anticipate	ed demand	2015/16		16/17	2017/18	2018/19	2019/20	2020/21	service contributes to
	f description of						Resi	dents	211,569	214	4,229	216,806				Information Governance Policy
Corporate Governance is made u					·		Offi	cers	1		1	1				Equality Strategy
<u>Information Governance</u> - managensuring organisational complian							Coun	cillors	60	6	60	60				Risk Management Strategy
maintaining the Publication Schel					"'g		Elec	tions					1		1	Procurement Strategy
<u>Democracy Services</u> - maintains	independent scri	ıtiny function sı	innort to Council	llors and Mayor 8	& encures	An	ticipated non f			201	16/17	2017/18	2018/19	2019/20	2020/21	
council has robust decision making			apport to oddrien	iiois and mayor c	a crisures			(FTE)	39.05	`	. Invest&audit	28.9	28.9	28.9	28.9	
Electoral Services - maintains red	aisters of electors	whilst managin	a the move to in	ndividual electoral	l registration			Election	800		300	800				
administers elections & referendu					rogiotration,		Staff -	Canvas	150	1:	50	150				
									Actual Performance	A\ Dorformon	noo Torgot /T) Proposed Targets (P)				Main immed if in director and
Internal Audit and Investigations-	Merton has join	ed the audit and	I fraud partnersh	ip with its neigh	ouring		Performan	ce indicator				2019/20(P) 2020/21(P)	Polarity	Reporting cycle	Indicator type	Main impact if indicator not met
authoriites. Internal Audit covered covered by SWLFP (South West	t Lóndong Fraud	Partnership) cov	vering Merton, K	lingston, Richmoi	nd, Sutton and	Audit	actions implem	ented by agree		90%	2010/19(1)	2019/20(1) 2020/21(1)	High	Quarterly	Business critical	Increased fraud
wandsworth). They provide indeprocesses and fraud risks including	pendent, objectiv	e appraisal of ris	sk management,	, governance & ir	nternal control	71001		ted against plan	89.83% 90%	90%			High	Quarterly	Business critical	Increased fraud
conflicts of interest. Co-ordinates	the Annual Gove	ernance Stateme	ent. Reviews and	d updates anti fra	aud polices.		Complaints - d		83.11% 90%	85%			High	Monthly	Perception	Reduced customer service
Reports poor practice/weak contr		Ü				(Complaints prog	ressed to stage		9%			High	Quarterly	Perception	Reduced customer service
There is also the shared <u>Legal se</u> Kingston. This serive has its own	ervice with the Lo	ndon Borough o	of Richmond, Wa	ansdworth, Suttto	n and		FOI requests -	dealt with in time	84.33% 90%	85%			High	Monthly	Perception	Reduced customer service
Tringston. This serive has its own	OCTVICE TIATI.					Num	ber of suppleme	ntary agendas i	ssued 23 22	20	18	16 14	Low	Quarterly	Perception	Government intervention
							udsman compla			90%			High	Monthly	Quality	Rework
							sman complaint	<u> </u>		TBC			Low	Quarterly	Perception	Government intervention
						% of F	Ol refusal notic	es not upheld at	review N/A 4%	TBC			Low	Quarterly	Perception	Government intervention
		DEPART	MENTAL BUDG	ET AND RESOL	JRCES					2017/18 Exp	penditure				2017/18 Income	
Revenue £'000s	Final Budget	Actual	Budget	Forecast Variance	Budget	Budget	Budget	Budget		1 —						
	2015/16	2015/16	2016/17	2016/17 P7	2017/18	2018/19	2019/20	2020/21				■Employees				■Government grants
Expenditure	3,828	3,569	3,224	154	3,088	3,107	3,136	3,214		100						_covernment grante
Employees	1,912	1,782			1,189	1,143	1,157	1,171				■Premises				
Premises Transport	7 21	15 14			1 21	1 21	22	1 22								■Reimbursements
Supplies & Services	1,325	1,184			1,110	1,167	1,174				A A	■Transport				
3rd party payments	239	239			460	468	475	483				Transport				■Customer & client receipts
Support services Depreciation	324	335	307		307	307	307	307								
	Final Budget	Actual	Budget	Variance	Budget	Budget	Budget	Budget				■Supplies & Servic	es			= Dasharras
Revenue £'000s	2015/16	2015/16	2016/17	2016/17 P7	2017/18	2018/19	2019/20	2020/21				/				■Recharges
Income() Government grants	2,597 260	2,887 286	1,973	(368) 34.53	1,973	1,973	1,973	1,973				■3rd party payment	s			
Reimburgements	163	284		(127)												■Reserves
Customer & client receipts	288	401		(276)								■Support services				
Recharges Reserve	1,886	1,917	1,973		1,973	1,973	1,973	1,973								■Capital Funded
Capital Di ded												■Depreciation				= Capital I dilucu
Council Funded Net Budget	1,231	682	1,251	(214)	1,115	1,134	1,163	1,241				= Doprodución				
Capital Budget £'000s	Final Budget		Budget	Variance	Budget	Budget	Budget	Budget				Summary	of major budget et	c. changes		
Capital Dauget 2 cocc	2015/16	2015/16	2016/17	2016/17 P7	2017/18	2018/19	2019/20	2020/21				- Cummury	2017/18	or ondrigoo		
									CCD42 Chara FOI and information		na naliau C4	Ol.	2017/10			
									CSD43 Share FOI and information CSD45 Share audit and investigation	ion service	ce policy £4	UK				
									CS2015-13 Shared Investigation							
									CS2015-14 Shared audit service 3	33k						
					0	_	_						2018/19			
	0	0	0	0	0	0	0	0	00D42 Ch FOL: 11 f	0		1014	2010/19			
1,500 ¬									CSD43 Share FOI and Information CS2015-06 Delete auditor post at			IUK				
1,500									CO2013-00 Delete additor post a	iu iees sok						
•																
			<u> </u>													
1,000 -																
so .,,,,,,													2019/20			
00,3									CS2016 -03 Reduction in supplie	s and servic	es £50k					
•																
500 -																
													2020/21			
0																
2015	20	16	2017	2018	,	2019	2020									
		─ Budget			Actu	al										
									<u> </u>							

			DETAILS OF MAJOR PROJECTS (INCLUDING PROCUREMENT) - MAXIMUM OF Corporate Governance	10 OVER THE FOUR YEAR PERIOD			
			PROJECT DESCRIPTION	MAJOR PROJECTS BENEFITS	Litalitand	Risk	0
Pr	oject 1	Project Title:	2013/17 Implement individual electoral registration	Risk reduction and compliance	Likelihood	Impact	Score
Start date End date	01/04/2013	Project Details:	Introduce new system of Individual Electoral Registration by implementing new processes to register residents, whilst undertaking data matching and public awareness strategies to seek to maximise the accuracy and completeness of the register of electors.		3	3	9
Pr	roject 2	Project Title:	2013/17 Administer statutory elections, referendums and ballots.	Risk reduction and compliance			
Start date	01/04/2013	Project Details:	Administer GLA elections in 2016, and European Referendum before the end of 2017, plus Wimbledon BID ballot in 2016, together with any other referendums and ballots that may be required.		3	3	9
End date	31/03/2017		The second of th				
Pr	oject 3	Project Title:	Committee report workflow	Improved effectiveness			
Start date End date	01/06/2014	Project Details:	To improve workflow through implementation of features within new software system. Will enable report authors to submit electronically, receive deadline reminders and get legal and finance comments as well as sign off by Directors and Cabinet Members. 2015/16 rolled out to Cabinet and Council. 2016/17 rollout to other committees.		2	1	2
		Project Title:	Scrutiny Improvement Programme	Improved austomor our evice of			
Pr	oject 4	Project Title:	Scrutiny improvement Programme	Improved customer experience			
Start date End date	01/04/2014 31/03/2018	Project Details:	To continue to improve effectiveness and impact of the scrutiny function and to engage new councillors in scrutiny activities. Programme comprises objectives and actions agreed by the Overvieww and Scrutiny Commission each year when it receives the Annual Member Survey.		2	1	2
Pr	roject 5	Project Title:	Creation of centralised Local Land Charges Register	Improved customer experience			
Sta tt date	01/04/2014	Project Details:	Review of LLC service delivery; dependent on national directive		3	1	3
End date	31/03/2017						
07 Pr	oject 6	Project Title:		Select one major benefit			
Start date End date		Project Details:					0
Pr	roject 7	Project Title:		Select one major benefit			
Start date		Project Details:					0
End date							
Pr Start date	roject 8	Project Title:		Select one major benefit			
End date		Project Details:					0
Pr	oject 9	Project Title:		Select one major benefit			
Start date		Project Details:					0
End date							
Pre	oject 10	Project Title:		Select one major benefit			
Start date		Project Details:					0
End date		·					

		Cus	stomer Service	e								Dia	nning Assur	mntions					The Corporate strategies your
	Clir Mark Al	lison: Deputy I			r Finance			Anticinate	ed demand		2015/16	201			17/18	2018/19	2019/20	2020/21	service contributes to
		escription of y					Re	nefit/Council Ta		ante	16.000		400		4,500	14,000	14,000		Channel migration
En	inci a bilei d	escription or y	our main activ	mes and objec	CLIVES DEIOM		Ве			uiilo					-		, ,	13,000	ŭ
There are 5 core se	onvioso:								ne callers		600,000 90,000	500			0,000	400,000 70,000	375,000	350,000	Customer Contact Strategy Modium term Financial Strategy
There are 5 core se	el vices.								e customers x properties		90,000 83,000	85,	500		-	70,000 85,000	65,000 86,000	60,000	Medium term Financial Strategy
Local Taxation - re									<u> </u>		·				4,000		· ·	86,500	
Housing Benefit - identification and pr			ng housing and	d council tax be	nefit schemes &	š.	An	ticipated non f		ces	2015/16	201			17/18	2018/19	2019/20	2020/21	
Merton Link - first			uncil customer	s & visitors, the	ough either fac	e to face or		Staff	(FTE)		148.3	14	13	1	142	141	139	139	
via telephone - also	o provide Tra	anslation Service	es & Concessi	ionary Travel S	chemes;														
Registrars - respon			hs & deaths, m	narriages & civi	I partnerships, o	citizenship													
ceremonies & natio Bailiffs - collection			a charad cand	oo hotwoon Su	tton & Morton fo	or all areas													
especially council to			a silaleu selvii	Le between Su	ttori & iviertori ic	n an areas		Performan	ce indicator		Actual performance	• •		` .	• , ,	Polarity	Reporting cycle	Indicator type	Main impact if indicator not
Front line service											2015/16(T) 2016/17(T)	` '	. ,	, ,	. ,	•			met
services for univers							% of Merton B			ng & misc debt)		58%	58%	58%	58%	High	Monthly	Outcome	Loss of income
that this new servic due to the uncertain									ates collected ax Collected		97.71% 97.50% 97.49% 97.25%	97.50% 97.25%	97.50% 97.25%	97.50% 97.25%	97.50% 97.25%	High High	Monthly Monthly	Business critical Business critical	Loss of income Loss of income
It is also unclear ho									ct resolution		76.61% 70%	75%	75%	75%	75%	High	Monthly	Perception	Reduced customer service
workload							Event in	come (Marriage		hips etc.)	437,000 415,000	425,000	440,000	450,000	460,000	High	Monthly	Business critical	Loss of income
								of on-line transa	,	,	58% 60%	62%	63%	64%	65%	High	Monthly	Business critical	Reduced customer service
								stomer satisfac			N/A TBC	TBC	TBC	TBC	TBC	High	Monthly	Perception	Reduced uptake of service
								aken to process			9 days 11 days	10 days	9 days	8 days	8 days	Low	Monthly	Business critical	Customer hardship
							Time take	en to process ne	w nousing ben	ent cidiffis	21 days 21 days	16 days	15 days	14 days	14 days	Low	Monthly	Business critical	Customer hardship
			DEDART	MENTAL BURG	SET AND RESO	HDCES					<u> </u>	I		<u> </u>		<u> </u>			l
		<u> </u>	DEPARTI	MEMIAL BUDG		UKUES						2017/18 Ex	penditure					2017/18 Income	· ·
Revenue £'000s		Final Budget	Actual	Budget	Forecast Variance	Budget	Budget	Budget	Budget			-							!
TO VOITUE & UUUS		2015/16	2015/16	2016/17	2016/17 P7	2017/18	2018/19	2019/20	2020/21						■Employees				
Expenditure		9,111	8,462	9,196		9,095	9,122	9,072	9,149						. 9				■Government grants
Employees		5,140	5,158				5,147	5,103							- D				
Premises		30	21	29	0	29	30	30	30						Premises				
Transport		69	70	70	-3	80	81												■Reimbursements
Supplies & Services		1,571	1,315					1,033							Transport				
3rd party payments Transfer Payments		434 81	312 35		-97	431	438	414	420		//-								
Support services		1,785	1,551			2,410	2,410	2,410	2,410						Supplies & Service	ne l			■Customer & client receipts
Depreciation		1,7.00	.,00.	2,0		0	2,	2,	2,			4		_	=Cupplies a cervio				
•		Final Budget	Actual	Budget	Variance	Budget	Budget	Budget	Budget					_					
Revenue £'000s		2015/16	2015/16	2016/17	2016/17 P7	2017/18	2018/19	2019/20	2020/21	1					3rd party payment	s			■Recharges
Incor(C)																			
Incon® Government grants		6,676 1,449	6,690 1,398	6,714 1,232		6,778 1,232	6,778 1,232	6,808 1,232	6,808 1,232			/			Transfer Payment	s			
Reimbonsements		930	1,227	970		970	970	970							•				Reserves
Customer & client rec	ceipts	2,333	2,152					2,323					1						
Recharges		1,964	1,913	2,283		2,283	2,283	2,283	2,283						Support services				
Reser@9 Capita DS unded																			■Capital Funded
Council Funded Net	t Budget	2,435	1,772	2,482	(6)	2,317	2,344	2,264	2,341						Depreciation				
	. Dauget	2,700	1,772	2,402	(0)	2,017	2,044	2,204	2,041										
Capital Budget £'000	10s	Final Budget	Actual	Budget	Variance	Budget	Budget	Budget	Budget						Summary	of major budget etc	change		
Capital Baagot 2 000		2015/16	2015/16	2016/17	2016/17 P7	2017/18	2018/19	2019/20	2020/21						Outilities y	or major badget etc	. onungeo		
																2017/18			
										CS60 Delet	ion of Assistant Direct	or nost £100	lk						
											luce marketing budget			and reduce	designer cos	ts 73k			
										CS2015-04	Increase in registrars'	income 25k				· -			
												2011							
										l									
										l									
					+					l									
		0	0			0	n	n	0							2018/19			
		0	U							CCD40 M	Morton covince 401					_3.07.0			
3,000 ¬										C2D19 My	Merton savings 49k								
3,000																			
2,500 -																			
					_														
2,000																0040/00			
· · · · · · · · · · · · · · · · · · ·																2019/20			
£,000;										CS2016-02	Restructure of Housin	g Benefits s	ection due	to roll out	of Universal C	redit £66k			
1,500 -										CS2016-04	Increase income thro	ugh Registra	ars service	£15K					
											5 Increase income thro								
											6 Merton Link - efficier		:30k						
1,000 -										CS2016 -07	7 Cash Collection Red	uction £30k							
																2020/21			
500 -																			
U +	2015	20	16	2017	2018		2019	2020											
	2010	20		2011	2018			2020											
			B udget			Actu	ual												

			DETAILS OF MAJOR PROJECTS (INCLUDING PROCUREMENT) - MAXIMUM Customer Services	M OF 10 OVER THE FOUR YEAR PERIOD			
			PROJECT DESCRIPTION	MAJOR PROJECT BENEFIT	Likelihood	Risk Impact	Score
Proje	ect 1	Project Title:	Universal Credit Implementation	Economic outcomes			
	01/01/2016 31/03/2020	Project Details:	Implement the role out of UC in Merton and provide a support framework to assist claimants claim UC and receive budgeting advice. Process has been delayed by Central Government		2	1	2
Proje	ect 2	Project Title:	Implement an Outside Wedding Venue	Economic outcomes			
Start date	01/04/2013	Project Details:	Planning permisson approved for outside wedding venue at Morden Park House. Funding to be agreed.		2	2	4
	31/08/2017						
Proje	ect 3	Project Title:	Council Tax support scheme	Economic outcomes			
	01/04/2017 30/10/2017	Project Details:	During 17/18 options for a revised scheme will be reviewed for Council decision and possible implementation for 18/19. Moving forward we will review our discetionary relief and exemptions for implementation in 2018/19.		2	1	2
Proje		Project Title:	Review Debt Collection Processes	Improved effectiveness			
	01/04/2015	Project Details:	With the implementation of the new Financial management computer systems a review of the existing	improved effectiveness	2	1	2
End date	31/12/2017	1	debt collection processes will be undertaken as part of the system implementation.				
Proje	ect 5	Project Title:	Redesign of Merton Link	Improved customer experience			
Ø.	01/10/2015	Project Details:	Implement the re-design of Merton Link area to improve the customer experience and increase self service		2	1	2
End date	31/12/2017						
O) Proje	ect 6	Project Title:		Select one major benefit			
Start date End date		Project Details:					0
Proje	ect 7	Project Title:		Select one major benefit			
Start date		Project Details:					0
End date		Fioject Details.					
Proje	ect 8	Project Title:		Select one major benefit			
Start date		Project Details:					0
End date		r roject Betane.					
Proje	ect 9	Project Title:		Select one major benefit			
Start date		Project Details:					0
End date		Froject Details:					
Proje	ct 10	Project Title:		Select one major benefit			
Start date		Project Details:					0
End date		., <u>_ </u>					

		nan Resource										nning Assun					The Corporate strategies your
	Allison: Deputy I					Fac. 1		ed demand	D. FAD.	2015/16		16/17	2017/18	2018/19	2019/20	2020/21	service contributes to
Enter a brie 1) Support effective people	ef description of y					Employees in		, payroll, advice, L&I to be appointed	D, EAP etc.	4,400 160		400 160	4.200 150	4.000 140			Workforce Strategy Economic Development Strategy
development of a workforce	strategy/TOM pe	eople layer	-			-		es to be appointed		100		33	33	33	+		Loononiio Developinenii Siidlegy
) Implement and maintain e payroll, performance manag	efficient HR trans	actions for re	cruitment, indu	uction, employe	e data,			financial resources	5	2015/16		16/17	2017/18	2018/19	2019/20	2020/21	
) Provide HR business par	tner support acro	ss the Counc	il				-	f (FTE)				35	35	27	27	27	
 Produce HR metrics, ana Produce HR strategies, p 	alyse people-relat	ed problems	and take appro	opriate actions	nanagement			,									
s) Support and develop cap	pacity building in I	Members	o to support em	eonive heoble II	anayement												
							Performan	nce indicator					T) Proposed Target (P)	Polarity	Reporting cycle	Indicator type	Main impact if indicator
										. ,	4	· ·	2019/20(P) 2020/21(P)				met
						No. of work		hire (days) sickness, excluding	94		88	86		Low	Monthly Monthly	Outcome Outcome	Increased costs Increased costs
						NO. OF WORK	<u> </u>	als completed	g schools 9.3		98%	98%		High	Annual	Outcome	Poor decision making
								L&D satisfaction	939		83%	83%		High	Quarterly	Outcome	Poor decision making
															·		,
									<u> </u>								
				OFT 1115 5 = 5	UDOFO									ır		<u> </u>	
		DEPART	MENTAL BUDG	GET AND RESO	URCES						2017/18 Ex	penditure				2017/18 Income	
evenue £'000s	Final Budget	Actual	Budget	Forecast Variance	Budget	Budget	Budget	Budget									
	2015/16	2015/16	2016/17	2016/17 P7	2017/18	2018/19	2019/20	2020/21					■Employees				■Government grants
penditure	3,199	3,252					2,578										
nployees remises	2,380 15	2,315 42			,		1,585 48						■Premises				■ Point
ansport	5	4		2	-3	-3	-3	-3									Reimbursements
upplies & Services d party payments	234 263	206 324					182 298						■Transport				Ĭ.
upport services	303	361			467		467										■Customer & client receipts
epreciation	Fig. 1 D. 1	A - 4 - 1	PJ. *	Ve-!	D	Dd.	Design 1	Budest					■Supplies & Service	s			1
evenue £'000s	Final Budget 2015/16	Actual 2015/16	Budget 2016/17	Variance 2016/17 P7	Budget 2017/18	Budget 2018/19	Budget 2019/20	Budget 2020/21								16	■Recharges
come	3,164	3,570	3,284		3,333		3,485						■3rd party payments				1
overhent grants ein sements	13 20	13 83		(3)	79	79	79	70									■Reserves
ustoner & client receipts	569	555	569	(27)	560	712	712	712	-	1			■Support services				■I/C2GIAG2
techarges	2,562	2,919	2,695	5	2,695	2,695	2,695	2,695					■Support Services				
Reserves Capital Lunded								 					-0 ::				■Capital Funded
ouncil Funded Net Budget	35	(318)	1	(126)	(311)	(938)	(907)	(876)					■Depreciation				
apital Budget £'000s	Final Budget	Actual	Budget	Variance	Budget	Budget	Budget	Budget					Summary	of major budget et	c. changes		
<u> </u>	2015/16	2015/16	2016/17	2016/17 P7	2017/18	2018/19	2019/20	2020/21					,	2017/18	3		
									SD34 L&D Admin	Cupport 101-							
								C:	SD34 L&D Admin SD35 L&D Budge	t 134k							
								 									
								 									
	0	0	0	0	0	0	0	0						2018/19			
								C	S75 Review of CO	T staffing 58k							
200								C	SD30 Schools COT S48 Further rational	F support (deliveration of LID)	ery of schools	buy-back se	ervice) £152k				
								C	S51 HR Transactio	ns including CO	OT 90k						
0					ı			C:	S49 HR Business F	Partners - Furth	er consolidati	on of HR adv	visory work 140k				
2015	20	6	2017	2018		2019	2020		SD17 COT Review SD29 Recruitment		v 50k						
200																	
-200 - ø														2019/20			
£,000											·						
-400 -																	
			\														
-600 -																	
														2020/21			
-800 -																	
						-											
-1,000 J								I .									
-1,000																	

		DETAILS OF MAJOR PROJECTS (INCLUDING PROCUREMENT) - MAXIMU Human Resources	JM OF 10 OVER THE FOUR YEAR PERIOD			
		PROJECT DESCRIPTION	MAJOR PROJECT BENEFIT	Likelihood	Risk Impact	Score
Project 1	Project Title:	Workforce Strategy	Improved staff skills and development	Literinou	impaot	55515
Start date 01/04/2	Project Details:	Deliver the 5 key strands of the Council's workforce stratgey to support the wider TOM programme for organisational change		3	3	9
End date 31/03/2	018					
Project 2	Project Title:	Establishment and workforce	Improved staff skills and development			
Start date 01/04/2	Project Details:	Embed systems to maintain, monitor and control an accurate establishment and vacancy position across the Council for both permanent and interim staff		3	4	12
End date 31/03/2	018					
Project 3	Project Title:	Review HR policies	Improved effectiveness			
Start date 01/04/2	Project Details:	Embed a new suite of simplified and business-focussed HR policies, supported by appropriate management development		3	3	9
End date 31/07/2	017					
Project 4	Project Title:	Review and retender key HR contracts	Improved effectiveness			
Start date 30/09/2	Project Details:	Commission Occupational Health, Agency contract, Eteach and Kingston/Sutton SLA and Schools SLA		3	3	9
End date 30/12/2	017					
Project 5	Project Title:		Select one major benefit			
Sta tt date						0
End date	Project Details:					
Project 6	Project Title:		Select one major benefit			
Start date						
Start date	Project Details:					0
End date						
Project 7	Project Title:		Select one major benefit			
Start date						
	Project Details:					0
End date						
Project 8	Project Title:		Select one major benefit			
Start date						0
	Project Details:					
End date						
Project 9	Project Title:		Select one major benefit			
Start date						0
End date	Project Details:					
Project 10	Project Title:		Improved effectiveness			
Start date						
Fad data	Project Details:					0
End date						

Enter a brief description of your main activities and objectives belo Infrastructure & Transactions Division (I&T) is a support service made up of six functions which are:-

Infrastructure and Transactions Cllr Mark Allison: Deputy Leader & Cabinet Member for Finance

IT Service Delivery - IT(SD) supports the councils operations by providing IT infrastructure, desktop equipment and associated software. Fixed and mobile telecommunications, Service Desk facilities, IT Disaster Recovery and Business Continuity arrangements together with IT governance and data security.

Facilities Management - FM provides the infrastructure to deliver services through accommodation, building repairs and maintenance for the portfolio of corporate buildings, energy management and conservation, cleaning, catering, print and post room services, security and other associated hard and soft FM services.

Transactional Services - Incorporates Accounts Payable, Accounts Receivable, Carefirst Administration and Vendor Maintenance. Ensuring prompt and accurate payment for all goods and services provided to LBM. Raise and issue invoices promptly and accurately to maximise revenue received. Ensuring that Vendor Maintenance database is controlled, accurate and cleansed, Providing training and support for all users of the systems required for payments or invoicing

Safety Services - Provides Health and Safety, Emergency Planning and Business Continuity services across the Council as required by duties imposed under the Health and Safety At Work Etc. Act 1974, The Management of Health and Safety At Work Regulations 1999, The Civil Contingencies Act 2004 and all sister regulations.

Client Financial Affairs - Act as court appointed deputy's for vulnerable clients who do not have the capacity to make their own decisions or manage their own personal financial affairs. These decisions are for issues involving the person's property, financial affairs and health and welfare working in accordance with the statutory principles set out in the Mental Capacity Act Code of Practice to ensure that they act in the best interests of the person who lacks capacity.

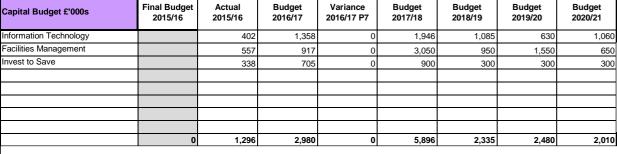
Commercial Services & Procurement - Are the strategic centre of excellence for procurement and contract management, guidance, training and advice including ownership of the Council's Procurement Strategy, involvement in key tender processes, identification of savings opportunities and commercial benefits, compliance with EU and UK procurement legislation, benchmarking and best practice and ownership of the contracts register.

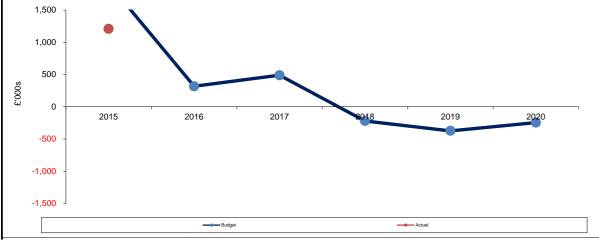
		Planning Assump	otions				The Corporate strategies your
Anticipated demand	2015/16	2016/17	2017/18	2018/19	2019/20	2020/21	service contributes to
Repairs & Maintenance of Corporate Buildings (Revenue)	780,000	740,000	740,000	700,00	700,00	700,00	Civic Centre Accommodation Strategy
IT Service Calls	27,800	28,500	28,500	27,800	25,500	25,000	IT Strategy and Implementation Plan
Health & Safety Statutory Inspections	100	100	100	100	100	100	Risk Management Strategy
Transactions requested by departments	120,000	115,000	110,00	105,00	105,00	105,00	Medium term Financial Strategy
Number of Client Affairs cases being managed	220	250	250	250	250	250	Local Plan
Procurement Support (Number of projects)	0	15	20	25	25	25	Procurement Strategy
Anticipated non financial resources	2015/16	2016/17	2017/18	2018/19	2019/20	2020/21	Workforce Strategy
FM (FTE)	31.9	30.9	28.9	26.9	26.9	26.9	
Transactional Services (FTE)	13.3	13.3	14.3	11.3	11.3	11.3	
IT Service Delivery (FTE)	32	30	29	29	29	29	
Safety Services (FTE)	5.5	5.5	4.5	3.5	3.5	3.5	
Client Financial Affairs (FTE)	6	7	7	7	7	7	
Commercial Services & Procurement (FTE)	5	5	5	5	5	5	
Management	2	2	2	2	2	2	
Burtana ta Partan	Actual Performance Targe	t (A) Performance Target	(T) Proposed Target (P)	D. L. Y.	D	In Production	Main impact if indicator not

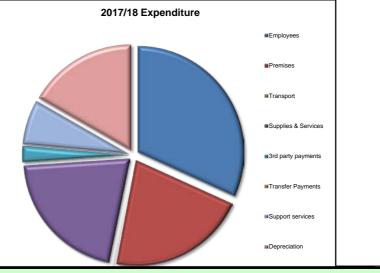
Performance indicator	Actual Perfo	rmance Targ	et (A) Perforn	nance Target	(T) Propose	d Target (P)	Polarity	Reporting cycle	Indicator type	Main impact if indicator not
Performance indicator	2015/16(A)	2016/17(T)	2017/18(P)	2018/19(P)	2019/20(P)	2020/21(P)	Polarity	Reporting cycle	indicator type	met
Customer Satisfaction - IT incident resolution	96%	90%	90%	90%	90%		High	Monthly	Outcome	Reduced customer service
First time fix rate for IT Service Desk	71%	70%	72%	75%	75%		High	Monthly	Outcome	Reduced service delivery
Health and Safety workplace inspections completed on time	43	60	60	50	50	50	High	Quarterly	Outcome	Breach statutory duty
Income - External Fees	286,348	285,000	320,000	320,000	320,000		High	Quarterly	Output	Loss of income
Invoices paid within 30 days from invoice date	92%	95%	95%	95%	95%		High	Monthly	Business critical	Reduced service delivery
Invoices paid within 30 days of receipt by LBM	95%	95%	95%	95%	95%		High	Monthly	Business critical	Reduced service delivery
Number of staff working from Civic Centre	1,100	1,400	1,400	1,400	1,400		High	Quarterly	Outcome	Underused resource
Repairs & Maintenance ratio of Reactive to Planned	33/67	30/70	30/70	30/70	30/70	30/70	High	Annual	Outcome	Increased costs
New referrals processed within 21 days	100%	92%	93%	94%	95%		High	Monthly	Outcome	Reduced customer service
Client Post Office voucher acc't balance falls below £2.5K	0	0	0	0	0		Low	Monthly	Outcome	Customer hardship
% of influencible spend published on contracts register	n/a	0	70%	85%	95%	100%	High	Quarterly	Outcome	Reputational risk
% of suppliers accounting for the 20% of influencible spend	n/a	0	70%	60%	50%	40%	Low	Biennial	Output	Increased costs
CO2 emissions from corporate buildings (tonnes)	5,158	8045.36					Low	Annual	Output	Environmental issues

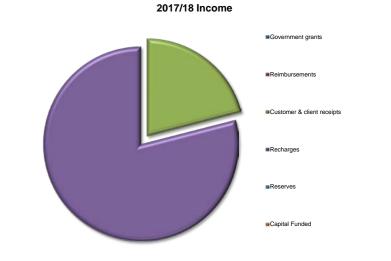
		DEPARTM	ENTAL BUDGE	T AND RESOU	RCES			
Revenue £'000s	Final Budget 2015/16	Actual 2015/16	Budget 2016/17	Forecast Variance 2016/17 P7	Budget 2017/18	Budget 2018/19	Budget 2019/20	Budget 2020/21
Expenditure	14,052	14,264	12,511	-168	12,797	12,088	12,215	12,342
Employees	3,921	4,016	3,738	42	4,070	3,891	3,932	3,974
Premises	3,072	3,121	2,673	-109	2,706	2,132	2,173	2,214
Transport	29	20	29	0	30	31	31	31
Supplies & Services	3,040	3,155	2,547	34	2,654	2,694	2,734	2,774
3rd party payments	364	168	317	-142	312	316	321	325
Transfer Payments	9	18	9	7	9	9	9	9
Support services	1,419	1,569	875		875	875	875	875
Depreciation	2,198	2,198	2,322		2,140	2,140	2,140	2,140
Revenue £'000s	Final Budget 2015/16	Actual 2015/16	Budget 2016/17	Variance 2016/17 P7	Budget 2017/18	Budget 2018/19	Budget 2019/20	Budget 2020/21
Income	12,140	13,056	12,193	-13	12,308	12,308	12,588	12,588
Government grants								
Reimbursements		6		(21)				
Customer & client receipts	2,626	2,931	2,469	8	2,584	2,584	2,864	2,864
Recharges	9,513	10,119	9,724		9,724	9,724	9,724	9,724
Reserves								
Capital Funded			_					
Council Funded Net Budget	1,913	1,208	317	(180)	489	(219)	(373)	(246)

Government grants								
Reimbursements		6		(21)				
Customer & client receipts	2,626	2,931	2,469	8	2,584	2,584	2,864	2,864
Recharges	9,513	10,119	9,724		9,724	9,724	9,724	9,724
Reserves								
Capital Funded								
Council Funded Net Budget	1,913	1,208	317	(180)	489	(219)	(373)	(246)
Capital Budget £'000s	Final Budget 2015/16	Actual 2015/16	Budget 2016/17	Variance 2016/17 P7	Budget 2017/18	Budget 2018/19	Budget 2019/20	Budget 2020/21
Capital Budget £'000s Information Technology			•					•
		2015/16	2016/17		2017/18	2018/19 1,085	2019/20	2020/21
Information Technology		2015/16 402	2016/17 1,358	2016/17 P7 0 0	2017/18 1,946	2018/19 1,085 950	2019/20 630	2020/21 1,060









Summary of major budget etc. changes

2017/18

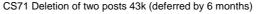
CS70 Apply admin charge to customer requesting hard copy paper invoice 35k

CS71 Deletion of two posts 42k (deferred by 6 months)

CS72 Consolidation of budgets 34k

CS2015-09 Restructure of Safety Services and Emergency Planning 18k





CSD2 Energy savings 150k

CS2015-03 Restructure of Transactional Services team 100k

CS2015-09 Restructure of Safety Services and Emergency Planning 30k CS2015-10 Facilities Management - Energy 'Invest to Save' Initiatives 465K

CSD7 Restructure Print and Post service and delete two posts 47k

2019/20

CS2016-08 Income from letting two floors vacant space in Civic Centre £280k

PROJECT DESCRIPTION Risk				DETAILS OF MAJOR PROJECTS (INCLUDING PROCUREMENT) Infrastructure and Tra				
Project File Month Project File Implementation of any scale of Britangy & Plane Implementation of Britangy & Plane Implementation of Britangy & Plane Implementation of Britangy & B							Risk	
Project Project Project Project Institute Project Pr						Likelihood		Score
Implementation of implementati	Pro	oject 1 I	Project Title:	Implementation of IT Strategy & Plan	Improved efficiency (savings)			
Final State 10,0000000000000000000000000000000000	Start date	01/04/2016	Project Details:			3	2	6
State doz 0.000/2014 Prized Deals: Prize	End date	31/03/2019						
Product Drains Product Drains Product Drains Product State Proport Distance Pro	Pro	oject 2	Project Title:	Digital Archiving of existing paper records	Improved efficiency (savings)			
Project 3 Sovering Control Title Control Contr	Start date	01/06/2014	Project Details:	the Flexible Working Programme. This project also links directly to the Customer Contact programme		1	2	2
Sour date 61722013 Project 1 State 2007/20017 Project 2 Project 1 State 2007/20017 Project 3 State 2007/20017 Project 4 Project 1 State 2007/20017 Project 5 Project 1 State 2007/20017 Project 5 Project 1 State 2007/20017 Project 5 Project 1 State 2007/20017 Project 6 Project 1 State 2007/20017 Project 7 Project 1 State 2007/20017 Project 8 Project 1 State 2007/20017 Project 1 S	End date	31/03/2018		(EDRMS).				
Project Details: Complete verse to represend season recovery arrangements for the Councils report if systems and minimize any potential board or service and minimize and minimize any potential board or service and minimize and minimize any potential board or service and minimize and mini	Pro	oject 3	Project Title:	Upgrading of IT Disaster Recovery Arrangements	Risk reduction and compliance			
Project 4 Project 5 Project 6 Project 7 Project 8 Project 8 Project 1 Title: Implementation of CASPAR system Incomposition of the province of the various definery products and will include a security of the project of the project Polistic Project 9 Project 1 Title: Implementation of CASPAR system Increased afficiency (cavings) The new client money and case mealegement program to Client Financial Attents will capture all improved efficiency (cavings) The new client money and case mealegement program to Client Financial Attents will capture all improved efficiency (cavings) The new client money and case mealegement program to Client Financial Attents will capture all improved efficiency (cavings) Project 5 Project 7 Project 7 Project 7 Project 1 Title Fird date 0148/2017 Project 6 Undertake a review of the various definery model uptions for procurement across the Council capture and the are designed by howe a maximum (financial pay back of accessor and of program to submit and the capture which will include a require capture and the capture which will include a require capture and the capture of project provision Fire date 0148/2017 Project 6 Undertake a review of the various definery include and capture designed to have a maximum (financial pay back of accessor and of accessor and the are designed to have a maximum (financial pay back of accessor and of accessor and the are designed to have a maximum (financial pay back of accessor and of accessor and the are designed to have a maximum (financial pay back of accessor and of accessor and the are designed to have a maximum (financial pay back of accessor and and accessor and the are designed to have a maximum (financial pay back of accessor and and accessor and the are designed to have a maximum (financial pay back of accessor and and accessor and the are designed to have a maximum (financial pay back of accessor and and accessor and the are designed to have a maximum (financial	Start date	01/12/2013	Project Details:	Complete works to improve disaster recovery arrangements for the Councils main IT systems and		4	3	12
Start date 01/09/2017 End date 01/09/2017 Froject Title The new client money and case management program for Client Financial Affairs will capture all information relating to bethin appointensive and will link to CFA's new unline banking system. Project Title Review Options for Procurement Service Delivery Model Improved effectiveness Project Total Undertake a review of the various delivery model colors for the provision of procurement across the Council and make a recommendation to CRA's new unline banking system. Project Dealis: One of the one of project incommendation of CRA's new service Delivery Model Improved effectiveness Undertake a review of the various delivery model colors for the provision of procurement across the Council and make a recommendation to CRA's new service Delivery Model Undertake a review of the various delivery model colors for the provision of procurement across the Council and make a recommendation to CRA's new service Delivery Model Undertake a review of the various delivery model colors for the provision of properties which will reduce emergy concerniption and associated CO2 emissions and that are designed to have a maximum financial provision of a range of projects associated CO2 emissions and that are designed to have a maximum financial provision of properties which will reduce emerge concernity that are designed to have a maximum financial provision of properties and efficient provision of properties which will reduce emerge concernity that are designed to have a maximum financial provision of properties and efficient provision of properties which will reduce emerge concernity that are designed to be maximum financial provision of properties which will reduce emerge concernity that are designed to be maximum financial provision of properties which will reduce emerge concernity that are designed to be maximum financial provision of properties of the councils for ensure that the councils entered provision of properties which will reduce emerge concernity that the desi	End date	30/09/2017		minimise any potential loss of service in the event of a major incident of 11 equipment failure.				
Project Tile Find date 31/8/2017 Project Tile Project Tile Project Tile Project Tile Project Tile Project Tile Project Details: Occupation of a range of projects across the councils entire purificial of properties which will reduce rearge; consumption and associated CO2 entails and service position of project particles. Project Details: Project Details: Project Details: Project Tile Project	Pro	oject 4	Project Title:	Implementation of CASPAR system	Improved efficiency (savings)			
End date 3109/2017 Project 5 Project Title: Subjustice 01/12/2016 Cand date 3109/2017 Project Title: Subjustice 01/12/2016 Cand date 3109/2017 Project Title: Subjustice 01/12/2016 Cand date 3109/2017 Project Title: Subjustice 01/12/2016 Cand date 3109/2019 Project Title: Subjustice 01/12/2016 Cand date 3109/2019 Project Title: Subjustice 01/12/2019 Cand date 01/12	Start date	02/11/2016	Project Title:			2	2	4
Simptistic 01/12/2016 01/12/2016 01/2017 Project 01/2017	End date	31/06/2017		banking system.				
Undertake a review of the various delivery model options for the provision of procurement across the Council and make a recommendation to CMT on the suggisted way forward. Project Tide: Start date	Pro	oject 5	Project Title:	Review Options for Procurment Service Delivery Model	Improved effectiveness			
Project Start date O1/04/2017 End date O1/04/2016 Project Details: Online Safety Inspection system Online Sa	Start-date	01/12/2016		Undertake a review of the various delivery model options for the provision of procurement across the		3	2	6
Slatt date 01/04/2017 End date 31/03/2019 Project Title: Undertake "Make/Buy/Share/ reviews of key service provision with an edesigned to have a maximum (Interview of the project of the complete service) and 10 years. Project Title: Undertake "Make/Buy/Share/ reviews of key service provision (Interview of key service provision) Project Details: Project Title: Undertake "Make/Buy/Share/ reviews of key service provision (Improved efficiency (savings)) Project Details: Project Title: Review Departmental Business Continuity/Disaster Recovery plans Risk reduction and compliance Project Details: Project Title: Online Safety Inspection system (Interview of the council guideline) (Interview of the council gu	G Er ro date	31/09/2017	Project Details:					
Start date 01/04/2017 End date 31/03/2019 Project 7 Project Title: Undertake "Make/Buy/Share' reviews of key service provision Undertake "Make/Buy/Share' reviews of key service provision Undertake "Make/Buy/Share' reviews of key service provision End date 01/09/2017 End date 01/09/2018 Project Details: Project Details: Project Details: Review of current operational service delivery models to ensure that the Council is utilising the most cost effective and efficient means of providing services to both internal and external customers. Review Departmental Business Continuity/Disaster Recovery plans Risk reduction and compliance Project Details: Undertake a review and refresh of the Councils Business Continuity and Disaster Recovery plans and arrangements in order to ensure that they are robust and fit for purpose. Project Title: Online Safety Inspection system Risk reduction and compliance Project Details:		oject 6	Project Title:	Energy "Invest to Save" Initiatives	Improved efficiency (savings)			
Project 7 Start date 01/09/2017 Froject 11tle: Undertake "Make/Buy/Share' reviews of key service provision Improved efficiency (savings) Review of current operational service delivery models to ensure that the Council is utilising the most cost effective and efficient means of providing services to both internal and external customers. Review of current operational services delivery models to ensure that the Council is utilising the most cost effective and efficient means of providing services to both internal and external customers. Review of current operational services to both internal and external customers. Risk reduction and compliance Undertake a review and refresh of the Councils Business Continuity and Disaster Recovery plans and arrangements in order to ensure that they are robust and fit for purpose. Project 1 title: Online Safety Inspection system Risk reduction and compliance Risk reduction and compliance Development of an 'Online' data capture system for recording and uploading information from safety inspections directly into a back office system to reduce the double handling of data. Project 1 title: Salart date Project Title: Select one major benefit Select one major benefit	_	01/04/2017	Project Details:	energy consumption and associated CO2 emissions and that are designed to have a maximum		3	2	6
Start date 01/09/2017 End date 01/09/2018 Project Details: Project Title: Review Departmental Business Continuity/Disaster Recovery plans Review Of current operational service delivery models to ensure that the Council is utilising the most cost effective and efficient means of providing services to both internal and external customers. Review Of current operational service delivery models to ensure that the Council is utilising the most cost effective and efficient means of providing services to both internal and external customers. Review Of current operational service delivery models to ensure that the Council is utilising the most cost effective and efficient means of providing services to both internal and external customers. Risk reduction and compliance Undertake a review and refresh of the Councilis Business Continuity and Disaster Recovery plans and arrangements in order to ensure that they are robust and fit for purpose. Online Safety Inspection system Risk reduction and compliance Project Title: Project Details: Project Details: Project Details: Project Title: Development of an 'Online' data capture system for recording and uploading information from safety inspections directly into a back office system to reduce the double handling of data. Select one major benefit Select one major benefit	End date	31/03/2019		financial pay back of between 7 and 10 years.				
Review of current operational service delivery models to ensure that the Council is utilising the most cost effective and efficient means of providing services to both internal and external customers. Project 8 Project Title: Review Departmental Business Continuity/Disaster Recovery plans Risk reduction and compliance Start date 01/08/2016 End date 31/09/2017 Project 9 Project Title: Online Safety Inspection system Risk reduction and compliance Start date 01/04/2016 End date 31/09/2017 Project Details: P	Pro	oject 7	Project Title:	Undertake 'Make/Buy/Share' reviews of key service provision	Improved efficiency (savings)			
End date	Start date	01/09/2017	Project Details:			3	2	6
Start date 01/08/2016 End date 31/09/2017 Project 9 Start date 01/04/2016 End date 31/09/2017 Project 9 Start date 01/04/2016 End date 31/09/2017 Project 10 End date 31/09/2017 Project 10 Froject Details: Project Details: Project Details: Project Details: Project Title: Select one major benefit Project Details:	End date	01/09/2018		cost effective and efficient means of providing services to both internal and external customers.				
End date 31/09/2017 Project Details: Undertake a review and refresh of the Councils Business Continuity and Disaster Recovery plans and arrangements in order to ensure that they are robust and fit for purpose. Project 9 Project Title: Online Safety Inspection system Start date 01/04/2016 Project Details: Project Details: Development of an 'Online' data capture system for recording and uploading information from safety inspections directly into a back office system to reduce the double handling of data. Project 10 Project Title: Select one major benefit Start date Project Details: Project De	Pro	oject 8	Project Title:	Review Departmental Business Continuity/Disaster Recovery plans	Risk reduction and compliance	1		
End date 31/09/2017 Project 9 Project Title: Online Safety Inspection system Risk reduction and compliance Start date 01/04/2016 Project Details: Development of an 'Online' data capture system for recording and uploading information from safety inspections directly into a back office system to reduce the double handling of data. Project 10 Project Title: Select one major benefit Start date Project Details: Project Details: Project Details: Project Details: Project Details: Project Title: Select one major benefit	Start date	01/08/2016	Project Details:			2	2	4
Start date 01/04/2016 End date 31/09/2017 Project 10 Project Title: Start date Project Details: Project Details: Development of an 'Online' data capture system for recording and uploading information from safety inspections directly into a back office system to reduce the double handling of data. Start date Project 10 Project Title: Start date Project Details:	End date	31/09/2017	i rojout Dutana.	arrangements in order to ensure that they are robust and fit for purpose.				
End date 31/09/2017 Project Details: Development of an 'Online' data capture system for recording and uploading information from safety inspections directly into a back office system to reduce the double handling of data. Project 10 Project Title: Select one major benefit Start date Project Details: Project Details:	Pro	oject 9	Project Title:	Online Safety Inspection system	Risk reduction and compliance			
End date 31/09/2017 Project 10 Project Title: Start date Project Details:	Start date	01/04/2016	Project Details:			2	2	4
Start date Project Details:	End date	31/09/2017	. Tojou Dotano.	inspections directly into a back office system to reduce the double handling of data.				
Project Details:	Pro	oject 10	Project Title:		Select one major benefit			
	Start date		Project Details:					0
	End date		i roject Details.					

Cllr Mark Allison: Deputy Leader & Cabinet Member for Finance
Enter a brief description of your main activities and objectives below
Resources is made up of five major areas of activity:
Accountancy - manage financial health of the council through advice & support to officers and Members, production of council's financial accounts, revenue & budget setting, profiling and reporting & monitoring. Over the next four years we will transform by improving use of technology /reviewing processes /how information is stored in our financial systems. Business planning - manage Financial Strategy & Capital Strategy/Monitoring, Financial Systems Liaison & Development, Business & Service Planning, Performance Management (PM) & Risk Management, developing key business metrics to help services transform & facilitate multi-year planning, target resources, manage risk & integrate financial, business & performance information. Over the next four years we will improve robustness of our systems & projections, challenge services to improve their performance management to facilitate transformation, data quality and risk management Commercial & procurement - The purpose of the Commercial Services and Procurement team is to be a strategic centre of

Resources

excellence for procurement and contract management, guidance, training and advice including ownership of the Council's Procurement Strategy, involvement in key tender processes, identification of savings opportunities and commercial benefits, compliance with EU and UK procurement legislation, benchmarking and best practice and ownership of the contracts register. Policy and strategy - coordinate corporate strategy & policy; ensure effective & high-quality policy development across the council; promote a positive relationship with the voluntary and community sector; ensure the council meets its responsibilities under equalities & community cohesion policy; lead on effective partnership working by managing the local strategic partnership, including leading on the Stronger Communities agenda and delivery of the Sustainable Community Strategy; and provide a secretariat function for CMT and LSG.

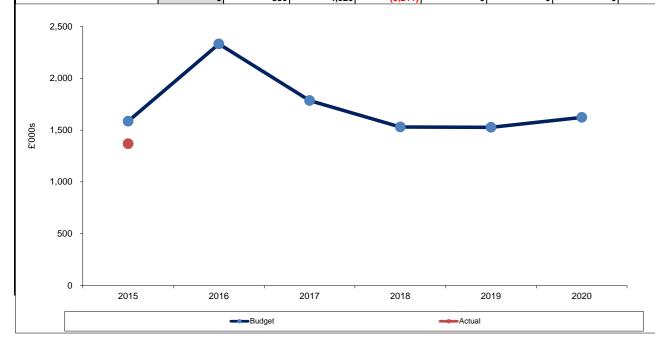
<u>Treasury and pensions</u> - to manage the Council's treasury (including the day to day cashflow, banking and cash), pension and insurance funds and oversee the contract for pensions administration.

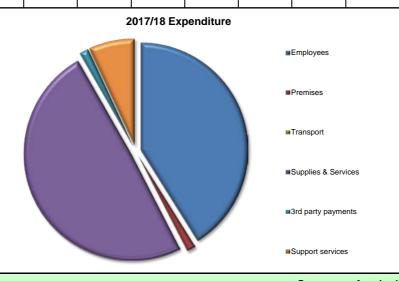
		Planning Assur	nptions				The Corporate strategies your
Anticipated demand	2015/16	2016/17	2017/18	2018/19	2019/20	2020/21	service contributes to
Revenue/Capital Budget Managers	147/23	147/23	147/23	147/23	147/23		Corporate Asset Management Plan
Voluntary Sector Organisations Supported	150+	150+	150+	150+	150+		Capital Programme
Budget, Service, Performance & Risk Setting	8 Reports	8 Reports	8 Reports	8 Reports	8 Reports		Central Government
Budget, Service, Performance & Risk Monitoring	8 Reports	8 Reports	8 Reports	8 Reports	8 Reports		Equality Strategy
Budget, Service, Performance & Risk Closing	2 Reports	2 Reports	2 Reports	2 Reports	2 Reports		Procurement Strategy
Anticipated non financial resources	2015/16	2016/17	2017/18	2018/19	2019/20	2020/21	Risk Management Strategy
Staff (FTE)	63.3	54.6	51.6	44.6	44.6	44.6	Treasury Management Strategy
Staff (Trainees)	4	4	2	2	2	2	Voluntary Sector Strategy
Staff (Apprentices)	2	0	0	0	0		
		ı	1	ı	1		

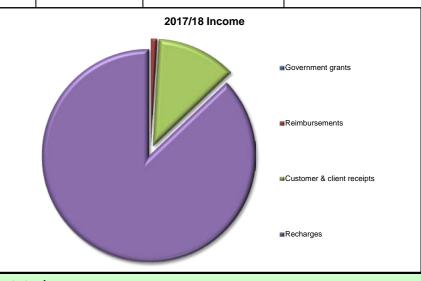
Performance indicator	Actual Performance (A) Performance Target (7				Γ) Proposed Target (P)		Polarity	Reporting cycle	Indicator type	Main impact if indicator not
renormance mulcator	2015/16(T)	2016/17(T)	2017/18(P)	2018/19(P)	2019/20(P)	2021/21(P)	Folarity	Reporting Cycle	illulcator type	met
Accuracy of P8 Revenue Forecast (compared to outurn)	98.9%	90%	90%				High	Annual	Outcome	Poor decision making
Accuracy of P8 Capital Forecast	79.6%	90%	90%				High	Annual	Outcome	Poor decision making
Number of Adjustments to Draft Accounts	0	0	0				Low	Annual	Business critical	Government intervention
Action plans in place for 'red' risks	93.75%	90%	90%				High	Quarterly	Outcome	Poor decision making

DEPARTMENTAL BUDGET AND RESOURCES												
Revenue £'000s	Final Budget 2015/16	Actual 2015/16	Budget 2016/17	Forecast Variance 2016/17 P7	Budget 2017/18	Budget 2018/19	Budget 2019/20	Budget 2020/21				
Expenditure	8,449	8,653	8,361	184	7,815	7,576	7,572	7,668				
Employees	3,838	3,949	3,645	140	3,213	2,931	2,964	2,998				
Premises	101	102	100	7	103	105	106	108				
Transport	4	7	2	3	2	2	2	2				
Supplies & Services	4,003	4,078	3,906	32	3,852	3,892	3,850	3,909				
3rd party payments	171	157	171	2	108	110	113	115				
Support services	333	360	537		537	537	537	537				
Revenue £'000s	Final Budget 2015/16	Actual 2015/16	Budget 2016/17	Variance 2016/17 P7	Budget 2017/18	Budget 2018/19	Budget 2019/20	Budget 2020/21				
Income	6,864	7,285	6,030	-141	6,030	6,046	6,046	6,046				
Government grants	10											
Reimbarsements	54	115	54	-47	54	54	54	54				
Customer & client receipts	765	1,077	726	-94	726	742	742	742				
Recharges	6,036	6,092	5,250		5,250	5,250	5,250	5,250				
Counci Sunded Net Budget	1,585	1,368	2,331	44	1,785	1,530	1,526	1,622				

	,	,	-,		,	-,	,	,-
Capital Budget £'000s	Final Budget 2015/16	Actual 2015/16	Budget 2016/17	Variance 2016/17 P7	Budget 2017/18	Budget 2018/19	Budget 2019/20	Budget 2020/21
Financial System re-engineering		397	506	0				
Civica Icon		18	107	0				125
Acquisitions Budget		464	1,533	(1,372)				
Capital Bidding Fund			1,839	(1,839)				
Full EDRMS solution SCIS/FIS			41	0				
	0	880	4.026	(3.211)	0	0	0	125







Summary of major budget etc changes

MTFS/Business Planning: Throughout the financial year officers within the team will be compiling the Business Plan for 2018-22, this will include provision of a timetable for compilation and horizon scanning and evaluating the impact of any legislative changes. The modelling assumptions will be reviewed and detailed scenario planning undertaken.

Savings: Savings of £78k previously deferred will be delivered from the deletion of two posts (CS46). A review of recharges to the Pension fund will make savings of 47k (CS6). Increased income of 16k (CSD20) and a reduction in running costs 3k (CSD23). One Business Partner to be deleted 78k (CSD26). Reduction of LGCS budget to match contribution 81k (CSD46) CS2015-07 Reduction in running costs budgets £28k.

2018/19

Savings: Savings of 100k will made from further restructuring of the service (CSD27), and a further 16k of increased income (CSD20). Further review of staffing budgets across the division saving 216k (CS2015-05). Reduction of 19k in Corporate Grants budget (CS2015-11)

2019/20

CS2016-01 A reduction in the contribution to the self insurance fund in line with the actuarial valuation £100k.

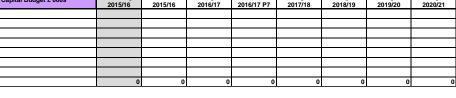
			DETAILS OF MAJOR PROJECTS (INCLUDING PROCUREMENT Resources				
			PROJECT DESCRIPTION	MAJOR PROJECT BENEFIT		Risk	
Dr	oigat 1	Droiget Title:	Evaluation of future funding levels		Likelihood	Impact	Score
Start date	oject 1 01/04/2015	Project Title: Project Details:	Analysis of all relevant information relating to local government finance. This will include details provided in annual Local Government Finance Settlements, Annual Budgets, Spending Reviews and other financial information published by the Government. This information is incorporated into the	Risk reduction and compliance Requires considerable horizon spotting activity a performance indicator would be developed comparing the estimated grant levels compared to those actually received.	2	2	4
End date	31/03/2020		Council's MTFS and updated as part of annual Budget Setting Procedures. Modelling of the retained NNDR system will be undertaken along with sensitivity analysis.				
Pr	oject 2	Project Title:	Financial systems re-engineering programme	Improved effectiveness			
Start date	01/08/2013	Project Details:	Procurement of a single integrated financial system to replace the suite of products that are current used to provide GL, AP, P2P & AR functions. This will involve a new chart of accounts and new ways of working, driving efficiencies throughout the organisation. The potential for joint working with	Two performance indicators are likely to be developed around the time taken to produce reporting information compared to now and the system downtime compared to now	2	3	6
End date	2017-18		neighbour boroughs is currently being investigated. Current estimates of the Go live date are 31/03/2017 - project length allows for post implementation review	information compared to now and the system downtime compared to now			
Pr	oject 3	Project Title:	Develop and implement whole life costing for capital projects	Improved effectiveness			
Start date	01/09/2016	Project Details:	This project will be undertaken in four stages 1) Develop a template to capture appropriate information 2) Pilot the template on two selected schemes		3	2	6
End date	31/03/2018	,	3) Amend the template4) Apply the temple to selected schemes				
Pr	oject 4	Project Title:	Improve joint finance and business planning	Improved effectiveness		1	
Start date	01/04/2016	Project Details:	The project requires the quarterly update of service plans scheduled to start with September 2014		2	2	4
End date	31/03/2018	1 Tojoot Dotalio.	information following the implementation of the new performance and risk management system				
Pr	oject 5	Project Title:	Evaluation of different models of funding the capital programme	Improved effectiveness			
Stattdate	01/07/2014	Project Details:	In recent years there has been no need to borrow externally to fund capital expenditure, it is anticipated that some external funding will be needed towards the end of the current planning period and therefore a detailed consideration of all reasonable options needs to be done, including leasing,	A model has been developed but it needs refining to facilitate option appraisal, produce clear outcomes that can easily be understood and increase the funding streams. The performance of this work will be	2	2	4
End date	31/03/2018		renting and borrowing or any other suitable methods of funding capital expenditure.	judged directly by the AD Resources and Director of Corporate Services.			
75 Pr	oject 7	Project Title:	Capital - Benefits Realisation	Improved effectiveness			
Start date	01/09/2016	Project Details:	In 2012 there was a comprehensive review of the management of the capital programme. This led to the production of an action plan. It would be appropriate to undertake a follow-up review now.		2	2	4
End date	31/03/2018		Outstanding work on Benefits Realisation to be completed				
Pr	oject 8	Project Title:	Recharge Review	Improved efficiency (savings)			
Start date	01/04/2015	Project Details:	Annual reviews of recharges have been undertaken. These have tended to be tactical. In 2016/18 a full scale strategic review will be undertaken. The project will need to dovetail with work undertaken to		3	2	6
End date	31/03/2018	. Tojou Dolano.	develop and implement the new financial system.				
Pr	oject 9	Project Title:	Infrastructure Assets Accounting	Improved effectiveness			
Start date	31/03/2016	Project Details:	Legislative requirement for asset accounting of highways and associated assets which will have a huge impact on our balance sheet. Financial officers will need to work closely with technical staff	The computer systems used to record information will be reviewed by Internal Audit and assessed for the	1	2	2
End date	31/03/2018		within Environment and Regeneration to gather the required information for account closure and presentation.	adequacy asap.			
Pro	oject 10	Project Title:	Pilot Early closure of Accounts	Improved effectiveness			
Start date	01/07/2015	Project Details:	For the financial year 2017/18 the Authority will have to close its accounts approximately six weeks earlier. This will require very careful planning and will require a different approach to be adopted. The	Current performance indicators will be adjusted for this.	1	3	3
End date	31/07/2018	-,22-20000	authority is piloting earlier account closure over the next two financial years in preparation for 2017/18				

Clist Nat Allience (Deput) Leave & Colored Number for Finance Anticipated semand 38/19/16 39/19/17 39/19/18 39/19/19/19 39/19/19 39/19/19 39/19/19 39/19/19 39/19/19 39/19/19 39/19/19 39/19/19 39/19/19 39/19/19 39/19/19 39/19/19 39/19/19 39/19/19 39/19/19 39/19/19 39/19/19		L	egal Services										Plan	ning Assum	nptions					The Corporate strategies your
Company Comp	Clir Mark			net Member for	r Finance			Anticipate	ed demand		2015	5/16			•	7/18	2018/19	2019/20	2020/21	
The control of the co	Enter a brief	f description of y	our main activ	ities and object	ctives below			Chargeable h	ours for Merton		195	500	195	500	19,1	125				Contribute to all Corporate Strategies
Comparison Com								Chargeable hou	urs for Richmond											
Compared to the part of the	From 1 April 2017 this will be Wandsworth Sutton and the	e a shared legal	service with the	ne London Bor	oughs of Richn	nond ,														
## Additional Accordance 1996 199			•	-	mdaar	all five	ļ				113	882	113	882						
## Additional Accordance 1996 199	ouncils, including to arms le	ı advice, suppor ength delivery ve	and represer hicles (Achiev	ιιατιοη to all se ing for Childre	ervices across en and currently	all five / ,Sutton					115	i83	115	683						
## Additional Accordance 1996 199	Housing Partnership) and co	ouncil owned cor	npanies. The	service also pr	ovides advice	in relation to														
Politicary Pol	une constitution and decision	i making in ali CC	outions attuidu	AICE IO IIIGIIIDE	no in relation (C	10165.											2018/19	2019/20	2020/21	
Publishment indicates Publ											87	.5	92.	.3			108.3	108.3	108.3	
Political content and selection 1970 201711 1970 201								Appre	entices		1		0)	2	2	2	2		
Political content and selection 1970 201711 1970 201												,	(A) D. (T (T)		(5)				
Compared to the compared to								Performan	ce indicator								Polarity	Reporting cycle	Indicator type	•
SPEANTWINE,								Chargea	able hours					2010/19(F)	2019/20(P)	2020/21(F)	High	Monthly	Business critical	
Secretarian processor Secr											,	,0								
### COLOR COMMITTED COLOR COMMITTED COLOR C							Maximum nu			n partnership				3				<u> </u>	-	
First Engine Animal Budger September Septemb								auth	orities											
First Engine Animal Budger September Septemb											1							1		+
First Engine Animal Budger September Septemb																				
First Engine Animal Budger September Septemb																				
First Engine Animal Budger September Septemb																				
First Engine Animal Budger September Septemb																				
## Propose 1999 1995 199			DEPARTI	MENTAL BUDG		URCES						2	017/18 Exp	enditure					2017/18 Income	
2019 2019	Revenue £'000s				1										_					
17 1 1 1 1 1 1 1 1 1					2016/17 P7										■Em	nployees				■Government grants
## ## ## ## ## ## ## ## ## ## ## ## ##	Expenditure														_					
13 3 5 14 10 14 10 14 10 15 15 15 15 15 15 15	Employees Premises			4,461		,			5,996						■Pre	emises				
Three Budgers (1906) Final Budger (1906) Final Bu	Transport	13	21		10	14	14	14												■Reimbursements
150 150	Supplies & Services 3rd party payments	422	2,022	418	11	556	515	515	515						■Tra	ansport				
Second S	Support services	185	185	185	0	185	185	185	185											Customer & client receipts
Source S	Depresions	Fine! D. L.	A =41	Dd	Verley	Decide 14	Donale 14	D. d. d	Dda						■Su	ipplies & Servi	ces			■ Customer & client receipts
Source S	Revenue 1000s										1									
## Support services 2, 500	income(D														■3rc	d party payme	nts			■Recharges
1	Government grants Reimbursements	1			_				\vdash											
CS73 E20X savings for Menton from expansion of service. Further savings for Sulton, Kingston and Richmond may be required.	Customer & client receipts	4,897	6,695	5,083	(105)	6,776	6,776	6,776	6,776						■Su	pport services	•			
Secretary Secr	Recharges	0	0	0		0	0	0	0				1							■ Capital Funded
### Proof Budget COOS Float Budget Cook County Co	Capital Funded Council Funded Net Budget	(103)	(0)	1	29	(20)	(61)	(61)	(61)						■De	preciation				
2015/16 2015/16 2015/17 2017/18 2018/19 2018/1	Ţ	` ` `	Actual	Budget	•			. ,	\ \ \ \ \ \ \ \ \ \ \ \ \ \ \ \ \ \ \ \							0	-6	b		
CS73 E20k savings for Merton are required. Further savings for Sutton, Kingston and Richmond may be required. CS73 E20k savings for Merton are required. Further savings for Sutton, Kingston and Richmond may be required. CS2015-12 E41,000 savings for Merton from expansion of service. Further savings for Sutton, Kingston and Richmond may be required. CS2015-12 E41,000 savings for Merton from expansion of service. Further savings for Sutton, Kingston and Richmond may be required. CS2015-12 E41,000 savings for Merton from expansion of service. Further savings for Sutton, Kingston and Richmond may be required. CS2015-12 E41,000 savings for Merton from expansion of service. Further savings for Sutton, Kingston and Richmond may be required.	Capital Budget £'000s															Summary		c. cnanges		
2018/19 CS2015-12 £41,000 savings for Merton from expansion of service. Further savings for Sutton, Kingston and Richmond may be required. 2019/20 2019/20 2020/21									ļ											
CS2015-12 £41,000 savings for Merton from expansion of service. Further savings for Sutton, Kingston and Richmond may be required. 2015 2016 2017 2018 2019 2020 2019/20 2019/20 2020/21										CS73 £20k s	avings for Me	erton are req	uired. Furthe	er savings fo	or Sutton, Kin	ngston and F	Richmond may be requ	iired.		
CS2015-12 £41,000 savings for Merton from expansion of service. Further savings for Sutton, Kingston and Richmond may be required. 2015 2016 2017 2018 2019 2020 2019/20 2019/20 2020/21									 											
CS2015-12 £41,000 savings for Merton from expansion of service. Further savings for Sutton, Kingston and Richmond may be required. 2015 2016 2017 2018 2019 2020 2019/20 2019/20 2020/21																				
CS2015-12 £41,000 savings for Merton from expansion of service. Further savings for Sutton, Kingston and Richmond may be required. 2015 2016 2017 2018 2019 2020 2019/20 2019/20 2020/21																				
CS2015-12 £41,000 savings for Merton from expansion of service. Further savings for Sutton, Kingston and Richmond may be required. 2015 2016 2017 2018 2019 2020 2019/20 2019/20 2020/21																				
CS2015-12 £41,000 savings for Merton from expansion of service. Further savings for Sutton, Kingston and Richmond may be required. 2015 2016 2017 2018 2019 2020 2019/20 2019/20 2020/21																	0010112			
40 -10 - 2015 2016 2017 2018 2019 2020 -60		0	0	0	<u>ı</u> 0	0	0	1 0	<u> </u>	000045.40	044.000		fua	mala: -1	ndes Ford			Diehmanderen		
-10	40 ¬									CS2015-12	£41,000 savir	ngs for Merto	n trom expa	insion of ser	rvice. Furthei	r savings for	outton, Kingston and	kichmond may be require	ea.	
-6060160210260310																				
-6060160210260310	-10	<u> </u>			1	1														
2019/20 -160210260310	2015	20	16	2017	2018		2019	2020												
2019/20 -160210260310	_en]																			
8 -110160210260310	-00																2040/20			
-160210260310	s ₀₀ 110																2019/20			
-210260310	Q -110 -																			
-210260310	160																			
-260 -	-100																			
-260 -	240																			
-260 -	-210																2020/04			
-310	000																2020/21			
	-260																			
■■Budget ■■Actual	-310 -																			
			■ Budaet			Acti	ıal		——————————————————————————————————————											
			- Daugot			<i></i>														

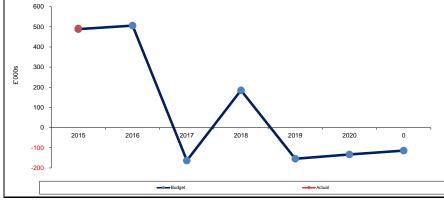
			DETAILS OF MAJOR PROJECTS (INCLUDING PROCUREMENT) - MAXIMUM OF Legal Services	10 OVER THE FOUR YEAR PERIOD			
			PROJECT DESCRIPTION	MAJOR PROJECTS BENEFITS	Likelihood	Risk	Score
Pi	roject 1	Project Title:	Shared service	Improved customer experience	EIRCIIIIOOG	Impact	CCOTC
Start date	01/04/2017	Project Details:	To embed the expanded shared service with Wandsworth , to identify and exploit the efficiencies of the new service in order to improve the customer experience and to identify further savings		4	2	8
End date	31/03/2019						
Pi	roject 2	Project Title:	Smarter Working	Improved effectiveness			
Start date	01/04/2017	Project Details:	To ensure the service is maximising the use of IT systems and software in order to enable mobile working across five authorities, reduce costs and increase the effectiveness and efficiency of the		2	1	2
End date	31/03/2019		officers in the service				
Pi	roject 3	Project Title:	Future Model	Improved sustainability			
Start date	01/04/2017	Project Details:	Subject to Governance Board approval to obtain a licence from the Solicitors Regulatory Authority to be an Alternative Business Structure		2	2	4
End date	31/03/2018		be an Alternative Business Structure				
Pi	roject 4	Project Title:	Company Secretarial Service	Improved customer experience			
Start date		Project Details:			2	2	4
End date		,,					
	 roject 5 	Project Title:	Digital Courtrooms	Improved efficiency (savings)			
Stattdate		Duning of Datailar			3	2	6
End date		Project Details:					
77 Pi	roject 6	Project Title:		Improved effectiveness			
Start date		Project Details:					0
End date							
Pı	roject 7	Project Title:		Select one major benefit			
Start date		Project Details:					0
End date							
Pi	roject 8	Project Title:		Select one major benefit			
Start date		Project Details:					0
End date		i reject 2 etaile.					
Pi	roject 9	Project Title:		Select one major benefit			\vdash
Start date							0
End date		Project Details:					
Pr	oject 10	Project Title:		Select one major benefit			
Start date		Project Details:					0
End date							

Environment & Regeneration

Cllr Martin Whelton	Developme																		
Cllr Martin Whelton		nt and Buildin								1	F/40		anning Assun		47/40 T	004040	2040/00	0000/04	The Corporate strategies your
					ng			ed demand		201			16/17		17/18 510	2018/19	2019/20 490	2020/21 480	service contributes to
	description of y	our main activ	ities and object	tives below							86		520	1		500			
ilding Control ilding Control competes with	Annear and Inc.	nantara (AIC)	Ma neovido o	Duilding Contr	al Camina in			s (economy depe			300		700		800	2800	2850	2900	
mpetition with AIS to deliver						В	- 1	economy depend	lant)		501		550		600	1650	1700	1750	
fety of structures and also sp		maning Control	441.00 41.4 109	galation. Wo a	ioo rogalato			oplications			94		500		500	600	600	600	
velopment control								plications			10		115		120	125	130	140	
omote sustainable regenerat							- 01	nance agreemer					20		25	30	30	30	
opted policies for the built en pliment the Mayoral, Commu					Continue to			rmitted developr			00		320		640	640	640	650	
oliment the Mayoral, Commu	uriity iriirastruct	ure Levy (CIL	/ criarging regii	ine.		Aı		financial resour	rces	201			16/17		17/18	2018/19	2019/20	2020/21	
jectives							Staft	f (FTE)			36		38		34	29	29	29	
ontinue to concentrate on the	e commerciali:	sation of the B	uilding Contro	I (BC) service	and maintain		Performan	nce indicator					ince Target (1			Polarity	Reporting cycle	Indicator type	Main impact if indicator n
improve the market share										2015/16(A)	2016/17(T		2018/19(P)	2019/20(P)	2021/21(P)		1 - 1		met
vestigate formal sharing of B eview the pre-application cha			ent Control (DC	and to invest	tinate whether			rocessed within		55.50	65	67	70	70	70	High	Monthly	Quality	Reduced customer service
ditional income generation is				, and to mives	igate whenler			processed within		57.80	65	66	67	68	69	High	Monthly	Quality	Reduced customer service
npliment mobile/flexible work								processed within		82.57	85	85	85	85	85	High	Monthly	Quality	Reduced customer service
s part of sustainable commur			sive developm	nent managem	ent process to	V		ng applications T	otal	2462	4400	4450	4500	4560	4600	High	Monthly	Quality	Reduced customer service
courage regeneration.								peals lost		27.25	35	35	35	35	35	Low	Quarterly	Perception	Reputational risk
stablish a formal colleberation e-procure the M3 database	n regime with	Sutton and Ki	ngston borough	hs.				nt and Building C		£1.8m	£2.11m	£2.11m	£2.11	£2.11	£2.11	High	Monthly	Business critical	Loss of income
nove away from expensive at	ind transient tei	mporary staff t	towards a mor	re established	and reliable			retained by LA (I		51.15	52	54	56	58	60	High	Monthly	Perception	Loss of income
affing base						N		ement cases clo		895	550	450	450	450	450	High	Quarterly	Quality	Reduced service delivery
								forcement cases		655	555	600	650	700	750	High	Quarterly	Output	Reduced service delivery
						% satist	fied with Plannin	ıg (annual reside	nt survey)	n/a	30	31	32	30	30	High	Annual	Perception	Reputational risk
		DEPART	MENTAL BUDG	SET AND RESC	URCES							2017/18 Ex	penditure					2017/187 Income	
evenue £'000s	Final Budget 2015/16	Actual 2015/16	Budget 2016/17	Forecast Variance 2016/17 P7	Budget 2017/18	Budget 2018/19	Budget 2019/20	Budget 2020/21							Employees				■Government grants
penditure	2,477 1,714	2,483	_,			2,132 1,317									Premises				
nployees emises	1,/14	1,772	1,708	174		1,317	1333	1349	+										■ Reimbursements
ansport	28	17	25			26	27	27					1.0	١ .	Transport				- rembursements
ipplies & Services	243	217	245			252	256	259	1	//				١.	Transport				
d party payments	0	0	0	C	0	0	0	0	4								//	1//	■Customer & client receipts
ansfer parments pport services	490	477	0		535	535	535	535	li li						Supplies & Serv	ices		1	
preciation	430	411	333	<u> </u>	333	333	333	333	1									V.	
evenue 🔞 s	Final Budget 2015/16	Actual 2015/16	Budget 2016/17	Variance 2016/17 P7	Budget 2017/18	Budget 2018/19	Budget 2019/20	Budget 2020/21						,	3rd party payme	nts		1)	■Recharges
vernment grants	1,989	1,992	2,009	(238)	2,201	2,286	2,286	2,286	'						Transfer paymer	nts	V		
eimbursem ns	0	113	0 81	(73)	83	83	83	83	-					/	Transier paymer	ii.o			Reserves
ustomer & elent receipts echarges	1,893	1,879	1,928	(165)	2,118	2,203		2203							Support services	s			
eserves		•]										■Capital Funded
apital Funded Duncil Funded Net Budget	400		<u> </u>	(163)	405	(154)	(133)								Depreciation				
buncii Funded Net Budget	488	491	506	(163	185	(154)	(133)	(114)											
pital Budget £'000s	Final Budget 2015/16	Actual 2015/16	Budget 2016/17	Variance 2016/17 P7	Budget 2017/18	Budget 2018/19	Budget 2019/20	Budget 2020/21							Summary	of major budget et	c. changes		
			 		 				B0B00 (7		B05.5	0 (050)				2017/18			
i i				ļ	ļ		-	1	D&BC2 = (£			3 = (£50k) 5 = (£45k)							
-																			
									D&BC4 = (£ D&BC6 = (£										
									D&BC6 = (£		ENV2	0 = (£45k) 0 = (£35k)							







2019/20

2018/19

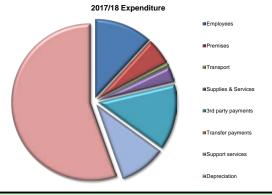
2020/21

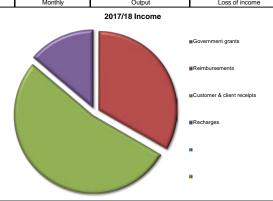
			DETAILS OF MAJOR PROJECTS (INCLUDING PROCUREMENT Development and Bui				
			PROJECT DESCRIPTION	MAJOR PROJECT BENEFIT	Likelihood	Risk Impact	Score
Pr	oject 1	Project Title:	Commercialisation of Building Control	Improved efficiency (savings)			
Start date	2013-14	Project Details:	This is to ensure Building Control is more commercially aware in a more competitive market.	Additional income generation	6	2	12
End date	2017-18						
Pro	oject 2 I	Project Title:	Mobile/Home working	Improved efficiency (savings)			
Start date	2014-15	Project Details:	This is introducing mobile and home working to the teams.	To allow reduced office space an efficient working practices	2	2	4
End date	2017-18						
Pr	oject 3	Project Title:	Improving the development management processes	Improved effectiveness			
Start date	2014-3	Project Details:	As part of sustainable communities to provide an end to end development management process to deliver regeneration objectives.	Improve regeneration opportunities	2	2	4
End date	2017-18		management process to deliver regeneration objectives.				
Pr	oject 4	Project Title:	developing eforms and M3 capability and e-payments	Improved customer experience			
Start date	2014-5						
Clair date	2014 0	Project Details:	Enforcement eforms, BC eforms and DC e-payments	Channel shift	4	1	4
End date	2017-18						
Pr	oject 5	Project Title:	Section review	Improved efficiency (savings)			
Sta tt date	2014-15						
σ	201110	Project Details:	Section review looking at the structure and interaction with other services	Efficiencies and savings	3	2	6
End date	2017-18						
— <u>→</u> ———————————————————————————————————	oject 6	Project Title:	Shared services review with other LA's (part of TOM)	Improved efficiency (savings)			
Start date	2014/15						
		Project Details:	Looking at opportunities for sharing householder and /or admin back office services with adjoining authorities	Efficiencies and savings	2	2	4
End date	2017-18		The separate of the separate o				
Pro	oject 7	Project Title:	Lean review of pre-application process (part of TOM)	Improved effectiveness			
Start date	2014/15						
		Project Details:	To ensure the process is efficient and robust from a customer perspective and to investigate any further income opportunities.	income generation opportunities	6	1	6
End date	2017-18						
Pr	oject 8	Project Title:	Re-procurement of M3 or equivalent IT system	Improved effectiveness			
Start date	2014/15					_	
		Project Details:	Either M3 engage cloud based system or equivalent. Potentially shared with nearby authorities	savings through contract negotiation.	3	1	3
End date	2017-18	<u> </u>					
Pro	oject 9	Project Title:	Further develop Planning Performance agreements potential	Economic outcomes			
Start date	2014/15					2	2
End date	2017-18	Project Details:	Ensure cost neutral or better staffing levels to ensure this can be delivered	Regeneration certainty	'	2	2
		Decision Till		Colort and maior barrets			
Pro	oject 10	Project Title:		Select one major benefit			
Start date		Desired Date					0
End date		Project Details:					
Life date							

	Future Merto	on & Traffic and	l Highways									PI	anning Assun	nptions					The Corporate strategies you
Cllr Martin Whel	Iton: Cabinet Mem	ber for Regene	ration, Environ	ment & Housing	1		Anticipated	d demand		201	5/16	201	6/17	201	17/18	2018/19	2019/20	2020/21	service contributes to
Enter a bri	ief description of	your main activ	ities and object	tives below			Popula	ation		211	,569	214	,229	216	6,806	218,100	220,000	222,000	Community Plan
utureMerton is the council's le							Actual business	ses in borough						Т	вс				Local Plan
ng-term sustainability of the banancing the quality of life of	orough. Everythi	ng we do is abo	out making Mer	ton a great plac	e and		Road Network	Maintenance						Т	BC				Merton Regeneration Strategy
mancing the quality of life of	our residents.																		Climate Change Strategy
ne team plans and monitors t	he delivery of new	housing in Me	rton and suppo	rts the creation	of new	Anti	cipated non fin	nancial resour	ces	201	5/16	201	6/17	201	17/18	2018/19	2019/20	2020/21	Economic Development Strate
usineses and jobs. We managetwork of roads, footways, cyc	ge the council's Hi cleways and stree	ignway & Street It lighting are we	t Lighting contra ell maintained a	acts and ensure and safe.	the borough's		Staff (I	FTE)		5	58		51	-	48	48	48	48	Employment and Skills Action P
	-																		Health & Wellbeing Strategy
ne team also manage major t frastructure projects such as	own centre and es	state regenerati	ion projects and	d lead on the co	ordination of														Local TfL Implemetation Strate
ndon Plan and Mayor's Tran	sport Strategy.	re responsible i	or delivering ic	cally, objectives	s III tile iviayoi s														Air Quality Action Plan
	contributes to the Merton Partnership via the activities of the Sustainable Communitie						Performance	o indicator		Actual P	erformance	(A) Performa	nce Target (T	Proposed 7	Target (P)	Polarity	Deporting avale	Indicator type	Main impact if indicate
ture Merton contributes to the	contributes to the Merton Partnership via the activities of the Sustainable Communitinership (SCTP), Economic Wellbeing Group, Housing Group and Climate Change St						Performance	e indicator		2015/16(A)	2016/17(T)	2017/18(P)	2018/19(P)	2019/20(P)	2020/21(P)	Polarity	Reporting cycle	indicator type	met
oup. The team also services	the Borough Plan	Advisory Com	mittee (BPAC)	and Design Rev	view Panel		New hom	nes built		459	411	411	411	411	411	High	Annual	Outcome	Loss of Government gr
RP)							New busines	ses created		171	200	300	TBC	TBC	TBC	Low	Annual	Outcome	Loss of income
y service areas include:							New jobs	created		454	300	450	TBC	TBC	TBC	Low	Annual	Outcome	Social exclusion
generation, Economic Deve ucation, Flood Mitigation, Ur	lopment, Traffic & ban Design, man	Highways, Pla	nning Policy, Ti Community Inf	ransport Plannin rastructure Levv	ng, Road Safety		Street light re	pairs (days)		3	3	3	3	3	3	Low	Quarterly	Quality	Reduced customer ser
nagement of Vestry Hall.		-g		,			Road emerger	ncy call outs		100	100	100	100	100	100	High	Monthly	Business critical	Reduced customer ser
ervice transformations identifi obile working, increasing onli	ied in the TOM inv	olve streamline	ed processes fo	r project deliver	v. increased	Fo	ootway & Carria	geway conditio	n	100	92	95	95	95	95	High	Annual	Quality	Increased costs
obile working, increasing onli anagement records.	ne consultations a	and interactive	digitisation and	mapping of high	nway and traffic		Streetwork in	nspections		42	36	36	37	37	38	High	Quarterly	Quality	Increased costs
inagement records.	ent records.					S	treetwork permi	itting (% issued)	99.57	98	98	98	98	98	High	Monthly	Output	Loss of income
		DEPARTM	MENTAL BUDG	ET AND RESOU	RCES							2017/18 Ex	penditure					2017/18 Income	
evenue £'000s	Final Budget 2015/16	Actual 2015/16	Budget 2016/17	Forecast Variance 2016/17 P7	Budget 2017/18	Budget 2018/19	Budget 2019/20	Budget 2020/21	20				,		Employees			1	■Government grants
penditure	16,001	15,465	15,271		19,861	19,999	19,928	20,009											
mployees	2,638	2,762				2,535	2408								Premises				
remises	980	997			.,	1,097	1110	1123		160									■Reimbursements
ransport	112	105				137	139			16					Transport				

		DEPARTIV	IENTAL BUDGE	T AND RESOU	KCES			
Revenue £'000s	Final Budget 2015/16	Actual 2015/16	Budget 2016/17	Forecast Variance 2016/17 P7	Budget 2017/18	Budget 2018/19	Budget 2019/20	Budget 2020/21
Expenditure	16,001	15,465	15,271	191	19,861	19,999	19,928	20,009
Employees	2,638	2,762	2,504	31	2,354	2,535	2408	2433
Premises	980	997	961	35	1,083	1,097	1110	1123
Transport	112	105	112	-10	135	137	139	141
Supplies & Services	1,082	1,014	675	12	651	659	666	674
3rd party payments	3,040	2,903	2,575	123	2,725	2,658	2692	2725
Transfer payments	0	0	0	0	0	0	0	0
Support services	1,707	1,242	1,901	0	1,901	1,901	1901	1901
Depreciation U	6,442	6,442	6,543	0	11,012	11,012	11012	11012
Revenue £ s	Final Budget 2015/16	Actual 2015/16	Budget 2016/17	Variance 2016/17 P7	Budget 2017/18	Budget 2018/19	Budget 2019/20	Budget 2020/21
Income C	3,265	2,882	3,262	(127)	3,597	3,597	3,597	3,597
Government sants	67	67	0	0	1	1	1	1
Reimbursements	1,017	1,137	970	(177)	1,198	1,198	1198	1198
Customer & client receipts	1,684	1,678	1,795	50	1,901	1,901	1901	1901
Recharges	497	0	497	0	497	497	497	497
6								
), (
Council Funded Net Budget	12,736	12,583	12,009	64	16,264	16,402	16,331	16,412

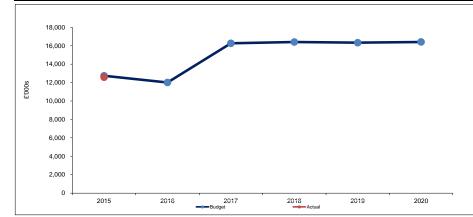
3										
Council Funded Net Budget	12,736	12,583	12.009	64	16,264	16.402	16,331	16.412		
Council i unidea Net Budget	12,730	12,363	12,009	64	10,204	16,402	16,331	10,412		
Capital Budget £'000s	Final Budget 2015/16	Actual 2015/16	Budget 2016/17	Variance 2016/17 P7	Budget 2017/18	Budget 2018/19	Budget 2019/20	Budget 2020/21		
Highways Works		1,898	1,979	0	1,919	1,922	1,627	1,627		
Transport For London		2,339	2,433	0	1,845				ER23 = (£214k)	E&R41
Footways Planned Works		1,000	1,000	0	1,000	1,000	1,000	1,000	ENV24 = (£10k) E&R34 = (£30k)	E&R32 E&R35
Town Centre Investment		2,984	2,808	(1)	700				E&R37 = (£50k)	ENV15
Morden TfL					220	2,000			ENV16 = (£65k)	ENV17
Transportation Enchancements						1,000	3,000	1,000	ERG1 (Growth) = £757k	751.)
Other		487	1,558	0	796	569	350	350	EDS reserve adjustment = (£ EDS2 reserve adjustment = (£	
										,
	0	8.708	9.778	(1)	6.480	6.491	5.977	3.977		





Summary of major budget etc changes 2017/18

2018/19



ENV16 = (£65k) ENV17 = (£35k) ERG1 (Growth) = £157k

ERG1 (Growth) = (£150k)

E&R41 = (£80k) E&R32 = (£5k) E&R35 = (£25k) ENV15 = (£148k) ENV17 = (£30k)

2020/21

2019/20

			DETAILS OF MAJOR PROJECTS (INCLUDING PROCUREMENT) - MAXIMUI Future Merton & Traffic and High				
			PROJECT DESCRIPTION	MAJOR PROJECT BENEFITS	Likelihood	Risk Impact	Score
Pro	oject 1	Project Title:	Local Plan: Estate Regeneration	Infrastructure renewal	2	impaot	000.0
Start date	2014/15	Project Details:	Working with Circle Merton Priory to deliver investment in new homes and the regeneration of High Path, Eastfields and Ravensbury estates. Supported by the preparation of a Local Plan (DPD) Also		3	2	6
End date	2024/25		working with Moat housing to coordinate investment in regenerating Pollards Hill.				
Pro	oject 2	Project Title:	Rediscover Mitcham	Infrastructure renewal			
Start date	2012-13	Project Details:	Revitalising Mitcham Fair Green and surrounding streets by investing c£6m in the public realm, local businesses, and transport proposals, working closely with local residents, the business community and Transport for London. Rediscover Canons HLF Bids (Parks for People and Townscape Heritage		2	2	4
End date	2017-18		c£2.5m)				
Pro	oject 3	Project Title:	Connecting Colliers Wood / South Wimbledon Planning Framework	Infrastructure renewal			
Start date	2014-15	Project Details:	Work with stakeholders to facilitate the regeneration and growth of Colliers Wood / South Wimbledon via preparation of GLA Development Framework (strategic masterplan, delivery of public real, new homes and town centre re-designation) Stage 1; delivery c£2.5m investment in 'Connecting Colliers		4	1	4
End date	2019-20		Wood' public realm project on track to complete summer 2015. Masterplan to follow 2015/16+				
Pro	l oject 4	Project Title:	Wimbledon Stadium	Infrastructure renewal	†		
Start date	2011-12	Project Details:	Delivery of a new stadium and associated developments, working with stakeholders on a masterplan		3	1	3
End date	2017-18		for the site following the outcome of the Sites and Policies Plan				
Pro	oject 5 I	Project Title:	Climate Change Strategy & Action Plan	Improved sustainability			
Stalddate	2014-15	Project Details:	Managing internal and external energy efficiency and renewable energy investment in the council's buildings, schools and in the wider community to reduce carbon while saving money, towards the creation of a revolving invest-to-save investment fund. Other projects include Air Quality, Greening		2	2	4
Endvdate	2018-19		Businesses, PV roll-out and District Heat & Power feasibility				
$\frac{\infty}{\omega}$	oiect 6	Project Title:	Future Wimbledon & Crossrail 2	Economic outcomes			
Start date	2014-15		Identifiying the growth potential of Wimbledon as the premier business hub in South London. Explore investment and development opprtunities linked to Crossrail 2 and improving the quality of architecture,		3	4	12
End date	2022-23	Project Details:	design and placemaking. Conference (2013) Ideas Competition (2014) Inward investment Prospectus (2015/16) Masterplan linked to Crossrail 2 (2015/16-2017/18)				
Pro	oject 7 I	Project Title:	Morden Town Centre Regeneration	Improved reputation			
Start date	2011/12	Project Details:	Growth, investment and intensification to support regeneration in Morden. Strategic Planning Policies (2011-2013) Development Brief with TFL for Morden Station (2014) Major scheme bid to TFL for public realm overhaul and gyratory removal (2015/16) GLA Housing Zone bid (2014/2016) Development		3	2	6
End date	2019-20		Partner selection (2015/16-2016/17) Physical project delivery c2017/18				
Pro	oject 8	Project Title:	Economic Development Strategy and Action Plans	Improved reputation	1		
Start date	2012-13	- Project Details:	Inward Investment and Business Retention Strategy. Employment and Skills Strategy. Merton		2	1	2
End date	2016-17	·	Business Support Service. Merton Micro Loan and Business Loan Fund.				
Pro	oject 9 	Project Title:	Smarter travel: road safety	Improved reputation			
Start date	2013-14	Project Details:	Running various programmes to improve road safety and encourage smarter and healthier travel choices, including adult and children cycle training, walk to school, motorcycle and learner driver training. Reduces road related injuries and helps Merton deliver its share of the Mayor's Transport		2	2	4
End date	2017-18		Strategy.				
Pro	oject 10 I	Project Title:	Borough Cycling Initiatives	Improved reputation			
Start date	2014-15	Project Details:	TFL Quietways funding for cycling infrastructure improvements. TFL Major Scheme bid for Wimbledon Town Centre cycle segregation scheme (2014/15-2017/18)		2	1	2
End date	2024-26		Tomi Contro Cycle Segregation Scrience (2014/10-2017/10)				

			P	lanning Assun	nptions					The Corporate strategies your
Anticipated demand	201	5/16	201	6/17	201	7/18	2018/19	2019/20	2020/21	service contributes to
Population	211,	,569	214	,229	216	5,806	219,316	213,497	212,180	Asset Management Plan
No. of Children & Young People aged 8-17 in west of borough	7,9	900	8,0	050	8,	200	8,700	12,407	12,445	Children & Young person's Plan
Population of most disadvantaged wards	126,	,850	127	,540	128	3,100	104,155	100,227	99,841	Cultural Strategy
Users of Merton's Leisure Centres	832	677	841	004	878	3105	942,592	970,026	999,078	Community Plan
Anticipated non financial resources	201	5/16	201	6/17	201	7/18	2018/19	2019/20	2020/21	Open Spaces Strategy
Staff (FTE)	14.	.25	13	3.6	7	7.8	7.8	7.8	7.8	Social Inclusion Strategy
Accommodation	7	7		7		7	7	7	7	Voluntary Sector Strategy
Volunteers	2	0	2	20	:	20	20	20	20	
Staff seasonal	3	0	3	80	;	30	30	30	30	
Performance indicator							Polarity	Penorting cycle	Indicator type	Main impact if indicator not
i enormance mulcator	2015/16(A)	2016/17(P)	2017/18(P)	2018/19(P)	2019/20(P)	2020/21(P)	lolanty	Reporting cycle	indicator type	met
Income £ from Merton Active Plus	53,460	60,000	60,000	60,000	60,000	60,000	High	Monthly	Business critical	Loss of income
Income £ from Watersports Centre	358,661	387,000	397,000	402,000	402,000	402,000	High	Monthly	Business critical	Loss of income
14-25 yr old Fitness Centre Participation at leisure centres	114,122	106,000	106,000	106,000	108,120	109,546	High	Monthly	Output	Reduced uptake of service
% residents rating facilities Good to Excellent	n/a	45.5	46.0	48.0	48.0	48.0	High	Quarterly	Output	Reduced customer service
Total Number of Users of Merton's Leisure Centres	830,790	841,004	878,105	942,592	970,026	999,078	High	Annual	Outcome	Reduced customer service
Total Number of Users of Polka Theatre	92,609	93,916	94,600	95,000	89,500	97,000	High	Quarterly	Output	Reduced uptake of service
	Population No. of Children & Young People aged 8-17 in west of borough Population of most disadvantaged wards Users of Merton's Leisure Centres Anticipated non financial resources Staff (FTE) Accommodation Volunteers Staff seasonal Performance indicator Income £ from Merton Active Plus Income £ from Watersports Centre 14-25 yr old Fitness Centre Participation at leisure centres % residents rating facilities Good to Excellent Total Number of Users of Merton's Leisure Centres	Population 211	Population 211,569 No. of Children & Young People aged 8-17 in west of borough 7,900 Population of most disadvantaged wards 126,850 Users of Merton's Leisure Centres 832677 Anticipated non financial resources 2015/16 Staff (FTE) 14.25 Accommodation 7 Volunteers 20 Staff seasonal 30 Performance indicator 2015/16(A) 2016/17(P) Income £ from Merton Active Plus 53,460 60,000 Income £ from Watersports Centre 358,661 387,000 14-25 yr old Fitness Centre Participation at leisure centres 114,122 106,000 % residents rating facilities Good to Excellent n/a 45.5 Total Number of Users of Merton's Leisure Centres 830,790 841,004	Population 211,569 214	Population 211,569 214,229	Population 211,569 214,229 216	Population 211,569 214,229 216,806 No. of Children & Young People aged 8-17 in west of borough 7,900 8,050 8,200	Population 211,569 214,229 216,806 219,316	Population 211,569 214,229 216,806 219,316 213,497	Population 211,569 214,229 216,806 219,316 213,497 212,180

- Develop and implement plans to de-silt and mitigate flood risk at Wimbledon Park Lake	Staff seasonal] 3	0	3	80	;	30	30	30	30	
- Commence plans to implement Wimbledon Park Master Plan	Performance indicator	Actua	l Performan	ce (A) Perform	ance Target (1	T) Proposed T	arget (P)	Polarity	Reporting cycle	Indicator type	Main impact if indicator not
- Develop options appraisal for Wimbledon Park Watersports and implement agreed option	renormance indicator	2015/16(A)	2016/17(P)	2017/18(P)	2018/19(P)	2019/20(P)	2020/21(P)	Polarity	Reporting cycle	indicator type	met
- Commission culture and sports services - Deliver borough participation in Ride London, Mini Marathon, etc.	Income £ from Merton Active Plus	53,460	60,000	60,000	60,000	60,000	60,000	High	Monthly	Business critical	Loss of income
- Manage leisure centres, New Wimbledon Theatre agreements; Polka and Attic grants and Morden Assembly	Income £ from Watersports Centre	358,661	387,000	397,000	402,000	402,000	402,000	High	Monthly	Business critical	Loss of income
Hall	14-25 yr old Fitness Centre Participation at leisure centres	114,122	106,000	106,000	106,000	108,120	109,546	High	Monthly	Output	Reduced uptake of service
Increase income and reduce costs Increase participation and engagement	% residents rating facilities Good to Excellent	n/a	45.5	46.0	48.0	48.0	48.0	High	Quarterly	Output	Reduced customer service
	Total Number of Users of Merton's Leisure Centres	830,790	841,004	878,105	942,592	970,026	999,078	High	Annual	Outcome	Reduced customer service
	Total Number of Users of Polka Theatre	92,609	93,916	94,600	95,000	89,500	97,000	High	Quarterly	Output	Reduced uptake of service

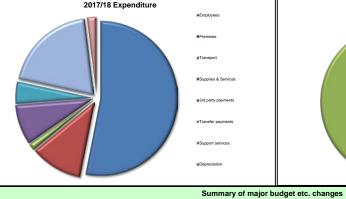
		DEPARTI	MENTAL BUDG	ET AND RESO	URCES						2017/18 E	Expenditure				2017/18 Income	
Revenue £'000s	Final Budget 2015/16	Actual 2015/16	Budget 2016/17	Forecast Variance 2016/17 P7	Budget 2017/18	Budget 2018/19	Budget 2019/20	Budget 2020/21					■Employees				■Government grants
Expenditure	2,113	2,277	2,268	57	2,053	2,065	2,082	2,099									
Employees	706		697	-9	518	526		541					■Premises				
Premises	122		278			286	290	294									■Reimbursements
Transport	8	12	8	2		8	8	8	//				■Transport				
Supplies & Services	282		282						//				- Hansport				
3rd party payments	198		126	16				96									■Customer & client receipts
Transfer Payments Support services	383		389		·			389					■Supplies & Services				
Depreciation	409		488					493								"//	
Revenue £'000s	Final Budget 2015/16	Actual 2015/16	Budget 2016/17	Variance 2016/17 P7	Budget 2017/18	Budget 2018/19	Budget 2019/20	Budget 2020/21					■3rd party payments				■Recharges
Income Government grants Reimbursements	1,095	1,085	1,251	(134)	1,156	1,261	1,261	1,261									
Government grants	0									4			■Transfer Payments				■Reserves
Reimbursements	244		160					77									
Customer & client receipts	500	656	733			826	826	826					■Support services				-
Recharges	351	368	358	0	358	358	358	358									■Capital Funded
Reserves Capital Funded																	- Capital I dilucu
Council Funded Net Budget	1,018	1,192	1,017	(77)	897	804	821	838					■Depreciation				-
- I under Net Budget	· ·	ŕ															
Capital Budget £'000s	Final Budget 2015/16	Actual 2015/16	Budget 2016/17	Variance 2016/17 P7	Budget 2017/18	Budget 2018/19	Budget 2019/20	Budget 2020/21					Summary of	major budget etc	changes		
Morden Leisure Centre	2010/10	508	1,574		8,319	567	8	2020/21						2017/18			
Wimb Pk Lake de-silting			,-	0	250	1,250			R1 = (£5k)								
Other		135	399	0	450		250	250	R2 = (£10k)								
					100		200	200	R3 = (£16k)								
				-	1				V11 = (£59k)								
									V23 = (£89k)								
									. (/								
				ļ													
	0	643	1,973	0	9,019	2,117	258	250						2018/19			
1,400									R1 = (£4k) R2 = (£5k) R4 = (£100k)								
1,200																	
1,000 -																	
		_	-											2019/20			
			—	-		•	-							2019/20			

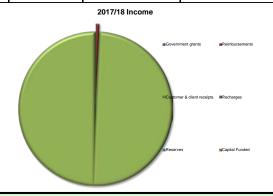
2020/21

			DETAILS OF MAJOR PROJECTS (INCLUDING PROCUREMENT) Leisure & Cultural Dev				
			PROJECT DESCRIPTION	MAJOR PROJECT BENEFIT		Risk	
Proj	ect 1	Project Title:	Morden Leisure Centre	Improved customer experience	Likelihood	Impact	Score
Start date	2014	-	Deliver a new Morden Leisure Centre as a family friendly and community leisure centre to replace Morden Park Pools. Decommission and demolish the existing Morden Park Pools and reinstate the		4	2	8
End date	2019	1 Tojout Details.	land to fit in with the Morden Park landscape				
Proj	ect 2	Project Title:	Leisure Centres Contract	Improved efficiency (savings)			
Start date End date	2016	- Project Details:	Vary the Leisure Centre Contract to take account of the new Morden Leisure Centre		2	2	4
		Duning t Title	Invalence of the Wimbledon Bark Lake Flood Biole 9 Decition Blone	Disk reduction and compliance			
Proj	ect 3	Project Title:	Implement the Wimbledon Park Lake Flood Risk & De-silting Plans	Risk reduction and compliance			
Start date	2017	- Project Details:	Develop solutions and plans to de-silt and implement flood risk requirements to deliver solutions for the lake. Procure and implement the solutions		2	2	4
End date	2020						
Proj	ect 4	Project Title:	Wimbledon Park Watersports and Outdoor Adventure Centre	Economic outcomes			
Start date	2017	Project Details:	Commission works to determine the most effective management solution for this service. Implement the solution.		4	2	8
End date	2019	Project Title:	Customer Relationship Management & Other Service Technological Requirements	Improved customer experience			
	501 5	r roject ride.	Customer Relationship management & Other Service rechnological Requirements	improved customer experience			
Start date	2015		Deliver future culture and sports services through corporate technological solutions including the		2	2	4
Emandate	2018	Project Details:	CRM system for interfacing with customers.				
- Proj	ect 6	Project Title:	Restructure Staff Team following Phase C & Staff Reductions	Improved efficiency (savings)			
Start date	2016	- Project Details:	TUPE staff out to contractors as part of Phase C Contract. Restructure & reorganise the remaining Leisure & Culture Development & Greenspaces Team's functions, products & services, budgets into		2	2	4
End date	2018		one combined service following the implementation of the Phase C contract				
Proj	ect 7	Project Title:	Commission and Contract Culture and Sports Services	Improved customer experience			
Start date	2016	Project Details:	Increasing participation & engagement in the arts, culture, sport, physical activity and well-being activities through commissioned and contracted services in line with the Culture and		2	2	4
End date	2021		Sport Framework as well as priority needs				
Proj	ect 8	Project Title:					
Start date		Project Details:			2	2	4
End date							
Proj	ect 9	Project Title:					
Start date		Project Details:			2	2	4
End date		.,					
Proje	ct 10	Project Title:					
Start date		Project Details:			2	2	4
End date							

		Parking										Die	nning Assun							The Corporate strategies your
Olla Bassa O	arrod: Cabinet N			O Davidson			A 41 - 1 4	ed demand		201	5/16		inning Assun 16/17		7/18	2018/	10	2019/20	2020/21	service contributes to
	f description of v							lent permits issue	a		320		.0041		21,043	(5%) 24		(5%) 22,095	2020/21	Select your strategies
								ors permits issue		227			9.242		•	. ,		. , .		Select your strategies
The service is required to enforc and ensuring residents and blue Surplus income generated by tra	badge holders ha	eve the ability to	park in bays the	ey have a permit			Number of visit	ors permits issued	u .	221	,000	23	9,242	(5%) 2	251,204	(10%) 26	13,764	(5%) 276,953		
Objectives						Aı	nticipated non	financial resourc	ces	201	5/16	20	16/17	201	7/18	2018/	19	2019/20	2020/21	
enforce parking regulations ac to implement measures to imp						-		f (FTE)		86	.20	9	3.27	83	3.57	83.5	7	83.57		
Number Plate Recognition (ANP compliance and ease congestion	R) cameras at bu	is lane and mo	ving traffic locati	ons. This will imp	prove			nsport		1	15		12		12	12		12		
to maintain a survey of parking				rking spaces and	the charging															•
structure to monitor the borough 's parki	in a infrantructure t	la anaura that	la actiona aubicat	t to rogulatory age	ntrolo oon ho															
effectively enforced thus improv	ing compliance ar	nd ultimately co	ongestion	,			Performan	nce indicator				,	ance Target (<i>,</i> .	• ,	Polar	itv	Reporting cycle	Indicator type	Main impact if indicator not
to take account in business place.											. ,		2018/19(P)	2019/20(P)	2020/21(P)		,			met
allowing business premises to be parking spaces in existing CPZ's							, , , , ,	issued within 5-7	,.	94%	90%	90%	90%	90%		High	1	Monthly	Outcome	Loss of income
parting opacion in existing of 20	and procedure in t	arodo miir no o	ona onou panang	, 10 1111 00000 01				TE (12 month roll	0 0,	15.50	9	8	8	8		Low		Quarterly	Quality	Loss of income
In January 2016 Public Space C		m was amalgar	nated with Parki	ng Services and	changed the	F	ercentage of ca	ises won at PATA	AS	56.47%	54%	54%	54%	54%		High	1	Monthly	Business critical	Loss of income
sections title to Parking and CCT The core activity is to review the		sturo processo	oc and the numb	or of CCTV con	norac	F	ercentage of ca	ises lost at PATA	NS.	23%	21%	21%	21%	21%		Low	/	Monthly	Business critical	Loss of income
throughout the borough with the residents, customers and our pa	aim of achieving	efficiencies w	ithout reducing t	he level of service	ce to the	Percentage of		ouncil does not co w evidence	ontest at PATAS	20.8%	25%	25%	25%	25%		Low	,	Monthly	Business critical	Loss of income
						Percenta	ge of Public Spa	ace CCTV camera	as working	n/a	95%	95%	95%	95%		High	1	Monthly	Business critical	Reduced service delivery
		DEPART	MENTAL BUDG	SET AND RESO	URCES						2	017/18 Ex	penditure						2017/18 Income	
Revenue £'000s	Final Budget 2015/16	Actual 2015/16	Budget 2016/17	Forecast Variance 2016/17 P7	Budget 2017/18	Budget 2018/19	Budget 2019/20	Budget 2020/21						,	mEmployees					
Expenditure	5,872	6,426	5,426	152	5,736	5,727	5,778	5,829							■Premises					■Government grants ■Reimbursements
Employees	3,177	3,106			3,045			3,139				WIII								
Premises	641	639			626			645				W			Transport					
Transport Supplies & Services	124 503	1.108			82 477	84 425		87 440				M								
2rd party payments	503	1,108	3//		4//	425	433	440				W								A

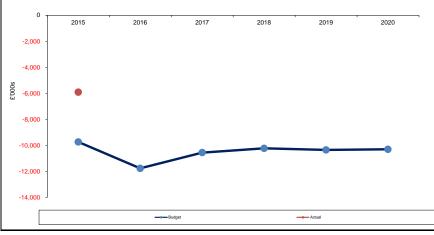
Revenue £'000s	Final Budget 2015/16	Actual 2015/16	Budget 2016/17	Forecast Variance 2016/17 P7	Budget 2017/18	Budget 2018/19	Budget 2019/20	Budget 2020/21
Expenditure	5,872	6,426	5,426	152	5,736	5,727	5,778	5,829
Employees	3,177	3,106	2,945	75	3,045	3,076	3,108	3,139
Premises	641	639	619	3	626	632	638	645
Transport	124	106	124	20	82	84	85	87
Supplies & Services	503	1,108	377	54	477	425	433	440
3rd party payments	264	227	265	0	268	272	276	280
Transfer payments	0	0	0	0	0	0	0	C
Support services	1,031	1,108	1,020	0	1,126	1,126	1,126	1,126
Depreciation	132	132	76	0	112	112	112	112
Revenue '000s	Final Budget 2015/16	Actual 2015/16	Budget 2016/17	Variance 2016/17 P7	Budget 2017/18	Budget 2018/19	Budget 2019/20	Budget 2020/21
Income	15,604	12,331	17,188	(467)	16,285	15,948	16,125	16,125
Government grants	0	0	0	0	0	0	0	C
Reimbursements	118	126	0	38	117	117	117	117
Customer € client receipts	15,486	12,205	17,188	(505)	16,168	15,831	16,008	16,008
Recharges								
Reserves								
Capital							_	
Council Funded Net Budget	(9,732)	(5,905)	(11,762)	(315)	(10,549)	(10,221)	(10,347)	(10,296)





									_
Capital Budget £'000s	Final Budget 2015/16	Actual 2015/16	Budget 2016/17	Variance 2016/17 P7	Budget 2017/18	Budget 2018/19	Budget 2019/20	Budget 2020/21	
Parking		100	756	(20)			60		L
Other		150	174	0	156	150	150	150	1
									Į į
									1 2
									ÌÈ
									E
									1
	0	250	930	(20)	156	150	210	150	L

Now includes CCTV budgets (previously within Safer Merton)
EV11 = (£125k) E8.R7 = (£163k)
EAR8 = £1,540k ENV02 = (£190k)
ENV03 = (£45k) ENV04 = (£250k)
ENV05 = (£70k) ENV06 = (£46k)
ENV33 = (£250k)
ANPR income reduction = £250k



E&R7 = (£163k) E&R8 = £500k ENV07 = (£60k)

ENR2 = (£44k) ENR3 = (£33k) ENR4 = (£100k)

2020/21

2019/20

2017/18

2018/19

			DETAILS OF MAJOR PROJECTS (INCLUDING PROCUREMENT) - Parking	MAXIMUM OF 10 OVER THE FOUR YEAR PERIOD			
			PROJECT DESCRIPTION	MAJOR PROJECT BENEFIT	1.91.491.44	Risk	
P	Project 1	Project Title:	Tackling Traffic Congestion	Improved effectiveness	Likelihood	Impact	Score
Start date	2015-2016	Project Details:	Replace the existing Bus Lane and Moving Traffic enforcement cameras and back office system with an Automatic Number Plate Recognition (ANPR) to enable unmanned enforcement of the above type	The improvement of traffic congestion that will lead to improved bus journey times, traffic flows, pollution	2	1	2
End date	2017-18		of enforcement contraventions.	and the safety of pedestrians and cyclists.			
P	Project 2	Project Title:	Cashless parking	Improved customer experience			
Start date	2013-14	Project Details:	Rollout a cashless/mobile phone payment service for on and off-street parking charges, permits and suspensions.	Improved customer service by allowing motorists to purchase paid for parking without the need for cash.	2	1	2
End date	2017-18	Project Title:	Investment in Public Space CCTV	Improvement in Public safety			
	Project 3	Project fille:	investment in rubiic space corv	improvement in Public salety			
Start date	2015-2016	Project Details:	Replace existing public space CCTV equipment On Street and in the back office CCTV suite		2	1	2
End date	2017-18						
P	Project 4	Project Title:	Review CEO Shift Patterns	More efficient use of resources			
Start date	01/04/2016						
End date	2017-18	Project Details:	Consult on the introduction of a more efficient shift patterns		2	1	2
P	Project 5	Project Title:	Review CCTV Shift Patterns	More efficient use of resources			
Sta rt date	01/04/2016	Project Details:	Consult on the introduction of a more efficient shift patterns		2	1	2
Er ro date	2017-18						
	Project 6	Project Title:	Enforcement of pavement parking as a result of a new policy	Improve conditions for pedestrians using the pavements			
Start date	01/04/2016	Project Details:	Stop inconsiderate parking on pavements by motorists		2	1	2
End date	Continuous						
Р	roject 7	Project Title:		Select one major benefit			
Start date		Project Details:					0
End date							
Р	roject 8	Project Title:		Select one major benefit			
Start date		Drois et Deteile					0
End date		Project Details:					
P	Project 9	Project Title:		Select one major benefit			
Start date		Droje et Deteile					0
End date		Project Details:					
Pr	roject 10	Project Title:		Select one major benefit	<u> </u>	1	
Start date		Droingt Dataile					0
End date		Project Details:					

	Commissio Parks & Gro		The service events from	maintains and small commu	d develops Me	rton's parks & o	open spaces including s. There are currently i	the management of a cer in excess of 100 separate	netery service, and a va	ried programme of outdoor		
	Select your Cabinet		ortfolio		ł		• -			·		
	Service F	Providers:										
	Idverde	e UK Ltd										
]							
					Pla	nning Assump	otions					The Corporate strategies the
	Anticipated demand		201	15/16	201	6/17	2017	7/18	2018/19	2019/20	2020/21	service contributes to
Increased s	sports pitch demand (Total numbe	er of bookings)	1	1%	1	%	1	%	1%	1%	1%	Open Space Strategy
Attendance a	at major community outdoor events	s (No. of people)	55	,000	55,	000	60,	000	60,000	60,000	60,000	
N	Number of funerals at LBM cemete	eries	2	10	2	15	22	20	240	260	260	
A	Anticipated non financial resour	rces	201	15/16	201	6/17	201	7/18	2018/19	2019/20	2020/21	
	Idverde UK Ltd					Sufficient resources to p			vide service			
			_					(5)				
			Performance Targets 2015/16(T) 2016/17(T) 2		gets (T) & Provi	isional Perforn	nance Targets	(P)				Main impact if indicator not
Pa	Performance indicator				1	1			Polarity	Reporting cycle	Indicator type	Main impact if indicator not met
\odot	Performance indicator ints % satisfaction with parks & gre	en spaces	2015/16(T) 73	2016/17(T) 74	2017/18(P)	2018/19(P)	2019/20(P)	2020/21(P)	Polarity High	Reporting cycle Annual	Indicator type Perception	
Re siden		-	2015/16(T)	2016/17(T)	1	1						met
Young peo	nts % satisfaction with parks & gre oples % satisfaction with parks & o Number of Green Flags	green spaces	2015/16(T) 73	2016/17(T) 74	1	1			High	Annual	Perception	met Reputational risk
Young peo	nts % satisfaction with parks & gre	green spaces	2015/16(T) 73 72	2016/17(T) 74 73	1	1			High High	Annual Biennial	Perception Perception	Reputational risk Reputational risk
Young peo	nts % satisfaction with parks & gre oples % satisfaction with parks & o Number of Green Flags	green spaces	2015/16(T) 73 72 5	2016/17(T) 74 73 5	1	1			High High High	Annual Biennial Annual	Perception Perception Quality	Reputational risk Reputational risk Reputational risk
Young peo	nts % satisfaction with parks & gre oples % satisfaction with parks & o Number of Green Flags	green spaces	2015/16(T) 73 72 5	2016/17(T) 74 73 5	1	1			High High High	Annual Biennial Annual	Perception Perception Quality	Reputational risk Reputational risk Reputational risk
Young peo	nts % satisfaction with parks & gre oples % satisfaction with parks & o Number of Green Flags	green spaces	2015/16(T) 73 72 5	2016/17(T) 74 73 5	1	1			High High High	Annual Biennial Annual	Perception Perception Quality	Reputational risk Reputational risk Reputational risk
Young peo	nts % satisfaction with parks & gre oples % satisfaction with parks & o Number of Green Flags	green spaces	2015/16(T) 73 72 5	2016/17(T) 74 73 5	1	1			High High High	Annual Biennial Annual	Perception Perception Quality	Reputational risk Reputational risk Reputational risk
Young peo	nts % satisfaction with parks & gre oples % satisfaction with parks & g Number of Green Flags Number of outdoor events in park	green spaces	2015/16(T) 73 72 5 130	2016/17(T) 74 73 5	1	1			High High High High	Annual Biennial Annual Monthly	Perception Perception Quality Perception	Reputational risk Reputational risk Reputational risk
Young peo	nts % satisfaction with parks & gre oples % satisfaction with parks & g Number of Green Flags Number of outdoor events in park	green spaces rks	2015/16(T) 73 72 5 130	2016/17(T) 74 73 5 130	2017/18(P)	1			High High High High	Annual Biennial Annual	Perception Perception Quality Perception	Reputational risk Reputational risk Reputational risk
Young peo	nts % satisfaction with parks & gre oples % satisfaction with parks & g Number of Green Flags Number of outdoor events in park	green spaces	2015/16(T) 73 72 5 130	2016/17(T) 74 73 5	1	1			High High High High	Annual Biennial Annual Monthly	Perception Perception Quality Perception	Reputational risk Reputational risk Reputational risk
Young peo	nts % satisfaction with parks & greoples % satisfaction with parks & game Number of Green Flags Number of outdoor events in park	green spaces rks Incial Informa Budget	2015/16(T) 73 72 5 130	2016/17(T) 74 73 5 130	2017/18(P)	1			High High High High	Annual Biennial Annual Monthly	Perception Perception Quality Perception	Reputational risk Reputational risk Reputational risk
Young peo	nts % satisfaction with parks & greoples % satis	green spaces rks Incial Informa Budget	2015/16(T) 73 72 5 130 ation Budget 2018/19	2016/17(T) 74 73 5 130	2017/18(P)	1			High High High High	Annual Biennial Annual Monthly	Perception Perception Quality Perception	Reputational risk Reputational risk Reputational risk
Young peo	nts % satisfaction with parks & greoples % satis	rks Incial Informa Budget 2017/18	2015/16(T) 73 72 5 130 ation Budget 2018/19 0	2016/17(T) 74 73 5 130 Budget 2019/20 0	Budget 2020/21	1			High High High High	Annual Biennial Annual Monthly	Perception Perception Quality Perception	Reputational risk Reputational risk Reputational risk
Young peo	nts % satisfaction with parks & greoples % satis	green spaces rks Incial Informa Budget	2015/16(T) 73 72 5 130 ation Budget 2018/19	2016/17(T) 74 73 5 130	2017/18(P)	1			High High High High	Annual Biennial Annual Monthly	Perception Perception Quality Perception	Reputational risk Reputational risk Reputational risk

Budget

2017/18

308

28

336

Budget

2017/18

201 34

235

Capital Expenditure

Parks Investment

Other

Budget

2017/18

295

295

Budget

2017/18

300

300

			DETAILS OF MAJOR P Parks & Green S	ROJECTS			
			PROJECT DESCRIPTION	MAJOR PROJECTS BENEFITS		Risk	
	aia at 4	Design Titl	1 ROULD'I DEGORII TION	MAJON PROJECTS BENEFITS	Likelihood	Impact	Score
Start date	oject 1	Project Title: Project Details:					0
End date	oject 2	Project Title:					
Start date		Project Details:					0
End date	oject 3	Project Title:					
Start date		Project Details:					0
End date	oject 4	Project Title:					
Start date		Project Details:					0
Pro	oject 5	Project Title:					
Start bate CO End date		Project Details:					0
O Pro	oject 6	Project Title: Project Details:					0
End date	oject 7	Project Title:					
Start date End date		Project Details:					0
Start date	oject 8	Project Title: Project Details:					0
End date	oject 9	Project Title:					
Start date		Project Details:					0
End date	oject 10	Project Title:					
Start date		Project Details:					0
End date							

To ensure that all property transactions To maintain an accurate fector of the pt the council's accounts. (Section 151) To manage the councils investment pot that it has the accommodation necessar regeneration, deal with occupation of council to the council tou	ription of your main act s provide value for mone or property assets of the cc partfolio to maximise incor any to support its service outfolio to maximise incor any to support its service outfolio maximise incore in the service of	vities and object y and comply wit uncil and to prov ne, managing the s at a standard it nd Travellers an outal receipts. Co ms for compensa d by transparens ing for other auti ion thriough clos of Corporate Sen ceipts and excee	tives below th statute ide asset valuatie e councils asset to can afford. To s d lead the Integrammunity Right to y agenda under formes on special er working with f	ions to support	Th Th	The number of p The number of he number of pro	proposed disposed proposed lettings roposed rent revieu commercial proper	s. ews	2015/ 4 8 21		2010 TE	BC	20 1 T	17/18 BC 8	2018/19 TBC 8	2019/20 TBC 8	2020/21	The Corporate strategies your service contributes to Corporate Asset Management Plar Economic Development Strategy
Enter a brief descr To ensure that all property transactions To maintain an accurate record of the r the councils accounts. (Section 157) To manage the councils investment poor the councils accounts. (Section 157) To manage the councils investment poor to manage the councils investment poor tegeneration, deal with occupation of the came to deliver a programme of proper manage applications for community as To maintain publicly available list of pr 2011. Old will lead to increased efficie This may impact on the timing of sales Objectives ocmplete Asset Valuations to timetate of the programme of property disposa ocritically examine operational propert business plan maximise revenue income by letting provide timely advice to inform regen ensure team is arranged to support of	ription of your main act s provide value for mone or property assets of the cc partfolio to maximise incor any to support its service outfolio to maximise incor any to support its service outfolio maximise incore in the service of	vities and object y and comply wit uncil and to prov ne, managing the s at a standard it nd Travellers an outal receipts. Co ms for compensa d by transparens ing for other auti ion thriough clos of Corporate Sen ceipts and excee	tives below th statute ide asset valuatie e councils asset to can afford. To s d lead the Integrammunity Right to y agenda under formes on special er working with f	ions to support	Th Th	The number of p The number of he number of pro- he number of co nticipated non f	proposed disposa proposed lettings oposed rent revie ommercial proper	s. ews	4 8 21		TE 8	BC	Т	вс	TBC 8	TBC	2020/21	Corporate Asset Management Plar Economic Development Strategy
To ensure that all property transactions or maintain an accurate record of the pie councils accounts. (Section 161) or amange the councils investment potal that the accommodation necessa segeneration, deal with occupation of cleam to deliver a programme of proper the property of the provided maintained the property of the provided maintained the provided	s provide value for more properly assets of the cc ortfolio to maximise incor any to support its service council land by Gypsies : trity sales to maximise cases to be listed and claid exception of the council of the council that of the council to examine the council it vacant property everation projects	y and comply wit uncil and to prov ne, managing the s at a standard it ind Travellers an pital receipts. Co ms for compense d by transparenc ing for other auti ion thriough clos	th statute ride asset valuation asset valuation of can afford. To side lead the Integramment with the control of the control o		Th Th	The number of he number of conticipated non f	proposed lettings roposed rent revie ommercial proper	s. ews	8 21		8				8			Economic Development Strategy
ne council's accounts, (Section 151) or manage the councils investment point in this the accommodation necessitation and the section of the seam to deliver a programme of proper panage applications for community as manage applications for community as manage applications for community as the section of th	ortfolio to maximise incor any to support its service council land by posses a council land by posses a service in the possibility of a corperty assest as require ency the possibility of a cuelopment and regenera s and capital receipts. bele agreed with Director als to maximise capital re ty to ensure the council I vacant property vacant property reation projects	ne, managing the sat a standard it and Travellers an initial receipts. Coms for compensa du by transparence ting for other authorn thriough clos of Corporate Senceipts and excee	e councils asset to can afford. To side and the Integrammunity Right to attion. Ty agenda under morities on special cer working with formal with formal and the second special cer working with formal and the second second special second sec		Th Th	he number of pro he number of co nticipated non f	roposed rent review ommercial proper	ews	21			U		U		ŏ		
le councils accounts, (Section 151) or manage the councils investment point it has the accommodation necessition and it has the accommodation necessition and it has the accommodation necessation deliver a programme of proper amage applications for community as manage applications for community as managed applications for community as the significantly of mixing economic devices a significantly of mixing economic devices and the significantly of mixing economic devices are proposed to the significant of	ortfolio to maximise incor any to support its service council land by posses a council land by posses a service in the possibility of a corperty assest as require ency the possibility of a cuelopment and regenera s and capital receipts. bele agreed with Director als to maximise capital re ty to ensure the council I vacant property vacant property reation projects	ne, managing the sat a standard it and Travellers an initial receipts. Coms for compensa du by transparence ting for other authorn thriough clos of Corporate Senceipts and excee	e councils asset to can afford. To side and the Integrammunity Right to attion. Ty agenda under morities on special cer working with formal with formal and the second special cer working with formal and the second second special second sec		Th	he number of co	ommercial proper					21		21	21	21		Medium term Financial Strategy
bjectives complete Asset Valuations to timetab drive programme of property disposa critically examine operational propert usiness plan maximise revenue income by letting provide timely advice to inform regen ensure team is arranged to support o	ble agreed with Director als to maximise capital re ty to ensure the council I vacant property eration projects	of Corporate Serviceipts and excee	vices ed target	support rated Project o Bid -to r Localism Act alisms and Future Merton.		nticipated non f		uco			39			394	394	394		wedium term rinancial Strategy
bjectives complete Asset Valuations to timetab drive programme of property disposa critically examine operational propert usiness plan maximise revenue income by letting provide timely advice to inform regen ensure team is arranged to support o	ble agreed with Director als to maximise capital re ty to ensure the council I vacant property eration projects	of Corporate Serviceipts and excee	vices ed target	r Localism Act alisms and Future Merton.	Ar				394 2015/		201			17/18	2018/19	2019/20	2020/21	
bjectives complete Asset Valuations to timetab drive programme of property disposa critically examine operational propert usiness plan maximise revenue income by letting provide timely advice to inform regen ensure team is arranged to support o	ble agreed with Director als to maximise capital re ty to ensure the council I vacant property eration projects	of Corporate Serviceipts and excee	vices ed target	r Localism Act alisms and Future Merton.		Jilli		Les	5.60			85		.60	4.60	4.60	2020/21	-
Dejectives complete Asset Valuations to timetab drive programme of property disposa critically examine operational propert usiness plan maximise revenue income by letting provide timely advice to inform regen ensure team is arranged to support o	ble agreed with Director als to maximise capital re ty to ensure the council I vacant property eration projects	of Corporate Serviceipts and excee	vices ed target	Future Merton.			I (FIE)		5.00	,	4.0	.03			4.00	4.00		
Dejectives complete Asset Valuations to timetab drive programme of property disposa critically examine operational propert usiness plan maximise revenue income by letting provide timely advice to inform regen ensure team is arranged to support o	ble agreed with Director als to maximise capital re ty to ensure the council I vacant property eration projects	of Corporate Serviceipts and excee	vices ed target	l l														
complete Asset Valuations to timetable drive programme of property disposa critically examine operational propert usiness plan maximise revenue income by letting maximise revenue income by letting provide timely advice to inform regen ensure team is arranged to support o	als to maximise capital re ty to ensure the council I vacant property neration projects	ceipts and excee	ed target															
drive programme of property disposa critically examine operational property usiness plan maximise revenue income by letting provide timely advice to inform regen e ensure team is arranged to support o	als to maximise capital re ty to ensure the council I vacant property neration projects	ceipts and excee	ed target	,	-				Actual Por	rformanco (A	\ Dorformano	ce Target (T) F	Dronocod T	arget (P)			l	Main insurant if in director of
usiness plan maximise revenue income by letting in maximise revenue income by letting provide timely advice to inform regen ensure team is arranged to support o	vacant property neration projects	as the minimum				Performan	nce indicator			2016/17(T)			2019/20(P)	2020/21(P)	Polarity	Reporting cycle	Indicator type	Main impact if indicator no met
maximise revenue income by letting , provide timely advice to inform regen ensure team is arranged to support o	vacant property neration projects objectives.		necessary to	support the	% \/	/acancy rate of n	prop. owned by c	ouncil	0.33	3.5		3.3	3.3	2020/21(P)	Low	Quarterly	Outcome	Loss of income
ensure team is arranged to support o	neration projects objectives.			,			by tenants Inc. bu		6.43	8.0	3.3 8.0	8.0	8.0	 	Low	Quarterly	Outcome	Loss of income
	,			,	70 DCDI		Valuations	1311103303	97	150	150	150	150	 	High	Annual	Business critical	Breach statutory duty
				,		7,0001 1	Valuationio		51	100	130	100	100	 	g	71111001	Dubinious critical	Broderi dididiciry daly
<u> </u>				,										-				
				,										-				
				,					 					† †				
				,								 		 				
				,										† †				
	DEPAR	TMENTAL BUDG	GET AND RESO	URCES	•						1746 -				Л	•	004745	
		1	Forecast	1	1					20	017/18 Exp	enditure			<u>JI</u>		2017/18 Income	
	l Budget Actual	Budget	Variance	Budget	Budget	Budget	Budget							=F	<u> </u>			
20	015/16 2015/16	2016/17	2016/17 P7	2017/18	2018/19	2019/20	2020/21						'	■Employees	<u>JI</u>			■Government grants
penditure	2,250 2,13			2,059											<u> </u>			=
nployees	275 22			211]					1	■Premises	<u> </u>			
emises ansport	283 19	176	48	178	163	165	168	1	1						<u> </u>			■Reimbursements
pplies & Services	158 21	7 159	9 23	163	166	168	3 170		10					■Transport				
party payments	0	0 0	0	0	0	0	0											A
ansfer payments	0	0 0	,	0					100				n .	Supplies & Services				■Customer & client receipts
pport services preciation	471 43			500													V	A
	1,062 1,06 I Budget Actual	Budget	Variance	Budget	1,006 Budget	1,006 Budget	1,006 Budget							3rd party payments			1	■Recharges
	015/16 2015/16	2016/17	2016/17 P7	2017/18	2018/19	2019/20	2020/21							Sid party payments				Recialges
come (D	4,566 5,02			4,672									/					
overnment grants	0	0	0	0	0	0	0							Transfer payments				Reserves
eimbursements ustomer & client receipts	5 5 4,059 4,48		(424)	4,180	4,320	4,469	9 4,469	1					,				/	f'
ustomer & client receipts echarges	502 47			492				l						Support services				
eserves																		■Capital Funded
apital Funded ouncil Funded Net Budget	(2 316) (2 889	(2 572)	(2.40)	(0.040)	(0.700)	(2 906)	(2.000)							Depreciation				
	(2,010) (2,000	(2,012)	(349)	(2,613)	(2,763)	(2,000)	(2,898)											
	Il Budget Actual 015/16 2015/16	Budget 2016/17	Variance 2016/17 P7	Budget 2017/18	Budget 2018/19	Budget	Budget							Summary of	major budget etc	. changes		
imbledon Scouts	2015/16		2016/17 P7	2017/18	2018/19	2019/20	2020/21								2017/18			
				 				ER23 = (£18k	3									
				†				E&R5 = (£82k										
			1	T '				ENV34 = (£8k	()									
			1	T '				1										
				T '														
			1	T '				1										
	0 2	5 0	0	0	0	0	0								2018/19			
								E&R6 = (£18										
0								ENV14 = (£10										
2015	2016	2017	2018	*	2019	2020		ENV34 = (£40	Ok)									
-500 -																		
1 000																		
-1,000 -																		
g															2019/20			
9000 -1,500 -								ENR8 = (£150k	()									
*																		
-2,000 -																		
3.500																		
-2,500 -	_	_																
1															2020/21			
-3,000 -																		
-3,000 -																		
-3,000																		

			DETAILS OF MAJOR PROJECTS (INCLUDING PROCUREMENT) - MAXIMUI Property	M OF 10 OVER THE FOUR YEAR PERIOD			
			PROJECT DESCRIPTION	MAJOR PROJECT BENEFIT	Likelihood	Risk	Score
P	roject 1	Project Title:	New secondary school	Infrastructure renewal	Likeliilood	Impact	Ocore
Start date	2016-17	Project Details:	Land acquisition and granting of new leases.		2	2	4
End date	on going						
P	roject 2	Project Title:	P4/Broadway Car Park	Improved efficiency (savings)			
Start date	2012-13	Project Details:	Disposal of public car park to regenerate prominent town centre site.		1	2	2
End date	on going						
P	roject 3	Project Title:		Select one major benefit			
Start date		Project Details:					0
End date							
P	roject 4	Project Title:		Select one major benefit			+
Start date		Project Details:					0
End date		Troject Details.					
P	roject 5	Project Title:		Select one major benefit			
Sta tt date		Project Details:					0
End date		1 reject Detaile:					
9 P	roject 6	Project Title:		Select one major benefit			
Start date		Project Details:					0
End date		r rojost Botano.					
Р	roject 7	Project Title:		Select one major benefit			
Start date		Project Details:					0
End date							
P	roject 8	Project Title:		Select one major benefit			+
Start date		Droiget Detaile:					0
End date		Project Details:					
P	roject 9	Project Title:		Select one major benefit			
Start date		Project Details:					0
End date		Froject Details:					
Pr	oject 10	Project Title:		Select one major benefit	1		
Start date		Project Details:					0
End date		Troject Details:					

	Regulator	/ Services Part	nership									Plan	nning Assum	ptions				The Corporate strategies your
Cllr Martin Whelto				nment & Housin	ng		Anticipa	ted demand		2015	/16	201		2017/18	2018/19	2019/20	2020/21	service contributes to
Enter a brief	f description of	our main activ	ities and objec	tives below			Total number	of food premises	3	177	77	17	'90	1803	1816	1829	1829	Air Quality Action Plan
Provide statutory environmental					se councils that		Total number of	of service request	s	588		59		6113	6234	6357	6357	Climate Change Strategy
make up the Regulatory Service	es Partnership (urrently LB Me	rton and LB R	ichmond).			Licence/per	mit applications		188	30	18	390	1900	1900	1900	1900	Merton Regeneration Strategy
Deliver savings and efficiencies	s by:									0015	:146	201	CHT	2017/18	2018/19	00/0/00	0000/04	Medium term Financial Strategy
reducing overheads						A		financial resour	rces	2015 , 41.			.48	39.48	38.48	2019/20 38.48	2020/21 38.48	
_							Stat	II (I IL)		71.			.40	33.40	30.40	30.40	50.40	
 generating additional inco 	ome									Actual Pe	erformance	A) Performa	nce Target (1	T) Proposed Target(P)				Main impact if indicator not
attracting new business							Performa	nce indicator				2017/18(P)	2018/19(P)	2019/20(P) 2020/21(P)	Polarity	Reporting cycle	Indicator type	met
						% se	ervice requests r	replied in 5 workir	ng days	92	95	96	96	96	High	Monthly	Perception	Reduced customer service
 rationalising ICT systems 	3							eration by EHTSL			£345,000	£345,000	£345,000	£345,000	High	Monthly	Outcome	Loss of income
Transform the service by:								npliant C food pre			97	98	98	98	High	Annual	Business critical	Government intervention
demand management								sales test purcha t of Nitrogen Diox		105	100	100	100	100	High Low	Quarterly Annual	Business critical Outcome	Anti social behaviour Political risk
_								exceed 200 mic		N/A N/A	40 18	40 18	40 18	40 18	Low	Quarterly	Outcome	political risk
 streamlining business pro 	ocesses					, ,		unt of Particulates		N/A N/A	40	40	40	40	Low	Annual	Outcome	Political risk
 implementing new ways o 	of working							xceed 50 microgr		N/A	35	35	35	35	Low	Quarterly	Outcome	Political risk
	-							ions determined		100%	95%	95%	95%	95%	High	Quarterly	Business critical	Reputational risk
							% of food premi	ses rated 2 or be	low	N/A	15%	15%	15%	15%	High	Quarterly	Outcome	Reputational risk
									н —									
		DEPARTI	MENTAL BUDG	SET AND RESC	URCES			,			2	017/18 Exp	oenditure				2017/18 Income	
Revenue £'000s	Final Budget	Actual	Budget	Forecast	Budget	Budget	Budget	Budget									-	
	2015/16	2015/16	2016/17	Variance 2016/17 P7	2017/18	2018/19	2019/20	2020/21						■Employees				-0
Expenditure	2,573	2,747	2,678	(80)	2,723	2,706	2,728	2,751										■Government grants
Employees	1,872	2,075	1,975	(79)	2,004	1,983	2,003	2,023						■Premises				
Premises Transport	39	0 37	39	(10)	47	48	48	0 3 49						\				■Reimbursements
Supplies & Services	189	173	54		61		62	63						■Transport				
3rd party payments Transfer pa ymen ts	139	139	98	10	99	101	103											Customer & client receipts
Support service	334	323	512	Č	512	512								■Supplies & Service	3			Customer & client receipts
۵											A STATE OF THE PARTY OF THE PAR							
Revenue 600s	Final Budget	Actual	Budget	Variance	Budget	Budget	Budget	Budget						■3rd party payments				■Recharges
Income D	2015/16	2015/16	2016/17	2016/17 P7	2017/18	2018/19	2019/20	2020/21										/
Government grants	1,460	1,505	1,427	88	1,590	1,640	1,740	1,740						■Transfer payments				_
Reimbursements	1,116	1,125	1,003		1,116	1,116	1216						1					Reserves
Customer & glient receipts Recharges	344	379	424	50	474	524	524	524						■Support services				
Reserves																		■Capital Funded
Capital Funded																		
Council Funded Net Budget	1,113	1,242	1,251	8	1,133	1,066	988	1,011										
Capital Budget £'000s	Final Budget 2015/16	Actual 2015/16	Budget 2016/17	Variance 2016/17 P7	Budget 2017/18	Budget 2018/19	Budget 2019/20	Budget 2020/21						Summary	of major budget etc	. changes		
Mortuary	2015/16	2013/16	2010/17	2016/17 F7	2017/18	2010/19	2019/20	2020/21							2017/18			
,				<u> </u>					E&R14 = (£1	00k)								
									ENV09 = (£5	0k) ´								
									ENV10 = (£1)	0k)								
								ļ										
								-										
				1		-		}										
	0	0	45	0	0	0	0	0							2018/19			
		·							ENV08 = (£4	0k)								
1,400]									ENV09 = (£5									
1,200 -																		
1,000 -						-												
1						•									2019/20			
									ENR1 = (£100)	k)								
800 -									```									
800 -																		
800 - 600 -									1									
600 -									l									
															2020/24			
600 -															2020/21			
600 -															2020/21			
600 - 400 - 200 -															2020/21			
600 - 400 - 200 -	20	, <u>, , , , , , , , , , , , , , , , , , </u>	2017	2018	,	2019	2020								2020/21			
600 - 400 - 200 -	. 20	6 Budget	2017	2018	Acti	2019	2020								2020/21			

			DETAILS OF MAJOR PROJECTS (INCLUDING PROCUREMENT) - MAXIMUM OF 10 OVER THE FO	OUR YEAR PERIOD			
			PROJECT DESCRIPTION	MAJOR PROJECT BENEFITS	Likelihood	Risk Impact	Score
Pr	oject 1	Project Title:	Expansion of shared 'regulatory' service	Economic outcomes	LINCIIIIOUU	iiipact	30016
Start date	2016-17	Project Details:	Potential expansion of the Regulatory Services Partnership to include the London Borough of Wandsworth in 2017.		3	2	6
End date	2017-18						
Pr	oject 2 I	Project Title:	Rationalisation of administration and licensing teams	Improved effectiveness			
Start date	2015-16	Project Details:	Rationalisation of the Merton and Richmond administration and licensing teams to improve business processes, generate efficiencies and improve the outcomes for customers		2	1	2
End date	2017-18						
Pr	oject 3 I	Project Title:	Procurement of a new ICT case management system	Improved efficiency (savings)			
Start date	2015-16	Project Details:	Contribution to the ICT led procurement of a new computer system for E&R and potential joint procurement with Richmond and Wandsworth		2	1	2
End date	2017-18						
Pr	oject 4	Project Title:	Design and implement a joint Merton/Richmond budget	Economic outcomes			
Start date	2014-15	Project Details:	Design and implement a joint revenue (income & expenditure) budget on a to be determined costs apportionment model		2	1	2
End date	2017-18	·					
Pr	oject 5 I	Project Title:		Select one major benefit			
Sta tt date		Project Details:			0	0	0
9 Pr	oject 6	Project Title:		Select one major benefit			
Start date		Project Details:		,	0	0	0
End date							
Pr	oject 7	Project Title:		Select one major benefit			
Start date		Project Details:					0
End date		·					
	oject 8	Project Title:		Select one major benefit			
Start date		Project Details:					0
End date							
Pr	oject 9	Project Title:		Select one major benefit			
Start date		Project Details:					0
End date		,					
Pro	oject 10	Project Title:		Select one major benefit			
Start date		Project Details:					0
End date							

Safer Merton				Pla	anning Assur	nptions					The Corporate strategies your
Cllr Edith Macauley: Cabinet Member for Community Safety, Engagement & Equalities	Anticipated demand	201	15/16	201	6/17	20	17/18	2018/19	2019/20	2020/21	service contributes to
Enter a brief description of your main activities and objectives below	Number of new, actionable, ASB cases	3	150	3	60	4	400	400	400		Safer & Stronger Strategic Assessment
Safer Merton delivers the councils statutory Community Safety Partnership	Population	211	1,569	214	,229	21	6,806	216,806	216,806		
function to tackle crime and disorder. The team consists of eight officers working	No. Multi Agency Risk Assessment cases (domestic abuse)	1	60	1	62	1	170	170	170		
across several themes:	of all residents actively engaged in Neighbourhood Watch scher	3	8%	3	8%	4	10%	40%	43%		
Tackling anti-social behaviour in non social housing	Anticipated non financial resources	201	15/16	201	6/17	20 ⁻	17/18	2018/19	2019/20	2020/21	
Protecting victims of Domestic Violence and Abuse and taking action against perpetrators	Staff (FTE)	18	3.83	9	.10	7	7.99	7.99	7.99		
Managing and delivering a borough wide Neighbourhood Watch programme											
Delivering the partnerships analytical functions											
The service also ensures that MOPACs priorities are delivered, appropriate											
support services are commissioned (which fall within Safer Merton's remit) as well	Performance indicator	Actual I	Actual Performance (A		ince Target (T) Proposed	Target (P)	Polarity	Reporting cycle	Indicator type	Main impact if indicator not
as ensuring that the Community Safety Partnership is compliant with legislation. Safer Merton is managed through the councils Public Protection service, and its	1 criormance maleator	2015/16(A)	2016/17(T)	2017/18(P)	2018/19(P)	2019/20(P)	2020/21(P)	1 officially		indicator type	met
work delivered in partnership with Police, London Fire Brigade, Probation	Number of Community Protection Warnings Issued	n/a	100	150	150	150		Low	Quarterly	Outcome	Reduced enforcement
services, alongside other statutory and non statutory partners	Number of Community Protection Notices Issued	n/a	5	8	8	8		Low	Quarterly	Perception	Reduced enforcement
The statutory duty for Safer Merton consists of the following:	Multi Agency Risk Assessment cases - domestic abuse	278	153	153	153	153		High	Monthly	Business critical	Safeguarding issues
1) A duty to establish a crime and disorder partnership and deliver an annual	Number of new Neighbourhood Watch schemes	n/a	10	10	10	10		Low	Annual	Perception	Reduced service delivery
partnership plan	Reduction in residential burglary	n/a	884	850	850	850		Low	Quarterly	Perception	Customer hardship
Completion of an annual strategic assessment governed by the Community Safety Partnership	Total Violence with Injury	n/a	1373	1373	1373	1373			Quarterly	Quality	Customer hardship
Respond to and deal with crime and disorder through evidence based analytical											
work in a timely and effective manner		1	1	ĺ							

work in a timely and effecti	ve manner	iei tillougii ev	riderice based	analytical						
		DEPART	MENTAL BUDG	GET AND RESO	URCES	ı			2017/18 Expenditure 2017/18 Income	
Revenue £'000s	Final Budget 2015/16	Actual 2015/16	Budget 2016/17	Forecast Variance 2016/17 P7	Budget 2017/18	Budget 2018/19	Budget 2019/20	Budget 2020/21	al Employees	
Expenditure Employees	790	567 270			661 342				III Premises	nts Reimbursements
Premises Transport	2	0	2	2 (1)	0	0	0	0		
Supplies & Services	6 62	1 50			10	11			wTransport	
3rd party payments Transfer payments	251 0	139	252	(26)	168	171	174	178		
Transfer payments Support services	109	107	140	Ö	140	140	140	140	WSupplies & Services INCUMENT & client	nt receipts IIIRecharges
Depreciation Payers	Final Budget	Actual	Budget	Variance	Budget	Budget	Budget	Budget	m3/d party payments	
Revenue (1)	2015/16	2015/16 162	2016/17	2016/17 P7	2017/18	2018/19	2019/20	2020/21		
Government grants	154	102	108	(27)	76				WTransfer payments	
Reimbursements Customer & client receipts	46 0	60 0	47		0	0	0	0	II Support services	■Capital Funded
Recharges Reserves									Modificial Services	
Capital Funded									al Depreciation	
Council Funded Net Budget	590 Final Budget	405			585					
Capital Budget £'000s	2015/16	Actual 2015/16	Budget 2016/17	Variance 2016/17 P7	Budget 2017/18	Budget 2018/19	Budget 2019/20	Budget 2020/21	Summary of major budget etc. changes	
CCTV		86	514	0	0	0	0	0	2017/18 ΔR43 = (£70k)	
									1.00	
						_			man.	
	0	86	514	0	0	0	0	0	2018/19	
1,600]										
1,400										
1,200 -										
. 1 000									2019/20	
\$ 1,000 -									EVIOLU	
ن ا 800 -										
000										
600 -										
400 -									2020/21	
									2020/21	
200 -										

			DETAILS OF MAJOR PROJECTS (INCLUDING PROCUREMENT Safer Merto				
			PROJECT DESCRIPTION	MAJOR PROJECT BENEFITS	Likelihood	Risk	Score
P	roject 1	Project Title:	Merton says NO MORE	Improved customer experience	Likeiiiioou	iiiipact	Score
Start date End date	01/04/2017	Roll out of wider NO MORE campaign	Building on the success of the UK SAYS NO MORE launch in September 2016, where Merton was the second london borough to launch the campaign to condem Domestic Violence and Sexual Violence the Community Safety Partnership wish to roll the programme out across other strands of key business. This will ensure that Mertons residents and businesses are fully aware of the Community Safety Partnerships commitment to tackling a range of issues affecting our residents	Improved victim awareness, increased profile for Merton as a pro-active borough in addressing crime and ASB and associated reputational benefits across London	2	2	4
P	roject 2	Project Title:	Salety Faitherships commitment to tackling a range of issues affecting our residents	Select one major benefit			
Start date		Project Details:					0
End date		Floject Details.					
P	roject 3	Project Title:		Select one major benefit			
Start date		Project Details:					0
End date							
P	roject 4	Project Title:		Select one major benefit			
Start date		Project Details:					0
End date		1 Tojout Botano.					
P	roject 5	Project Title:		Select one major benefit			
Sta tj date							0
End date		Project Details:					
	roject 6	Project Title:		Select one major benefit			
Start date		Project Details:					0
End date		,					
P	roject 7	Project Title:		Select one major benefit			
Start date		Project Details:					0
End date		,					
P	roject 8	Project Title:		Select one major benefit			
Start date		Project Details:					0
End date		,					
P	roject 9	Project Title:		Select one major benefit			
Start date		Project Details:					0
End date		1 Tojout Details.					
Pr	oject 10	Project Title:		Select one major benefit			$\vdash \vdash \vdash$
Start date		Project Detailer					0
End date		Project Details:					

		Torres																	The Corporate strategies your
Cllr Martin Whe	Iton: Cabinet Mer	Transport nber for Regen	eration, Enviro	nment & Housin	na		Anticipated	d demand		201	5/16		anning Assu 6/17		17/18	2018/19	2019/20	2020/21	service contributes to
	ief description of				ig	CS	F Passenger Jo		use	700			000		0000	70000	70000	70000	Children and Young People's Plan
To provide a comprehensive	and effective H	lome to Schoo	and Vulnerat	ble Adults trans			H Passenger Jo	-		700			000		0000	70000	70000	70000	Special Educational Needs and Disabilities Strate
in support of the user depart using the in-house fleet and	tments such as C					<u> </u>		,		- 700		1		+ -		. 3000	. 5555		
using the in-house neet and	taxi providers.																		
To provide health & safety a			ning to all cour	ncil staff and ex	kternal	Ant	icipated non fir		rces	201		201	6/17	201	17/18	2018/19	2019/20	2020/21	
organisations utilising the Co	ouncils fleet of ve	ehicles.					No.Transport F			19			92		40	40	40	40	
							Sta	aff		62	75	60).13	68	3.00	68.00	68.00		
										Actual Pe	erformance	(A) Performa	nce Target (I	P) Proposed	Target (P)				Main impact if indicator not
							Performano	e indicator				2017/18(P)				Polarity	Reporting cycle	Indicator type	met
							% Client user			87	97	97	97	97	97	High	Annual	Outcome	Reduce update of service
							erage % passen			90	85	85	85	85	85	High	Quarterly	Unit cost	Increased costs
							house journey thickness - average			84 13.9	85 11.5	85 11	85 10.5	85 9.5	85 8	High High	Annual Monthly	Outcome Unit cost	Incresed costs Increased costs
							ionioss averaç	ge days per r	-	13.9	11.5	- ''	10.5	5.5	0	riigii	Working	Offic Code	moreased costs
																•			
		D=0.15=	MENTAL BUS	OFT AND DECK	IDOEO	J			ſ				<u> </u>	1	1	n		1	
				Forecast	T						:	2017/18 Ex	penditure					2017/18 Income	
Revenue £'000s	Final Budget 2015/16	Actual 2015/16	Budget	Variance	Budget	Budget	Budget	Budget							■Employees				
			2016/17	2016/17 P7	2017/18	2018/19	2019/20	2020/21											■Government grants
Expenditure Employees	9,700 1,960	10,171 2,089	9,710 2,000			9,126 1,605	9,069 1,548				1				■Premises				
Premises	82	86	85	5 (3)) 83	83	83	83				M							Reimbursements
ransport Supplies & Services	6,232 84	6,539 95	6,233 84		6,169 1 85		6,169 85					WIII			■Transport				
ird party payments	0	3	(0 (0	0	0	0				N .							■Customer & client receipts
ransfer payments	0 876	0 893			0 847		0 847	847							Supplies & Service	96			incustomer & client receipts
Support services Depreciation	466	466			337	337	337											V	
Revenue	Final Budget	Actual	Budget	Variance	Budget	Budget	Budget	Budget							■3rd party payment	s		1	■Recharges
ncome D	2015/16 9,623	2015/16 9,740	2016/17 9,710	2016/17 P7 0 (85)	2017/18	2018/19 9,278	2019/20 9,288	2020/21 9,288											/
Sovernment grants															Transfer payments	3			■Reserves
Reimbursements Customer & dient receipts	703 8,920	594 9,146			2 602) 8,641	602 8,676	602 8.686	602 8.686										/	,
echarges —	5,0	•,	-,,,,,	(,,,,	, .,	5,5.5	0,000	0,000							Support services				■Capital Funded
Reserves Capital Funded					+					-									■Capital Purided
Council Funded Net Budget	77	431	(0 216	6 (106)	(152)	(219)	(201)							■Depreciation				
Capital Budget £'000s	Final Budget	Actual	Budget	Variance	Budget	Budget	Budget	Budget							Summary	of major budget et	c. changes		
Replacement Fleet Vehicles	2015/16	2015/16 312	2016/17 500	2016/17 P7	2017/18) 400	2018/19 400	2019/20 300	2020/21							· · · · · · · · · · · · · · · · · · ·	2017/18	o. oagoo		
replacement rieet vehicles		312	500	(15)	400	400	300	300								2017/16			
			South London Wa	aste Partnership pr	rovision shown in W	aste Management	Commissioning	1											
					1														
					 			-											
	0	312	500	0 -15	5 400	400	300	300								2018/19			
									ENV32 = (£3										
500									ENV37 = (£3	35k)									
400 -																			
700																			
300 -																			
g 200 -									ENDS (**)	,						2019/20			
s 200 -									ENR5 = (£76k ENR7 = (£10k	() ()									
100										,									
0								_											
2015	20	16	2017	2018	. 2	2019	2020												
-100 -																0000101			
																2020/21			
-200 -						-	_												
						_													
-300 J																			
1		Buaget			Actual														

		DETAILS OF MAJOR PROJECTS (INCLUDING PROCUREMENT) - Transport	- MAXIMUM OF 10 OVER THE FOUR YEAR PERIOD				
		PROJECT DESCRIPTION	MAJOR PROJECT BENEFIT Ris Likelihood Imp				
Project 1	Project Title:		Select one major benefit	Likelihood	Impact	Score	
Start date							
Clari dato	Project Details:					0	
End date							
Project 2	Project Title:		Select one major benefit				
Start date							
	Project Details:					0	
End date							
Project 3	Project Title:		Select one major benefit				
Start date						0	
	Project Details:						
End date							
Project 4	Project Title:		Select one major benefit				
Start date						0	
End date	Project Details:						
	Ducie et Title		Colort one mains har of t				
Project 5	Project Title:		Select one major benefit				
Statt date	Project Details:					0	
End date	r roject Betails.						
9 Project 6	Project Title:		Select one major benefit			+	
Start date	, i		·				
Start date	Project Details:					0	
End date							
Project 7	Project Title:		Select one major benefit			+	
Start date							
	Project Details:					0	
End date							
Project 8	Project Title:		Select one major benefit				
Start date						0	
	Project Details:						
End date							
Project 9	Project Title:		Select one major benefit				
Start date						0	
End date	Project Details:						
Project 10	Project Title:		Select one major benefit			 	
	Froject ritle:		Select one major benefit				
Start date	Project Details:					0	
End date	. Tojout Dotailo.						

Commissioned Service

Waste Management and Cleansing

Cllr Ross Garrod Cabinet Member for Street Cleanliness & Parking
Cllr Martin Whelton Cabinet Member for Regeneration, Environment &
Housing

Veolia UK Ltd

Viridor Waste Management Kingdom

Noah's Ark (Re: stray dogs/Enforcement)

The London Borough of Merton is committed to managing the provision of high quality and sustainable waste management and cleansing services to residents, businesses and those passing through the borough. The service ambition is to maintain a clean, green and safe environment that meet the standards of London's Best Council.

These services are delivered through a combination of commissioned services and in-house engagement and enforcement activities.

The key objectives of the service are:

To fulfil the council's statutory responsibilities and duties with respect to waste management, street cleaning, waste enforcement and the management of stray animals.

To provide value for money services that meet the needs of the community

To provide a safe and supportive environment for our community and all employees engaged in delivering services.

To promote and encourage sustainable waste management activities, maximising resource efficiency and securing value from all waste streams as far as practicably possible

			Plar	nning Assumpt	ions					The Corporate strategies the
Anticipated demand	2	015/16	201	6/17	201	7/18	2018/19	2019/20	2020/21	service contributes to
Housing Properties	1	81,400 81,800		,800	82,	100	82400	85000	85000	
Kilometers of Roads		375	3	75	3	75	375	375	375	
Population	2	11,569	214	1,229	216	,806	218000	220000	220000	Waste Management Strategy
Total household waste tonnage	-	71,000	71	,000	71,	000	71,000	71000	71000	
7										
Anticipated non financial resources	2	015/16	201	6/17	201	7/18	2018/19	2019/20	2020/21	
Clienting and Commissioning Team		6.69	6	.69	6.	69	6.69	6.69	6.69	
Community Engagement and Enforcement		9		9		9	9	9	9	
Client Neighbourhood team		0		0	;	3	3	3	3	
Veolia UK Ltd					Sufficient re	esources to pro	vide service			
Viridor					Sufficient re	esources to pro	vide service			
Noah's Ark					Sufficient re	esources to pro	vide service			
Performance indicator	2015/16(T)	Performance Targe 2016/17(T)	ets (T) & Provis	2018/19(P)	ance Targets (2019/20(P)	P) 2020/21(P)	Polarity	Reporting cycle	Indicator type	Main impact if indicator not met
% Residents satisfied with street cleanliness	56	57	57	57	58	60	High	Annual	Perception	Reputational risk
% Sites surveyed below standard for litter	9.5	9	8.5	8	6	3	Low	Quarterly	Perception	Reputational risk
% Sites surveyed below standard for Detritus	15	14.5	13	10	9	8	Low	Quarterly	Perception	Reputational risk
% Sites surveyed below standard for graffiti	5.5	5.5	5.0	5.0	5.0	5.0	Low	Quarterly	Perception	Reputational risk
% Sites surveyed below standard for weeds	13.50	12.00	12	11	10	9	Low	Quarterly	Perception	Reputational risk
Number of fly tips reported	3700	3600	3600	3600	3500	3400	Low	Monthly	Outcome	Reputational risk
% of fly tps removed within 24 hours	-	-	90%	90%	95%	95%				
% Sites surveyed below standard for flyposting	1	1	1	1	1	1	Low	Quarterly	Perception	Reputational risk
% of FPNs issued that have been paid	65%	68%	68%	68%	69%	70%	High	Monthly	Output	Loss of income
% Household waste recycled	38	38	42	46	48	50	High	Monthly	Business critical	Reputational risk
% Residents satisfied with refuse collection	72	74	72	73	74	75	High	Annual	Perception	Reputational risk
Residual waste kg per household pa	580	580					Low	Monthly	Outcome	Increased costs
% Municipal solid waste landfilled	60	59	59	65%	10%	5%	Low	Monthly	Outcome	Increased costs
Number of missed bins per 100,000	55	50	50	50	40	30	Low	Monthly	Outcome	Reduced customer service
Total waste arising per household Kg	910	910	910	910	910	910	Low	Monthly	Outcome	Reputational risk
% Residents satisfied with recycling facilities	73	74	70	72	74	75	High	Annual	Perception	Reputational risk
	1	1	1	1	1	1		1	1	1

	Financial Information	n - Wasta Mar	nagement an	d Cleansing	
		Budget	Budget	Budget	Budget
	Revenue	2017/18	2018/19	2019/20	Budget 2020/21
	Expenditure	0		0	
	·	1			
			1		
		1			
		Budget	Budget	Budget	Budget
	Revenue	2017/18	2017/18	2017/18	2017/18
	Income	0			
		+	 		
		+			
		+			
	Capital Expenditure	Budget	Budget	Budget	Budget
	SLWP	1,401		0	
	Other	46	<u> </u>	40	
	Other	+0	+0	+0	+0
Ð		-			
<u>a</u> c					
Page					
		1,447	5,390	40	40
<u>1</u> 99		-	·		
9					

			DETAILS OF MAJOR P Waste Management an	PROJECTS and Cleansing			
			PROJECT DESCRIPTION	MA IOR PROJECTS DENESTES		Risk	
Pr	oject 1	Project Title:		Improved effectiveness	Likelihood	Impact	Score
Start date		·					0
End date		Project Details:					
Pr	oject 2	Project Title:					
Start date	_						0
End date		Project Details:					
Pr	oject 3	Project Title:					
Start date							0
End date		Project Details:					
Pr	oject 4	Project Title:					
Start date							0
End date		Project Details:					
Pr	oject 5	Project Title:					
StarkSate		Drain at Dataila					0
Enq\date		Project Details:					
O Pr	oject 6	Project Title:					
Start date		Project Details:					0
End date		r roject Betaile.					
Pr	oject 7	Project Title:					
Start date		Project Details:					0
End date							
Pr	oject 8	Project Title:					
Start date		Project Details:					0
End date							
Pr	oject 9	Project Title:					
Start date		Project Details:					0
End date							
Pro	ject 10	Project Title:					
Start date		Project Details:					0
End date		r rojout Dotalis.					

Draft Departmental Budget Summaries 2017-18

NB: The financial information in the budget summaries includes the latest available details but will change as further information becomes available. (e.g. allocation of overheads). Updates will be provided for Cabinet in February 2017 and Council in March 2017.

	SUM	MARY			
FULL TIME EQUIVALENTS				2016/17	2017/18
Total FTE Staff				2,128.5	1,725.5
SERVICE AREA ANALYSIS	Γ	2016/17		Other	2017/18
		Estimate	Inflation	Variations	Estimate
		£000	£000	£000	£000
Corporate Services		11,359	458	(2,216)	9,601
Education Services]					
Children's Services]	CSF	50,183	1,084	656	51,923
Environment and Regeneration		21,230	715	2,335	24,280
Adult Social Care] Cultural Services] Housing General Fund]	C&H	56,219	949	7,993	65,161
Single Status		100	0	0	100
National insurances changes/autoenrolmen Pay Award	t	0 883	0	857 (884)	857 (
TOTAL NET SERVICE EXPENDITURE	_	139,973	3,206	8,741	151,92°
Corporate Provisions/Appropriation	s	7,623	0	(17,627)	(10,004
NET EXPENDITURE	-	147,596	3,206	(8,885)	141,917
Funded by:					
Revenue Support Grant		(23,156)	0	7,636	(15,520
Business Rates		(35,052)	0	205	(34,847
New Homes Bonus		(4,192)	0	(571)	(4,763
Council Tax		(78,620)	0	(1,230)	(79,850
WPCC Levy Collection Fund		(300)	0 0	0 1,255	(300 (224
PFI Grant		(1,479) (4,797)	0	0	(4,797
	-	(147,597)	0	7,296	(140,301
NET	-	0	3,206	(1,590)	1,616
NB					
Public Health	L	416	0	(400)	10
Appropriations to/from reserves	F	(416)		400	(16
Net Public Health	L	0	0	0	
Other Variations: Contingency/Other Major Items: Corporate Provisions				£000	fte
Corporate barrowing and Investment				(361)	0.0
Corporate borrowing and Investment Further provision for revenuisation/RCC	<u>`</u>			(1,109)	0.0
Pension Fund and Auto-enrolment	,,			197	0.0
Contingency and centrally held provisio	ns			(89)	0.0
Change in Grants	-			2	0.0
Appropriation to/from Reserves				(9,484)	0.0
Depreciation and impairment				(4,681)	0.0
Service Mitigation Fund - Appropriation		Э		(1,300)	0.0
Overheads - Charge to non-general fun	nd			(150)	0.0
Transport - Additional provision				(53)	0.0
Merton Adult Education				(600)	0.0
Apprenticeship Levy Balance Sheet Management CT & HB				450 (450)	0.0 0.0
-				, ,	
TOTAL				(17,628)	

SUMMARY - SUBJECTIVE ANALYSIS

FULL TIME EQUIVALENTS

Total FTE Staff

2016/17 2017/18 2,128.5 1,725.5

SUBJECTIVE ANALYSIS OF ESTIMATES	2016/17	la flacta a	Other	2017/18
	Estimate £000	Inflation £000	Variations £000	Estimate £000
Expenditure		2000	2000	
Employees	91,526	1,016	(10,125)	82,418
Premises	8,375	99	(251)	8,223
Transport	14,570	122	(23)	14,669
Supplies and Services	164,376	882	(1,363)	163,894
Third Party Payments	81,401	1,080	15,512	97,993
Transfer Payments	104,112	6	288	104,407
Support Services	30,377	0	(178)	30,199
Depreciation and Impairment Losses	17,637	0	4,680	22,318
GROSS EXPENDITURE	512,375	3,206	8,539	524,120
Income				
Government Grants	(256,548)	0	2,979	(253,569)
Other Reimbursements and Contributions	(19,210)	0	(2,030)	(21,239)
Customer and Client Receipts	(65,432)	0	(791)	(66,223)
Interest	(46)	0	0	(46)
Recharges	(30,927)	0	0	(30,926)
Reserves	(238)	0	43	(195)
GROSS INCOME	(372,401)	0	202	(372,199)
NET EXPENDITURE	139,974	3,206	8,741	151,921
Corporate Provisions	7,622	0	(17,627)	(10,004)
NET EXPENDITURE	147,596	3,206	(8,885)	141,917
		,	, ,	·
Funded by:				
Revenue Support Grant	(23,156)	0	7,636	(15,520)
Business Rates	(35,052)	0	205	(34,847)
New Homes Bonus	(4,192)	0	(571)	(4,763)
Council Tax	(78,620)	0	(1,230)	(79,850)
WPCC Levy	(300)	0	Ó	(300)
Collection Fund	(1,479)	0	1,255	(224)
PFI Grant	(4,797)	0	0	(4,797)
	(147,596)	0	7,296	(140,301)
NET	0	3,206	(1,590)	1,616
Other Variations: Contingency/Other		2,200	(-,)	.,

Major Items: Corporate Provisions	£000	fte
Corporate borrowing and Investment	(361)	0.0
Further provision for revenuisation/RCCO	(1,109)	0.0
Pension Fund and Auto-enrolment	197	0.0
Contingency and centrally held provisions	(89)	0.0
Change in Grants	2	0.0
Appropriation to/from Reserves	(9,484)	0.0
Depreciation and impairment	(4,681)	0.0
Service Mitigation Fund - Appropriation to Reserve	(1,300)	0.0
Overheads - Charge to non-general fund	(150)	0.0
Transport - Additional provision	(53)	0.0
Contingency	(600)	0.0
Apprenticeship Levy	`45Ó	0.0
Balance Sheet Management CT & HB	(450)	0.0
TOTAL	(17,628)	

CORPORATE ITEMS ANALYSIS

	2016/17		Other	2017/18
	Estimate	Inflation	Variations	Estimate
	£000	£000	£000	£000
Expenditure				
Cost of Borrowing including Minimum Revenue Provision	13,643	0	(493)	13,150
Further provision for revenuisation/RCCO	1,134	0	(1,109)	25
Pension Fund	3,932	0	197	4,129
Pensions: Auto-enrolment	300	0	0	300
Centrally held provision for Utilities inflation	300	0	0	300
Adjustment re Income re P3/P4	400	0	0	400
Overheads - Charge to non-general fund	150	0	(150)	0
Provision for excess inflation	540	0	(89)	451
Bad Debt Provision	500	0	Ô	500
Redundancy/Pension Strain	1,000	0	0	1,000
Transport - Additional provision	130	0	(53)	77
Contingency	1,500	0	Ô	1,500
Apprenticeship Levy	0	0	450	450
Merton Adult Education	600	0	(600)	0
Loss of HB Admin. Grant	200	0	Ó	200
Change in Corporate Specific and Special Grants	204	0	2	206
Service Mitigation Fund - Appropriation to Reserve	1,300	0	(1,300)	0
Levies:-				
Lee Valley	204		0	204
London Pensions Fund	262		0	262
Environment Agency	162		0	162
WPCC	300		0	300
GROSS EXPENDITURE	26,760	0	(3,145)	23,615
Income				
Investment Income	(739)		132	(607)
Depreciation & Impairment	(17,638)		(4,681)	(22,318)
Appropriations to/from reserves (excluding Public Health)	393		(9,484)	(9,091)
Balance Sheet Management CT & HB	0		(450)	(450)
CHAS - IP/Dividend	(1,152)		0	(1,152)
GROSS INCOME	(19,136)	0	(14,483)	(33,618)
NET EXPENDITURE	7,625	0	(17,628)	(10,003)



2017/2018 ESTIMATES

CORPORATE SERVICES DEPARTMENT

SUMMARY: CORPORATE SERVICES DEPARTMENT

FULL TIME EQUIVALENTS (FTE)
Number of Permanent Staff
Number of Fixed term contracts
Number of FTE Richmond TUPE staff
Total FTE

2016/17	2017/18
474.9	471.1
57.0	25.0
6.0	6.0
537.9	502.1

SUBJECTIVE ANALYSIS OF ESTIMATES	2016/17		Other	2017/18
	Estimate	Inflation	Variations	Estimate
	£000	£000	£000	£000
Expenditure				
Employees	23,768	188	(245)	23,711
Premises	2,823	44	24	2,890
Transport	137	2	9	148
Supplies and Services	10,565	195	687	11,448
Third Party Payments	1,873	29	(54)	1,848
Transfer Payments	93,710	0	(322)	93,388
Support Services	8,789	0	0	8,789
Depreciation and Impairment Losses	2,322	0	(182)	2,140
GROSS EXPENDITURE	143,986	458	(82)	144,362
Income				
Government Grants	(94,878)	0	0	(94,878)
Other Reimbursements and Contributions	(1,044)	0	(59)	(1,103)
Customer and Client Receipts	(11,181)	0	(2,075)	(13,256)
Interest	Ó	0	Ó	Ó
Recharges	(25,524)	0	0	(25,524)
Reserves	0	0	0	0
GROSS INCOME	(132,628)	0	(2,133)	(134,761)
NET EXPENDITURE	11,359	458	(2,216)	9,601

SUMMARY: CORPORATE SERVICES DEPARTMENT

FULL TIME EQUIVALENTS (FTE)
Number of Permanent Staff
Number of Fixed term contracts
Number of FTE Richmond TUPE staff
Total FTE

2016/17	2017/18
474.9	471.1
57.0	25.0
6.0	6.0
537.9	502.1

	С	HANGE BET	WEEN YEAR	S
SERVICE AREA ANALYSIS	2016/17		Other	2017/18
	Original	Land	M. d.d.	-
	Estimate	Inflation	Variations	Estimate
	£000	£000	£000	£000
Customer Services	2,483	76	(242)	2,317
Infrastructure & Transactions	317	127	45	489
Business Improvement	(0)	29	(478)	(449)
Corporate Governance	1,252	78	(234)	1,096
Resources	2,331	96	(643)	1,785
HR	1	31	(342)	(311)
Corporate Items	4,976	21	(322)	4,675
TOTAL EXPENDITURE	11,359	458	(2,216)	9,601
Contingency / Other	0	0	0	0
Capital Financing Adjustment	0	0	0	0
Levies	0	0	0	0
NET EXPENDITURE	11,359	458	(2,216)	9,601

INFRASTRUCTURE & TRANSACTIONS

The Infrastructure & Transactions Division consists of Facilities Management, IT Service Delivery, Post & Print Room, Transactional services and Commercial Services which was transferred in from the Resources division.

FULL TIME EQUIVALENTS (FTE) Number of Permanent Staff Number of Fixed term contracts Total FTE

2016/17	2017/18
88.7	90.7
0.0	0.0
88.7	90.7

SUBJECTIVE ANALYSIS OF ESTIMATES	2016/17		Other	2017/18
	Original Estimate	Inflation	Variations	Estimate
	£000	£000	£000	£000
Evnanditura	2000	2000	2000	2000
Expenditure	2 720	41	291	4.070
Employees	3,738		_	4,070
Premises	2,673	41	(9)	2,706
Transport	29	0	1	30
Supplies and Services	2,547	40	68	2,655
Third Party Payments	317	4	(9)	312
Transfer Payments	9	0	0	9
Support Services	875	0	0	875
Depreciation and Impairment Losses	2,322	0	(182)	2,140
			0	
GROSS EXPENDITURE	12,510	127	160	12,797
Income				
Government Grants	0	0	0	0
Other Reimbursements and Contributions	0	0	0	0
Customer and Client Receipts	(2,469)	0	(115)	(2,584)
Interest	(_,,	0	0	(_,;==,)
Recharges	(9,724)	0	0	(9,724)
Reserves	0,121)	0	0	(0,1 = 1)
				J
GROSS INCOME	(12,193)	0	(115)	(12,308)
NET EXPENDITURE	317	127	45	489

Major Items	£000	fte
Savings	(129)	(3.0)
Transfer between departments	300	5.0
Technical adjustments	56	
Depreciation adjustments	(182)	
Overheads adjustments		
Use of reserves		
TOTAL	45	2.0

CUSTOMER SERVICES

The Customer Services Division consists of: Merton Link (including the Cash Office, Translation Services and Contact Centre), Support Team, Local Taxation (including Business Rates, Baliff Team and Recovery Team), Benefits Administration, Registrars, Debt Recovery, Corporate Communications, Web Team and Consultation & Community Engagement

FULL TIME EQUIVALENTS (FTE) Number of Permanent Staff Number of Fixed term contracts Total FTE

2016/17	2017/18
134.0	133.0
9.0	9.0
143.0	142.0

SUBJECTIVE ANALYSIS OF ESTIMATES	2016/17 Original		Other	2017/18
	Estimate	Inflation	Variations	Estimate
	£000	£000	£000	£000
Expenditure				2000
Employees	5,173	51	(128)	5,096
Premises	29	0	0	29
Transport	70	1	9	80
Supplies and Services	1,089	17	(58)	1,048
Third Party Payments	425	6	0	431
Transfer Payments	0	0	0	0
Support Services	2,410	0	0	2,410
Depreciation and Impairment Losses	0	0	0	0
GROSS EXPENDITURE	9,196	76	(177)	9,095
Income				
Income	(4.000)	0	0	(4.000)
Government Grants Other Reimbursements and Contributions	(1,232)	0	0	(1,232)
	(970)	0	(65)	(970)
Customer and Client Receipts Interest	(2,228)	0	(65)	(2,293)
	(2.292)	0	0	(2.292)
Recharges Reserves	(2,283) 0	0	0	(2,283)
Vegetines	U	0	U	U
GROSS INCOME	(6,713)	0	(65)	(6,778)
NET EXPENDITURE	2,483	76	(242)	2,317

Major Items	£000	fte
Savings	(217)	(1.0)
Transfer between departments		
Technical adjustments	70	
Depreciation adjustments		
Overhead adjustments		
Use of Reserves	(95)	
TOTAL	(242)	(1.0)

CORPORATE GOVERNANCE

The Corporate Governance Division consists of the South London Legal Partnership including Wandsworth who joined the service in October 2016, Shared Internal Audit, Investigations, Democracy Services, Electoral Services and Information Governance.

FULL TIME EQUIVALENTS (FTE)
Number of Permanent Staff
Number of Fixed term contracts
Number of Richmond TUPE staff
Total FTE

2016/17	2017/18
121.0	136.2
2.0	1.0
6.0	6.0
129.0	143.2

SUBJECTIVE ANALYSIS OF ESTIMATES	2016/17 Original		Other	2017/18
	Estimate	Inflation	Variations	Estimate
	£000	£000	£000	£000
Expenditure				
Employees	5,781	14	1,601	7,396
Premises	6	0	0	6
Transport	33	0	2	35
Supplies and Services	1,494	57	107	1,658
Third Party Payments	493	7	(40)	461
Transfer Payments	0	0	0	0
Support Services	492	0	0	492
Depreciation and Impairment Losses	0	0	0	0
GROSS EXPENDITURE	8,299	78	1,670	10,048
Income				
Government Grants	0	0	0	0
Other Reimbursements and Contributions		0	0	0
Customer and Client Receipts	(5,075)	0	(1,904)	(6,979)
Interest	0	0	0	0
Recharges	(1,973)	0	0	(1,973)
Reserves	0	0	0	0
GROSS INCOME	(7,048)	0	(1,904)	(8,952)
NET EXPENDITURE	1,252	78	(234)	1,096

Major Items	£000	fte
Previous years savings		
New savings	(253)	(1.6)
Transfer between departments		
Technical adjustments	19	15.8
Depreciation adjustments		
Overhead adjustments		
Use of Reserves		
TOTAL	(234)	14.2

BUSINESS IMPROVEMENT

The Business Improvement Division consists of IT Business Systems, IT Business Process Reengineering and Continuous Improvement

FULL TIME EQUIVALENTS
Number of Permanent Staff
Number of Fixed term contracts
Total FTE

2016/17	2017/18
29.0	25.5
20.0	11.0
49.0	36.5

SUBJECTIVE ANALYSIS OF ESTIMATES	2016/17		Other	2017/18
	Original Estimate	Inflation	Variations	Estimate
	£000	£000	£000	£000
France district	2000	2000	2000	2000
Expenditure	0.000	4.4	(4.4.45)	4 004
Employees	2,363	14	(1,145)	1,231
Premises	0	0	0	0
Transport	3	0	0	3
Supplies and Services	1,011	15	667	1,693
Third Party Payments	0	0	0	0
Transfer Payments	0	0	0	0
Support Services	335	0	0	335
Depreciation and Impairment Losses	0	0	0	0
GROSS EXPENDITURE	3,712	29	(478)	3,263
Income				
Government Grants	0	0	0	0
	U	U	U	U
	Λ	0	0	0
Other Reimbursements and Contributions	(114)	0	0	(114)
Customer and Client Receipts	(114)	0	0	0 (114)
Customer and Client Receipts Interest	(114) 0	0	0	0
Customer and Client Receipts Interest Recharges	(114) 0 (3,599)	0 0	0 0 0	0 (3,599)
Customer and Client Receipts Interest	(114) 0	0	0	0
Customer and Client Receipts Interest Recharges	(114) 0 (3,599)	0 0	0 0 0	0 (3,599)

Major Items	0003	fte
Sovings	(4.47)	(2.5)
Savings	(147)	(3.5)
Transfer between departments		
Technical adjustments	16	
Depreciation adjustments		
Overheads adjustments		
Use of reserves	(347)	(9.0)
TOTAL	(478)	(12.5)

RESOURCES

The Resources Division consists of Policy & Strategy, Business Planning, Accountancy and Business Partners . Commercial Services was transferred to the Infrastructure and Transactions division. The Pensions service is managed by LB Wandsworth.

FULL TIME EQUIVALENTS
Number of Permanent Staff
Number of Fixed term contracts
Total FTE

2016/17	2017/18
58.6	50.6
3.0	3.0
61.6	53.6

SUBJECTIVE ANALYSIS OF ESTIMATES	2016/17		Other	2017/18
	Original Estimate	Inflation	Variations	Estimate
	£000	£000	£000	£000
Expenditure				
Employees	3,645	34	(466)	3,213
Premises	100	1	2	103
Transport	2	0	(0)	2
Supplies and Services	3,906	59	(112)	3,852
Third Party Payments	171	3	(66)	108
Transfer Payments	0	0	0	0
Support Services	537	0	0	537
Depreciation and Impairment Losses	0	0	0	0
GROSS EXPENDITURE	8,361	96	(643)	7,815
Income				
Government Grants	0	0	0	0
Other Reimbursements and Contributions	(54)		ŭ	
	, ,	0	0	(54)
Customer and Client Receipts	(726)	0	0	(726)
Interest	(F 250)	0	0	(F 2F0)
Recharges	(5,250)	0	0	(5,250)
Reserves	0	0	0	0
GROSS INCOME	(6,030)	0	0	(6,030)
NET EXPENDITURE	2,331	96	(643)	1,785

Major Items	£000	fte
Sovingo	(221)	(2.0)
Savings	(331)	(3.0)
Transfer between departments	(300)	(5.0)
Technical adjustments	40	
Depreciation adjustments		
Overhead adjustments		
Use of Reserves	(52)	
TOTAL	(643)	(8.0)

HR

The HR division consists of: Strategic HR, Business Partnerships, Corporate Learning & Development, Diversity, iTrent Client team, Recruitment & Resourcing, Central Operations Team. The function also interfaces with Staff Side. The HR service previously shared with the LB of Sutton was brought back in house in May 2016.

FULL TIME EQUIVALENTS (FTE)
Number of Permanent Staff
Number of Fixed term contracts
Number of FTE Sutton TUPE staff
Total FTE

2016/17	2017/18
43.5	35.0
23.0	1.0
0.0	0.0
66.5	36.0

SUBJECTIVE ANALYSIS OF ESTIMATES	2016/17 Original		Other	2017/18
	Estimate	Inflation	Variations	Estimate
	£000	£000	£000	£000
Expenditure				
Employees	2,372	23	(399)	1,996
Premises	15	1	31	47
Transport	(0)	0	(2)	(3)
Supplies and Services	207	3	15	226
Third Party Payments	224	4	61	290
Transfer Payments	0	0	0	0
Support Services	467			467
Depreciation and Impairment Losses	0			0
GROSS EXPENDITURE	3,285	31	(293)	3,023
Income				
Government Grants	0	0	0	0
Other Reimbursements and Contributions	(20)	0	(59)	(79)
Customer and Client Receipts	(569)	0	9	(560)
Interest	0	0	0	0
Recharges	(2,695)	0	0	(2,695)
Reserves	(=,555)	0	0	(=,555)
				ŭ
GROSS INCOME	(3,284)	0	(49)	(3,333)
NET EXPENDITURE	1	31	(342)	(311)

Major Items	£000	fte
Savings	(152)	(1.00)
Transfer between departments		
Technical adjustments	20	(7.5)
Depreciation adjustments		
Overheads adjustments		
Use of reserves	(210)	(22.0)
TOTAL	(342)	(30.5)

CORPORATE ITEMS

Corporate Items is composed of Housing Benefit subsidy payments and entitlements, Agency contract, Coroners Court and Severance payments. The temporary accomodation budget was transferred to Community and Housing.

FULL TIME EQUIVALENTS(FTE)
Number of Permanent Staff

2016/17	2017/18
0	0

SUBJECTIVE ANALYSIS OF ESTIMATES	2016/17		Other	2017/18
	Original	luflatia	Variations	Fatimata
	Estimate	Inflation	Variations	Estimate
	£000	£000	£000	£000
Expenditure				
Employees*	696	12	0	708
Premises	0	0	0	0
Transport	0	0	0	0
Supplies and Services	310	5	0	315
Third Party Payments	243	4	0	246
Transfer Payments	93,700	0	(322)	93,379
Support Services	3,673	0	0	3,673
Depreciation and Impairment Losses	0	0	0	0
GROSS EXPENDITURE	98,623	21	(322)	98,322
Income				
Government Grants	(93,647)	0	0	(93,647)
Other Reimbursements and Contributions	, , ,	0	0	Ó
Customer and Client Receipts	0	0	0	0
Interest	0	0	0	0
Recharges	(0)	0	0	(0)
Reserves	0	0	0	0
		ŭ	Ü	Ĭ
GROSS INCOME	(93,647)	0	0	(93,647)
NET EXPENDITURE	4,976	21	(322)	4,675

Major Items	£000	fte
Savings Transfer between departments Technical adjustments Overheads adjustments	(322)	
TOTAL	(322)	0.0

^{*} The employee budgets shown here relate to employee redundancy payments. There are no FTE's in Corporate Items



2017/2018 ESTIMATES

CHILDREN, SCHOOLS AND FAMILIES DEPARTMENT

This Page contains the Budget for the whole Children, Schools and Families Department including funding provided directly to Merton's Schools

FULL TIME EQUIVALENTS

Number of Permanent Staff

Number of DSG Staff

Number of Fixed term contracts

Total FTE

2016/17	2017/18
430.6	433.2
75.4	78.2
22.4	12.2
528.4	523.6

SUBJECTIVE ANALYSIS OF ESTIMATES	2016/17		Other	2017/18	2017/18 DSG	2017/18 LA
	Estimate	Inflation	Variations	Estimate	Estimate	Estimate
	£000	£000	£000	£000	£000	£000
Expenditure						
Employees	26,573	240	134	26,947	4,553	22,394
Premises	1,547	3	(366)	1,184	74	1,110
Transport	4,302	62	(17)	4,347	68	4,279
Supplies and Services	145,293	545	(770)	145,068	129,428	15,640
Third Party Payments	28,413	228	713	29,354	12,314	17,040
Transfer Payments	388	6	0	394	0	394
Support Services	4,836	0	1	4,837	280	4,557
Depreciation and Impairment Losses	5,311	0	611	5,922	0	5,922
GROSS EXPENDITURE	216,663	1,084	306	218,053	146,717	71,336
Income						
Government Grants	(157,209)	0	(7)	(157,216)	(144,793)	(12,423)
Other Reimbursements and Contributions	(6,139)	0	623	(5,516)	(1,464)	(4,052)
Customer and Client Receipts	(2,848)	0	(309)	(3,157)	(265)	(2,892)
Interest	(46)	0	0	(46)	0	(46)
Recharges	Ô	0	0	Ô	0	0
Reserves	(238)	0	43	(195)	(195)	0
GROSS INCOME	(166,480)	0	350	(166,130)	(146,717)	(19,413)
NET EXPENDITURE	50,183	1,084	656	51,923	0	51,923

Major Items	£000	fte
Savings	(1,110)	(13.0)
Overhead adjustments	0	
Depreciation adjustments	612	
Technical adjustments	530	
Growth	1,000	
Use of Reserves adjustment	(376)	
TOTAL	656	(13.0)

SERVICE AREA ANALYSIS	2016/17 Estimate	Inflation	Other Variations	2017/18 Estimate	2017/18 DSG Estimate	2017/18 LA Estimate
	£000	£000	£000	£000	£000	£000
Senior Management	1,524	6	(331)	1,199	0	1,19
Childrens Social Care	22,638	206	1,530	24,374	3,617	20,75
Education	39,520	195	(1,033)	38,682	23,695	14,98
Schools	(22,494)	0	937	(21,557)	(27,312)	5,75
Other Childrens, Schools and Families	8,995	677	(447)	9,225	0	9,22
TOTAL NET EXPENDITURE	50,183	1,084	656	51,923	0	51,92

Senior Management

This budget contains provision for the Senior Management of Children, Schools and Familes Department.

FULL TIME EQUIVALENTS

Number of Permanent Staff Number of DSG Staff Number of Fixed term contracts Total FTE

2016/17	2017/18
4.0	3.0
0.0	0.0
0.0	0.0
4.0	3.0

SUBJECTIVE ANALYSIS OF ESTIMATES	2016/17		Other	2017/18	2017/18 DSG	2017/18 LA
	Estimate	Inflation	Variations	Estimate	Estimate	Estimate
	£000	£000	£000	£000	£000	£000
Expenditure						
Employees	613	5	(116)	502	0	502
Premises	0	0	0	0	0	0
Transport	1	0	0	1	0	1
Supplies and Services	855	1	(191)	665	0	665
Third Party Payments	8	0	(1)	7	0	7
Transfer Payments	0	0	0	0	0	0
Support Services	47	0	(23)	24	0	24
Depreciation and Impairment Losses	0	0	0	0	0	0
GROSS EXPENDITURE	1,524	6	(331)	1,199	0	1,199
Income						
Government Grants	0	0	0	0	0	0
Other Reimbursements and Contributions	0	0	0	0	0	0
Customer and Client Receipts	0	0	0	0	0	0
Interest	0	0	0	0	0	0
Recharges	0	0	0	0	0	0
Reserves	0	0	0	0	0	0
GROSS INCOME	0	0	0	0	0	0
NET EXPENDITURE	1,524	6	(331)	1,199	0	1,199

Major Items	0003	fte
Overhead adjustments		
Transfer between departments		
Savings	(117	(1.0)
Technical adjustments	(214)
TOTAL	(331	0.0

Children's Social Care

This budget contains the funding for central sosial work; family and adolescent servicee; Mash and child protection; permanency, placements and looked after children; as well as safeguarding, standards and training.

FULL TIME EQUIVALENTS

Number of Permanent Staff Number of DSG Staff Number of Fixed term contracts Total FTE

2016/17	2017/18
188.5	196.0
2.0	2.0
18.2	12.2
208.7	210.2

SUBJECTIVE ANALYSIS OF ESTIMATES	2016/17		Other	2017/18	2017/18 DSG	2017/18 LA
	Estimate	Inflation	Variations	Estimate	Estimate	Estimate
	£000	£000	£000	£000	£000	£000
Expenditure						
Employees	9,878	91	404	10,373	110	10,263
Premises	44	0	15	59	0	59
Transport	164	2	18	184	1	183
Supplies and Services	3,509	46	23	3,578	4	3,574
Third Party Payments	7,751	61	969	8,781	3,495	5,286
Transfer Payments	369	6	(1)	374	0	374
Support Services	2,086	0	(1)	2,085	7	2,078
Depreciation and Impairment Losses	0	0	0	0	0	0
GROSS EXPENDITURE	23,801	206	1,427	25,434	3,617	21,817
Income						
Government Grants	(806)	0	(20)	(826)	0	(826)
Other Reimbursements and Contributions	(236)	0	122	(114)	0	(114)
Customer and Client Receipts	(121)	0	1	(120)	0	(120)
Interest	, o	0	0	Ô	0	0
Recharges	0	0	0	0	0	0
Reserves	0	0	0	0	0	0
GROSS INCOME	(1,163)	0	103	(1,060)	0	(1,060)
NET EXPENDITURE	22,638	206	1,530	24,374	3,617	20,757

Major Items	£000	fte
Savings	(91)	(1.0)
Growth	1,000	
Overhead adjustments	0	
Depreciation adjustments	0	
Use of Reserves adjustment	(132)	
Technical adjustments	753	
TOTAL	1.530	(1.0)

Education

To page contains the budgets for school improvement; early years and children's centres; education inclusion; as well as special educational needs and disability integrated service.

FULL TIME EQUIVALENTS

Number of Permanent Staff Number of DSG Staff Number of Fixed term contracts Total FTE

2016/17	2017/18
219.5	215.6
73.4	76.2
4.2	0.0
297.1	291.7

SUBJECTIVE ANALYSIS OF ESTIMATES	2016/17		Other	2017/18	2017/18 DSG	2017/18 LA
	Estimate	Inflation	Variations	Estimate	Estimate	Estimate
	£000	£000	£000	£000	£000	£000
Expenditure						
Employees	12,465	104	(147)	12,422	3,769	8,653
Premises	1,450	3	(381)	1,072	26	1,046
Transport	4,132	60	(34)	4,158	66	4,092
Supplies and Services	14,402	14	(632)	13,784	11,506	2,278
Third Party Payments	9,835	14	(11)	9,838	8,820	1,018
Transfer Payments	19	0	0	19	0	19
Support Services	2,498	0	23	2,521	273	2,248
Depreciation and Impairment Losses	176	0	(9)	167	0	167
GROSS EXPENDITURE	44,977	195	(1,191)	43,981	24,460	19,521
Income						
Government Grants	(150)	0	(82)	(232)	0	(232)
Other Reimbursements and Contributions	(2,397)	0	500	(1,897)	(305)	(1,592)
Customer and Client Receipts	(2,673)	0	(302)	(2,975)	(265)	(2,710)
Interest	0	0	0	0	0	0
Recharges	0	0	0	0	0	0
Reserves	(237)	0	42	(195)	(195)	0
GROSS INCOME	(5,457)	0	158	(5,299)	(765)	(4,534)
NET EXPENDITURE	39,520	195	(1,033)	38,682	23,695	14,987

Major Items	£000	fte
Savings	(747)	(10.6)
Overhead adjustments	0	
Transfer between departments	0	
Use of Reserves adjustment	(50)	
Depreciation adjustments	(9)	
Technical adjustments	(227)	
TOTAL	(1,033)	(10.6)

Schools

This budget covers schools funding as well as some centrally retained DSG money to support the schools function.

FULL TIME EQUIVALENTS

Number of Permanent Staff Number of DSG Staff Number of Fixed term contracts Total FTE

2016/17	2017/18
0.0	0.0
0.0	0.0
0.0	0.0
0.0	0.0

SUBJECTIVE ANALYSIS OF ESTIMATES	2016/17		Other	2017/18	2017/18 DSG	2017/18 LA
	Estimate	Inflation	Variations	Estimate	Estimate	Estimate
	£000	£000	£000	£000	£000	£000
Expenditure						
Employees	674	0	0	674	674	0
Premises	48	0	0	48	48	0
Transport	0	0	0	0	0	0
Supplies and Services	126,138	0	310	126,448	117,918	8,530
Third Party Payments	0	0	0	0	0	0
Transfer Payments	0	0	0	0	0	0
Support Services	0	0	0	0	0	0
Depreciation and Impairment Losses	5,135	0	620	5,755	0	5,755
GROSS EXPENDITURE	131,995	0	930	132,925	118,640	14,285
Income						
Government Grants	(153,330)	0	7	(153,323)	(144,793)	(8,530)
Other Reimbursements and Contributions	(1,159)	0	0	(1,159)	(1,159)	(0,000)
Customer and Client Receipts	(1,100)	0	0	(1,100)	(1,100)	0
Interest	0	0	0	0	0	0
Recharges	0	0	0	0	0	0
Reserves	0	0	0	0	0	0
		Ī		Ī	-	
GROSS INCOME	(154,489)	0	7	(154,482)	(145,952)	(8,530)
NET EXPENDITURE	(22,494)	0	937	(21,557)	(27,312)	5,755

Major Items	£000	fte
Depreciation adjustments	621	
Technical adjustments	316	
TOTAL	937	0.0

Other Children Schools and Families Budgets

This budget covers asylum seeker costs, past and present pension and redundancy costs, ESG income and PFI unitary charges.

FULL TIME EQUIVALENTS

Number of Permanent Staff Number of DSG Staff Number of Fixed term contracts Total FTE

2016/17	2017/18
18.6	18.7
0.0	0.0
0.0	0.0
18.6	18.7

SUBJECTIVE ANALYSIS OF ESTIMATES	2016/17		Other	2017/18	2017/18 DSG	2017/18 LA
	Estimate £000	Inflation £000	Variations £000	Estimate £000	Estimate £000	Estimate £000
Expenditure						
Employees	2,942	40	(5)	2,977	0	2,977
Premises	7	0	(2)	5	0	5
Transport	4	0	Ó	4	0	4
Supplies and Services	388	484	(277)	595	0	595
Third Party Payments	10,819	153	(245)	10,727	0	10,727
Transfer Payments	0	0	0	0	0	0
Support Services	206	0	0	206	0	206
Depreciation and Impairment Losses	0	0	0	0	0	0
GROSS EXPENDITURE	14,366	677	(529)	14,514	0	14,514
Income						
Government Grants	(2,923)	0	88	(2,835)	0	(2,835)
Other Reimbursements and Contributions	(2,347)	0	0	(2,347)	0	(2,347)
Customer and Client Receipts	(55)	0	(6)	(61)	0	(61)
Interest	(46)	0	0	(46)	0	(46)
Recharges	Ó	0	0	Ó	0	0
Reserves	0	0	0	0	0	0
GROSS INCOME	(5,371)	0	82	(5,289)	0	(5,289)
NET EXPENDITURE	8,995	677	(447)	9,225	0	9,225

Major Items	£000	fte
Savings	(155)	(0.4)
Overhead adjustments	0	
Use of Reserves adjustment	(194)	
Technical adjustments	(98)	
TOTAL	(447)	0.0



2017/2018 ESTIMATES

ENVIRONMENT AND REGENERATION DEPARTMENT

SUMMARY: ENVIRONMENT & REGENERATION

FULL TIME EQUIVALENTS (FTE)
Permanent Staff
Fixed Term Contract
Total FTE

2016/17	2017/18
620	308
9	5
628	313

SERVICE AREA ANALYSIS				
Street Scene and Waste				
Public Protection and Development				
Sustainable Communities				
Senior Management and Support				
TOTAL EXPENDITURE				

CHANGE BETWEEN YEARS						
2016/2017		Other	2017/2018			
Original Estimate	Inflation	Variations	Estimate			
£000	£000	£000	£000			
16,759	424	(1,214)	15,969			
(9,346)	80	435	(8,831)			
13,817	191	3,010	17,018			
0	20	104	124			
21,230	715	2,335	24,280			

Departmental Summary

FULL TIME EQUIVALENTS (FTE)
Permanent Staff
Fixed Term Contract
Total FTE

2016/17	2017/18		
620	308		
9	5		
628	313		

SUBJECTIVE ANALYSIS OF ESTIMATES	2016/2017		Other	2017/2018
	Original Estimate	Inflation	Variations	Estimate
	£000	£000	£000	£000
Expenditure				
Employees	23,153	370	(8,356)	15,167
Premises	3,034	37	125	3,196
Transport	8,690	37	(27)	8,700
Supplies and Services	3,385	65	(168)	3,282
Third Party Payments	9,899	206	6,100	16,205
Transfer Payments	2	0	0	2
Support Services	9,092	0	0	9,092
Depreciation and Impairment Losses	9,539	0	4,337	13,876
GROSS EXPENDITURE	66,794	715	2,011	69,520
Income				
Government Grants	(116)	0	32	(84)
Other Reimbursements and Contributions	(3,351)	0	(498)	(3,849)
Customer and Client Receipts	(39,653)	0	790	(38,863)
Recharges	(2,443)	0	0	(2,443)
Reserves	0	0	0	0
GROSS INCOME	(45,563)	0	324	(45,239)
NET EXPENDITURE	21,230	715	2,335	24,280

Major Items	£000	fte
Savings	(3,676)	(310)
Growth	1,582	9
Depreciation adjustments	4,337	
Overheads adjustments	0	
Transfer between departments	2	
Technical adjustments	613	
Use of Reserves adjustments	(523)	(5)
TOTAL	2,335	(306.3)

Street Scene and Waste: Transport Services, Waste Management and Operations.

FULL TIME EQUIVALENTS (FTE)
Permanent Staff
Fixed Term Contract
Total FTE

2016/17	2017/18
302	69
0	0
302	69

SUBJECTIVE ANALYSIS OF ESTIMATES	2016/2017		Other	2017/2018
	Original Estimate	Inflation	Variations	Estimate
	£000	£000	£000	£000
Expenditure				
Employees	9,371	223	(5,676)	3,918
Premises	254	1	0	255
Transport	8,092	29	14	8,135
Supplies and Services	694	9	72	775
Third Party Payments	6,543	162	4,510	11,215
Transfer Payments	2	0	0	2
Support Services	2,932	0	0	2,932
Depreciation and Impairment Losses	1,104	0	(182)	922
GROSS EXPENDITURE	28,992	424	(1,262)	28,154
Income				
Government Grants	0	0	0	0
Other Reimbursements and Contributions	(874)	0	(173)	(1,047)
Customer and Client Receipts	(11,359)	0	221	(11,138)
Recharges	0	0	0	0
Reserves	0	0	0	0
GROSS INCOME	(12,233)	0	48	(12,185)
NET EXPENDITURE	16,759	424	(1,214)	15,969

Major Items	£000	fte
Covinge	(0.440)	(004.7)
Savings	(2,140)	(224.7)
Growth	825	
Depreciation adjustments	(182)	
Overheads adjustments	0	
Transfer between departments	1	
Technical adjustments	282	
Use of reserves adjustments	0	
TOTAL	(1,214)	(224.7)

Public Protection: Regulatory Services Partnership, Parking Control, Safer Merton.

FULL TIME EQUIVALENTS (FTE)
Permanent Staff
Fixed Term Contract
Total FTE

2016/17	2017/18
142	131
0	0
142	131

SUBJECTIVE ANALYSIS OF ESTIMATES	2016/2017 Original Estimate	Inflation	Other Variations	2017/2018 Estimate
	£000	£000	£000	£000
Expenditure				
Employees	5,663	55	(327)	5,391
Premises	621	6	(1)	626
Transport	170	2	(41)	131
Supplies and Services	569	8	(29)	548
Third Party Payments	615	9	(88)	536
Transfer Payments	0	0	0	0
Support Services	1,779	0	0	1,779
Depreciation and Impairment Losses	132	0	(20)	112
GROSS EXPENDITURE	9,549	80	(506)	9,123
Income				
Government Grants	(108)	0	32	(76)
Other Reimbursements and Contributions	(1,168)	0	(67)	(1,235)
Customer and Client Receipts	(17,618)	0	976	(16,642)
Recharges	(17,018)	0	970	(10,042)
Reserves	0	0		0
Reserves	U	U		U
GROSS INCOME	(18,894)	0	941	(17,953)
NET EXPENDITURE	(9,346)	80	435	(8,831)

Major Items	£000	fte
Savings	171	(9.0)
Depreciation adjustments	(20)	(0.0)
Overheads adjustments Technical adjustments	0 284	
Use of Reserves adjustments		
TOTAL	435	(9.0)

Sustainable Communities: Traffic and Highway Services, Development Control, Building Control, Physical Regeneration, Spatial Planning and Policy, Regeneration Partnerships, Property Management, Greenspaces, Leisure and Culture Development, Transport Planning & Safety Education, Business Performance.

FULL TIME EQUIVALENTS (FTE)
Permanent Staff
Fixed Term Contract
Total FTE

2016/17	2017/18
166	97
9	5
175	101

SUBJECTIVE ANALYSIS OF ESTIMATES	2016/2017 Original Estimate	Inflation	Other Variations	2017/2018 Estimate
Evmonditure	£000	£000	£000	£000
Expenditure Employees	7,366	75	(0.467)	4,974
Premises	2,158	30	(2,467) 126	2,314
Transport	2,138 420	6	_	425
Supplies and Services	1,918	45	(1) (194)	1,769
Third Party Payments	2,741	35	1,672	4,448
Transfer Payments	2,741	0	1,072	4,448
Support Services	4,250	0	0	4,250
Depreciation and Impairment Losses	8,304	0	4,539	12,843
Depressation and impairment 2000co	0,004	O	4,000	12,040
GROSS EXPENDITURE	27,157	191	3,675	31,023
Income				
Government Grants	(8)	0	0	(8)
Other Reimbursements and Contributions	(1,309)	0	(258)	(1,567)
Customer and Client Receipts	(10,675)	0	(407)	(11,082)
Recharges	(1,347)	0	0	(1,347)
Reserves	(0)	0	0	(0)
GROSS INCOME	(13,340)	0	(665)	(14,005)
NET EXPENDITURE	13,817	191	3,010	17,018

Major Items	£000	fte
Savings	(1,805)	(78.5)
Growth	757	8.5
Depreciation adjustments	4,539	
Overheads adjustments	0	
Transfer between departments	1	
Technical adjustments	41	
Use of Reserves adjustments	(523)	-5.0
TOTAL	3,010	(75.0)

Senior Management and Support: The Department's senior management and secretarial support.

FULL TIME EQUIVALENTS (FTE)
Permanent Staff
Fixed Term Contract
Total FTE

2016/17	2017/18
9	11
0	0
9	11

SUBJECTIVE ANALYSIS OF ESTIMATES	2016/2017		Other	2017/2018
	Original Estimate	Inflation	Variations	Estimate
	£000	£000	£000	£000
Expenditure				
Employees	753	17	114	884
Premises	1	0	0	1
Transport	8	0	1	9
Supplies and Services	203	3	(17)	189
Third Party Payments	0	0	6	6
Transfer Payments	0	0	0	0
Support Services	131	0	0	131
Depreciation and Impairment Losses	0	0	0	0
GROSS EXPENDITURE	1,096	20	104	1,220
Income				
Government Grants	0	0	0	0
Other Reimbursements and Contributions	0	0	0	0
Customer and Client Receipts	0	0	0	0
Recharges	(1,096)	0	0	(1,096)
Reserves	0	0	0	0
GROSS INCOME	(1,096)	0	0	(1,096)
NET EXPENDITURE	0	20	104	124

Major Items	£000	fte
Savings Overheads adjustments Technical adjustments Use of Reserves adjustments	98 0 6 0	2.4
TOTAL	104	2.4



2017/2018 ESTIMATES

COMMUNITY AND HOUSING DEPARTMENT

SUMMARY: COMMUNITY AND HOUSING

Number of FTE Staff Number of FTE PCT TUPE staff Number of Fixed Term contract **Total FTE**

2016/17	2017/18
409.87	366.23
22.18	6.75
2.00	14.13
434.05	387.11

SERVICE AREA ANALYSIS	2016/17			2017/18
	Original		Other	
	Estimate	Inflation	Variations	Estimate
	£000	£000	£000	£000
Adult Social Care	51,017	792	8,177	59,986
Libraries and Heritage	2,864	42	(222)	2,684
Merton Adult Education	(68)	30	(86)	(124)
Housing General Fund	2,010	63	147	2,220
Senior Management	396	22	(23)	395
NET EXPENDITURE	56,219	949	7,993	65,161

COMMUNITY AND HOUSING DEPARTMENT Total

The department includes Adult Social Care, Housing, Libraries and Merton Adult Education.

FULL TIME EQUIVALENTS

Number of FTE Staff Number of FTE PCT TUPE staff Number of Fixed Term contract **Total FTE**

2016/17	2017/18	
409.87	366.23	
22.18	6.75	
2.00	14.13	
434.05	387.11	

 MAE

(104)

2016/17			2017/18
_			
			Estimate
£000	£000	£000	£000
•	_		15,638
•	_	, ,	952
<i>'</i>			1,474
	_		4,097
41,216	618	8,753	50,586
10,012	0	610	10,622
7,660	0	(179)	7,481
465	0	(86)	379
83,949	949	6,331	91,230
, , ,	0	,	(1,391)
(8,675)	0	(2,096)	(10,771)
(11,750)	0	803	(10,947)
0	0	0	0
(2,960)	0	0	(2,960)
0	0	0	0
(27,730)	0	1,661	(26,069)
56,219	949	7,993	65,161
			65,265
	Original Estimate £000 17,051 971 1,441 5,133 41,216 10,012 7,660 465 83,949 (4,345) (8,675) (11,750) 0 (2,960) 0 (27,730)	Original Estimate £000 Inflation £000 17,051 218 971 16 1,441 22 5,133 76 41,216 618 10,012 0 7,660 0 465 0 83,949 949 (4,345) 0 (8,675) 0 (11,750) 0 0 0 (2,960) 0 (27,730) 0	Original Estimate £000 Inflation £000 Other Variations £000 17,051 218 (1,631) 971 16 (34) 1,441 22 12 5,133 76 (1,112) 41,216 618 8,753 10,012 0 610 7,660 0 (179) 465 0 (86) 83,949 949 6,331 (4,345) 0 2,954 (8,675) 0 (2,096) (11,750) 0 803 0 0 0 (2,960) 0 0 (27,730) 0 1,661

Major Items	£000	fte
Salary-Savings	(1,628)	(12.73)
Savings-Other	(2,175)	0
Growth	9,345	0
Overheads adjustments	(179)	0
Depreciation adjustments	(86)	0
Rebasing of Income	0	0
Technical adjustments	661	0
Transfers between departments	571	0
Grants	954	0
Other	796	0
Use of Reserves Adjustment	0	0.00
TOTAL	8,259	(12.73)

COMMUNITY AND HOUSING DEPARTMENT Adult Education

Cabinet have approved decision to move the Adult Education model to a Commissioing model. This has become effective as of September 2016. Service Providers are South Thames College and Groundwork London

FULL TIME EQUIVALENTS

Number of FTE Staff

Number of Fixed Term contract

Total FTE

2016/17	2017/18		
28.26	4.66		
0.00	0.00		
28.26	4.66		

SUBJECTIVE ANALYSIS OF ESTIMATES	2016/17			2017/18
			Other	
	Original	Inflation	Variations	Estimate
	£000	£000	£000	£000
Expenditure				
Employees	1,412	23	(1,130)	305
Premises	166	2	(113)	55
Transport	3	0	(3)	0
Supplies and Services	352	5	(189)	168
Third Party Payments	0	0	891	891
Transfer Payments	0	0	(162)	(162)
Support Services	179	0	(179)	0
Depreciation and Impairment Losses	86	0	(86)	0
GROSS EXPENDITURE	2,198	30	(971)	1,257
Income				
Government Grants	(1,463)	0	89	(1,374)
Other Reimbursements and Contributions	(1,463)	0	09	(1,374)
	(803)	0	796	(7)
Customer and Client Receipts Interest	1 2	0	790	(7) 0
	0	0		0
Recharges Reserves	0	0	0	0
Reserves	U	U	0	U
GROSS INCOME	(2,266)	0	885	(1,381)

Major Items	£000	fte
Salaries	(1,130)	
Growth	0	
Overheads adjustments	(179)	
Depreciation adjustments	(86)	
Rebasing of Income	0	
Technical adjustments	586	
Transfers between departments	0	
Grants	89	
Other Income	796	
Use of Reserves Adjustment	0	
TOTAL	76	0.00

COMMUNITY AND HOUSING DEPARTMENT Library & Heritage Services

Services are provided through three main town centre libraries, Mitcham, Morden, Wimbledon and four neighbourhood libraries, Donald Hope, Pollards Hill, Raynes Park and West Barnes. Additional services available are home visits and school services. Also available is the Heritage Service located at Morden Library.

FULL TIME EQUIVALENTS	2016/17	2017/18
Number of FTE Staff	42.71	30.28
Number of Fixed Term Contract	1.00	3.34
Total FTE	43.71	33.62

SUBJECTIVE ANALYSIS OF ESTIMATES	2016/17			2017/18
	Original		Other	
	Estimate	Inflation	Variations	Estimate
	£000	£000	£000	£000
Expenditure				
Employees	1,348	28	(300)	1,076
Premises	403	8	96	507
Transport	4	0	(0)	4
Supplies and Services	449	5	(55)	399
Third Party Payments	27	1	(10)	18
Transfer Payments	0	0	0	0
Support Services	688	0	0	688
Depreciation and Impairment Losses	303	0	(2)	301
GROSS EXPENDITURE	3,222	42	(271)	2,993
Income				
Government Grants	0	0	0	0
Other Reimbursements and Contributions	(42)	0	42	0
Customer and Client Receipts	(316)	0	7	(309)
Interest	0	0	0	0
Recharges	0	0	0	0
Reserves	0	0	0	0
GROSS INCOME	(358)	0	49	(309)
NET EXPENDITURE	2,864	42	(222)	2,684

Major Items	£000	fte
Salary-Savings	(213)	(8.78)
Savings- Other	(40)	
Growth	0	
Overheads adjustments	0	
Depreciation adjustments	0	
Rebasing of Income	0	
Technical adjustments	6	
Transfers between departments	25	
Grants	0	
Other	0	
Use of Reserves Adjustment	0	
TOTAL	(222)	(8.78)

COMMUNITY AND HOUSING DEPARTMENT Housing General Fund

Housing Needs and Enabling Service

FULL TIME EQUIVALENTS	2016/17	2017/18
Number of FTE Staff	26.82	23.33
Number of Fixed Term Contract	0.00	1.00
Total FTE	26.82	24.33

SUBJECTIVE ANALYSIS OF ESTIMATES	2016/17			2017/18
	Original		Other	
	Estimate	Inflation	Variations	Estimate
	£000	£000	£000	£000
Expenditure				
Employees	1,119	36	(150)	1,005
Premises	39	1	(1)	39
Transport	28	1	0	29
Supplies and Services	219	4	(37)	186
Third Party Payments	2,262	22	12	2,296
Transfer Payments	249	0	322	571
Support Services	292	0	0	292
Depreciation and Impairment Losses	0	0	0	0
GROSS EXPENDITURE	4,208	63	147	4,418
Income				
Government Grants	(2,000)	0	2,000	0
Other Reimbursements and Contributions	(20)	0	(2,000)	(2,020)
Customer and Client Receipts	(178)	0	Ó	(178)
Interest	Ô	0	0	Ó
Recharges	0	0	0	0
Reserves	0	0	0	0
GROSS INCOME	(2,198)	0	0	(2,198)
NET EXPENDITURE	2,010	63	147	2,220

Major Items	£000	fte
Savings Staff	(135)	0.00
Savings Non-apy	(37)	
Growth	0	
Overheads adjustments	0	
Depreciation adjustments	0	
Rebasing of Income	0	
Technical adjustments	(3)	
Transfer from Corporate- Temporary Accommodation	322	
Grants	0	
Other	0	
Use of Reserves Adjustment	0	
TOTAL	147	0.00

COMMUNITY AND HOUSING DEPARTMENT Adult Social Care

This area includes Older People, Mental Health, Learning Disability, Physical Disability and sensory Impaired clients. It also includes No Recourse to Public Fund, aids support and substance misuse clients, concessionary fares and clients receiving other services.

FULL TIME EQUIVALENTS

Number of FTE Staff Number of FTE PCT TUPE staff Number of Fixed Term Contract **Total FTE**

2016/17	2017/18	
310.08	305.96	
22.18	6.75	
1.00	9.79	
333.26	322.50	

SUBJECTIVE ANALYSIS OF ESTIMATES	2016/17			2017/18
	Original		Other	
	Estimate	Inflation	Variations	Estimate
	£000	£000	£000	£000
Expenditure				
Employees	12,948	112	(34)	13,026
Premises	363	5	(16)	352
Transport	1,406	21	14	1,441
Supplies and Services	3,976	59	(825)	3,210
Third Party Payments	38,927	595	7,859	47,381
Transfer Payments	9,763	0	450	10,213
Support Services	6,466	0	(0)	6,466
Depreciation and Impairment Losses	76	0	2	78
GROSS EXPENDITURE	73,925	792	7,449	82,166
GROSS EXPENDITURE	73,925	792	7,449	82,166
	,		7,449 865	·
Income	(882)	792 0 0	865	(17)
Income Government Grants	(882) (8,613)	0		(17) (8,751)
Income Government Grants Other Reimbursements and Contributions	(882)	0	865 (138)	(17)
Income Government Grants Other Reimbursements and Contributions Customer and Client Receipts	(882) (8,613) (10,453)	0 0	865 (138) (0)	(17) (8,751)
Income Government Grants Other Reimbursements and Contributions Customer and Client Receipts Interest	(882) (8,613) (10,453)	0 0 0	865 (138) (0) 0	(17) (8,751) (10,453) 0
Income Government Grants Other Reimbursements and Contributions Customer and Client Receipts Interest Recharges	(882) (8,613) (10,453) 0 (2,960)	0 0 0	865 (138) (0) 0	(17) (8,751) (10,453) 0
Income Government Grants Other Reimbursements and Contributions Customer and Client Receipts Interest Recharges	(882) (8,613) (10,453) 0 (2,960)	0 0 0	865 (138) (0) 0	(17) (8,751) (10,453) 0

Major Items	£000	fte
Salary-Savings	(150)	(3.95)
Savings- other	(2,098)	
Growth	9,345	
Overheads adjustments	0	
Depreciation adjustments	0	
Rebasing of Income	0	
Technical adjustments	95	
Transfers between departments	224	
Grants	865	
Other	0	
Use of Reserves Adjustment	0	
TOTAL	8,281	(3.95)

COMMUNITY AND HOUSING DEPARTMENT Senior Management

This area includes the cost of the Director and Executive Assistant

FULL TIME EQUIVALENTS

Number of FTE Staff

Number of Fixed Term Contract

Total FTE

2016/17	2017/18	
2.00	2.00	
0.00	0.00	
2.00	2.00	

SUBJECTIVE ANALYSIS OF ESTIMATES	2016/17			2017/18
	Original		Other	
	Estimate	Inflation	Variations	Estimate
	£000	£000	£000	£000
Expenditure				
Employees	224	19	(17)	226
Premises	0	0	0	0
Transport	0	0	0	0
Supplies and Services	137	3	(6)	134
Third Party Payments	0	0	0	0
Transfer Payments	0	0	0	0
Support Services	35	0	0	35
Depreciation and Impairment Losses	0	0	0	0
GROSS EXPENDITURE	396	22	(23)	395
Income				
Government Grants	0	0	0	0
Other Reimbursements and Contributions	0	0	0	0
Customer and Client Receipts	0	0	0	0
Interest	0	0	0	0
Recharges	0	0	0	0
Reserves	0	0	0	0
ODOGG INCOME			_	_
GROSS INCOME	0	0	0	0

Major Items	£000	fte
Savings	0	
Growth	0	
Overheads adjustments	0	
Depreciation adjustments	0	
Rebasing of Income	0	
Technical adjustments	(23)	
Transfers between departments	0	
Grants	0	
Other	0	
Use of Reserves Adjustment		
TOTAL	(23)	0.00

COMMUNITY AND HOUSING DEPARTMENT Public Health

Public Health services comprise• Mandatory Services: Sexual health, NHS health checks, National Child Measurement Programme, Support to Clinical Commissioning groups, and assurance of health emergency preparedness.• Universal Services: Smoking cessation, Drugs and alcohol, Obesity and Health Visiting Services.

FULL TIME EQUIVALENTS

Number of FTE Staff Number of Fixed Term Contracts

Total FTE

2016/17	2017/18	
9.93	10.56	
6.00	6.00	
15.93	16.56	

SUBJECTIVE ANALYSIS OF ESTIMATES	2016/17			2017/18
	Original		Other	
	Estimate	Inflation	Variations	Estimate
	£000	£000	£000	£000
Expenditure				
Employees	1,090	0	27	1,117
Premises	2	0	0	2
Transport	2	0	0	2
Supplies and Services	3,750	0	(274)	3,476
Third Party Payments	6,886	0	(686)	6,200
Transfer Payments	0	0	0	0
Support Services	167	0	0	167
Depreciation and Impairment Losses	0	0	0	0
GROSS EXPENDITURE	11,897	0	(933)	10,964
		_	(1117)	-,
Income				
Government Grants	(11,181)	0	454	(10,727)
Other Reimbursements and Contributions	(300)	0	79	(221)
Customer and Client Receipts	0	0	0	Ô
Interest	0	0	0	0
Recharges	0	0	0	0
Reserves	0	0	0	0
GROSS INCOME	(11,481)	0	533	(10,948)
NET EXPENDITURE	416	0	(400)	16

Major Items	£000	fte
Savings	0	
Growth	0	1
Salaries	27	
Overheads adjustments	0	1
Depreciation adjustments	0	1
Rebasing of Income	0	1
Technical adjustments	(960)	1
Transfers between departments	0	
Grants	454	
Other Income	79	
Use of Reserves Adjustment	0	
TOTAL	(400)	0.00

Committee: Cabinet

Date: 12 December 2016

Wards: All

Subject: Council tax and Council spending consultation

Lead officer: Ged Curran, Chief Executive

Contact officer: Kris Witherington, Consultation and Community Engagement Manager

Recommendations:

A. That Cabinet note the results of the Council tax and council spending consultation and the feedback that the Council has received.

B That Cabinet agrees to take the Council consultation and feedback into account in developing a budget strategy for 2017/18 and the medium term financial strategy. The strategies to be informed by: the financial position of the council; the consultation results; the administration's manifesto; the pressure on services and the impact of decisions on residents.

1 PURPOSE OF REPORT AND EXECUTIVE SUMMARY

- 1.1. The report sets out the results from the consultation on future arrangements for setting council tax levels and the priorities for council spending.
- 1.2. The consultation took place between 9 September and 4 November 2016 and involved a survey included in the autumn edition of My Merton and available online. 2,203 responses were received although this included 230 with no information provided by respondents in addition to their postcode.
- 1.3. The results show a clear majority support the July Principles as agreed by Cabinet in July 2011 and a clear majority of respondents favoured an increase in Council Tax with 22% supporting a continued freeze.

2 DETAILS

- 2.1. A questionnaire and covering information was included in the September edition of My Merton and distributed to more than 80,000 homes in Merton. This is included in Appendix 1. The survey was available on the Council's online consultation database and promoted on the Council website and social media channels. The consultation was also highlighted at the autumn meetings of the five Community Forums.
- 2.2. In total 2,203 valid responses were received to the consultation; a response was counted as invalid if it failed to include a valid postcode. 1,435 (65%) were completed online and 768 (35%) paper copies were received. Of the online responses 230 included no information other than the postcode so should be considered a nil response.

- 2.3. An additional 13 returns were received without a valid postcode and so were excluded from the results. To date four responses have been received more than a week after the deadline and therefore have not been included.
- 2.4. A detailed analysis of these results is set out in Appendix 2 with the main findings listed in this report.
- 2.5. The first question asked to what extent respondents agreed with the set of principles agreed by the Council in July 2011. There was a clear majority in support of these principles with 24% strongly agreeing and 55% agreeing. Only 13% disagreed with the principles. There were 842 comments on the priorities and these are analysed in Appendix 2.
- 2.6. Respondents were asked to select up to three service areas that they felt should be protected most of all. There were 1782 responses to this question and three service areas emerged as the highest priority:
 - Care services for older or disabled people including homecare and residential care 81%
 - Protecting vulnerable children and young people including support for children with disabilities 65%
 - Rubbish collections, street sweeping, litter and fly-tip removal 55%
 - All other services areas received less than 22% of responses
- 2.7. Respondents were asked to select up to three service areas that they felt needed protecting least of all. There were 1393 responses to this question and the five remaining service areas received the highest proportion:
 - Activities for young people 49%
 - Leisure centres, playgrounds and sports facilities 39%
 - Repairs and improvements to roads and pavements 39%
 - Libraries 34%
 - Parks and open spaces 25%
- 2.8. There was also an opportunity to suggest ways the council could either reduce spending or increase income. There were 830 responses to this question and a detailed analysis can be found in Appendix 2.
- 2.9. Respondents were asked to select what they felt would be the best choice for Merton's Council tax in 2017/18 and 2018/19 from the four options available. There were 1870 valid responses to this question and the results were:
 - Continue to freeze 22%
 - 1.99% increase 12%
 - 2% increase 17%
 - 3.99% increase 48%
- 2.10. In addition there were 27 paper responses where more than one option was selected and could therefore not be considered alongside the other results. Of these 14 selected all three options to increase council tax, 10 selected two of the options to increase council tax and three selected the option to freeze Council as well as one of the options to increase it.
- 2.11. Respondents were also asked if they had any comments about what should happen to council tax. There were 783 responses to this question and a detailed analysis is available in Appendix 2.

Demographic Profile

- 2.12. Respondents were asked to provide their gender, age, ethnicity and if they consider themselves to have a disability. These questions were voluntary and completed by 75%-80% of respondents. With a more complete dataset it would be possible to apply a weighting scheme to improve the statistical validity of the results but with the data available this would not be sufficiently reliable.
- 2.13. We are able to compare the demographic profile of the respondents to the population estimates for Merton. From this we can conclude that the respondents are more likely to be female (54% female to 46% male), more likely to be over 65 (30%) and more likely to be White British (79%) than the population at large. They are also less likely to report they have a disability (10%). More detail is provided in Appendix 2 including a comparison against the Merton population.
- 2.14. We are also able to analyse the responses by different groups to assess what impact the overrepresentation of some groups would have on the results. From this we can conclude that male respondents were more likely to prefer a freeze in council tax; respondents aged 25-44 were more likely to prefer a freeze; and disabled respondents were more likely to prefer a freeze and less likely to want to see a 3.99% increase. Due to the low base for the different ethnic groups it is not possible to assess the impact of different ethnicity on the responses. More detail is available in Appendix 2.
- 2.15. An analysis of the postcodes provided by respondents shows that more responses were received from SW19 postcodes than would be proportionate for the borough as a whole whilst fewer than would be pro were received from CR4 postcodes. This is also reflected in the responses from each electoral ward. Levels of response were lower in the eastern wards, particularly Pollards Hill, Lavender Fields and Longthornton. In comparison responses were much higher from Merton Park ward than anywhere else More detail is available in Appendix 2.
- 2.16. There was some variation in responses by post code with CR4 and SM4 more likely to prefer a continuing freeze than in other areas; and SW19 and SW20 more likely to prefer a 3.99% increase than in other areas. The responses by ward also showed four wards saw the option to freeze council tax preferred by more than one third of respondents: Ravensbury, St Helier, Pollards Hill and Lavender Fields. The 3.99% increase option was selected by 60% or more of respondents in Abbey, Hillside, and Raynes Park wards. In all wards, there was a majority in favour of increasing council tax in some form. More detail is available in Appendix 2.
- 2.17. There was some evidence of small numbers of multiple responses from single individuals and evidence of structured responses with groups of individuals completing the survey in exactly the same fashion. In both cases these activities were not sufficient to have had an impact on the overall results.

Organisational responses

2.18. Although not specifically invited there were five responses received from organisations, one through the online survey from the RNIB, three in the

- form of statements from Merton Centre for Independent Living, Merton Clinical Commissioning Group and Merton Lib Dems. These are included in Appendix 3.
- 2.19. The fifth response was from Mitcham and Morden Labour Party and included the results of their own survey of residents in that constituency. They received 2,760 responses to the survey with 1,943 (73%) agreeing there should be no increase in council tax. Of the 645 (24%) who said their should be an increase in council tax 185 said this should be 1.99%; 268 said it should be 2%; 192 said it should be 3.99%. A letter from Mitcham and Morden Labour Party detailing these results can be found in Appendix 3. In it the Leader states: "On an issue such as Council Tax a regressive form of taxation that impacts more heavily on the less well-off I felt that it was important that the voices of all residents were heard. I believe that the results of the Labour Party consultation will be helpful as we seek to represent all the residents of the borough, and will go some way towards balancing the Council's consultation."
- 2.20. In recommending the budget for 2017/18 and in settling the medium term financial strategy for future years the Cabinet has a duty to take into account all relevant matters and to exclude irrelevant considerations. These matters will include the financial position of the council; the consultation results; the administration's manifesto; the pressure on services and the impact of decisions on residents.

3 ALTERNATIVE OPTIONS

3.1. The results are to note and consider as part of the decision setting council tax for 2017/18, therefore there are no alternative options.

4 CONSULTATION UNDERTAKEN OR PROPOSED

4.1. The report sets out the consultation that was undertaken.

5 TIMETABLE

- 5.1. The consultation took place between 9 September and 4 November 2016.
- 5.2. The decision on Council Tax levels for 2017/18 will be recommended at Cabinet on the 13 February for full Council on the 1 March 2017.
- 5.3. The Overview and Scrutiny Commission has asked to receive the results of this consultation at a future meeting to be agreed.

6 FINANCIAL, RESOURCE AND PROPERTY IMPLICATIONS

6.1. The administration of the consultation involved significant officer time but limited costs. Including the survey in My Merton and posting it online did not incur any additional costs, whilst the postage cost for the responses returned currently stands at £313. This will be met through Departmental budgets.

7 LEGAL AND STATUTORY IMPLICATIONS

7.1. Members are asked to consider responses from residents and other groups to the Council's consultation on council tax and council spending. Members should be satisfied that the Council's consultation was undertaken at an early stage of the decision making process and ensure that the views

expressed are conscientiously taken into account when making decisions on the Business Plan for 2017/18. Members should also be satisfied that the Council consulted persons considered likely to have an interest in and affected by the proposals; that there was ample time and means for consultees to express their views; that there was sufficient information made available to enable consultees to make informed comments and that the consultation was carried out effectively.

- 7.2. Members have also been provided with submissions from organisations, which are provided as additional information received by the council. The material expresses the views of organisations and results of exercises undertaken by them and should be noted in that context
- 7.3. The individual responses to the survey will not be made available publicly without ensuring anything that could identify individuals is removed in order to assure compliance with the Data Protection Act.
- 8 HUMAN RIGHTS, EQUALITIES AND COMMUNITY COHESION IMPLICATIONS
- 8.1. Appendix 2 includes a detailed analysis by demographic factors to address equalities considerations.
- 9 CRIME AND DISORDER IMPLICATIONS
- 9.1. There are no crime and disorder implications
- 10 RISK MANAGEMENT AND HEALTH AND SAFETY IMPLICATIONS
- 10.1. There are no risk management and health and safety implications
- 11 APPENDICES THE FOLLOWING DOCUMENTS ARE TO BE PUBLISHED WITH THIS REPORT AND FORM PART OF THE REPORT
 - Appendix 1 Copy of the survey published in My Merton
 - Appendix 2 Analysis of the responses received to the consultation
 - Appendix 3 Responses received from RNIB, MCIL, Merton Lib Dems, Merton CCG and Mitcham and Morden Labour Party.
- 12 BACKGROUND PAPERS
- 12.1. None





Have your say on council tax and council spending



-

Have your say on council tax and council spending

Merton Council has frozen your council tax since 2010 and has promised to do so until March 2019.

However, council services are coming under increasing financial pressure. The funding we receive from the government to provide local services has been cut significantly, while demand has increased.

This means that on top of the savings we've been forced to make so far, we are now facing an additional £20m of cuts over the next few years.

The local NHS also has a number of funding issues and have told us they will not be able to sustain the funding they give us if we do not raise council tax. Although we would still need to make cuts, increasing your council tax by 2% could reduce the estimated £20m of cuts to around £18m, for example.

Up until now, the council has ensured that adult social care and children's services have received less of a share of the cuts than other areas.


We want to know what you think. Would you be willing to pay extra council tax in 2017/18 and 2018/19? If so, how much extra? Would you prefer any additional council tax to help reduce the cuts to just one council service (adult social care), or all areas?

These are all questions we want answers to from you.

We hope as many residents as possible will fill in and return the survey overleaf by the deadline of

November 4. We want to hear what council taxpayers think so that the important decisions we make about your council tax and your services are based on what you want.

You can also fill in the survey online at www.merton.gov.uk/consultation.



Living within our means

Since 2010 the government funding received by councils has reduced by more than 40%. In Merton we have tightened our belts and reduced our spending in all service areas so that we can live within our means. We have also raised charges where we can, and will continue to use our reserves where available to slow down some of the impact of the cuts.

We have frozen council tax since 2010, and promise to do so until March 2019. However by 2020 we will need to make further savings of £20million, each and every year.

Last year the government allowed councils to increase council tax by up to 1.99% without a referendum of local residents, and in addition to increase council tax by up to another 2%, that can only be used to fund social care for adults. Increasing council tax by 2% would raise an additional £1.5million, so it would not remove the need for cuts, but it would mean fewer cuts than the £2omillion we are facing.

We want to know what you think about the challenge we face and what choices we should be making.

	Δ
_	-(• ₩•)-
	()

Protecting vulnerable children and young people

including support for children with disabilities

Parks and open spaces

Section 1 Priorities

In July 2011 we agreed a set of principles that we use to guide the decisions we make about our services despite reduced funding. These were

 funding. These were Continue to provide everything that is statutory. Maintain services - within limits - to the vulnerable and elderly. Maintain clean streets and keep council tax low. Keep Merton as a good place for young people to go to school and grow up. Be the best it can for the local environment. All the rest should be open for discussion. 	Libraries Leisure centres, playgrounds and sports facilities Activities for young people Repairs and improvements to roads and pavements Q5 Do you have any suggestions for how we can reduce spending and/or increase income across our services?
Q 1 Please tell us to what extent you agree or disagree with our priorities Strongly Agree Agree Disagree Strongly Disagree Don't Know	Section 2 Council tax
Q2 Please tell us if you think there are any other priorities we should consider Q3 We provide a wide range of services that cost us	Q6 What do you think would be the best choice for Merton's overall council tax in 2017/18 and 2018/19? Continue to freeze my council tax so I pay Merton the same as last year Increase my council tax by 1.99% Increase my council tax by 2% to spend on adult social care only Increase my council tax by 3.99% Q7 Please tell us if you have any comments about what should happen with council tax in Merton
money to provide. From the list below please tell us which areas you think we should protect MOST of all. Please select up to three areas: Care services for older or disabled people including homecare and residential care Rubbish collections, street sweeping, litter and fly-tip removal Protecting vulnerable children and young people	Should happen with council tax in Merton
including support for children with disabilities Parks and open spaces Libraries	Please tell us your postcode (without a valid postcode we will not be able to consider your response).
 Leisure centres, playgrounds and sports facilities Activities for young people Repairs and improvements to roads and pavements 	You do not have to answer the following questions but doing so helps us see how representative the responses to the
Q4 Which services do you think we should protect LEAST of all? Please select up to three areas: Care services for older or disabled people including homecare and residential care Rubbish collections, street sweeping, litter and fly-tip removal	so helps us see how representative the responses to the survey are. What you tell us is strictly confidential and will not be used for any purpose other than analysing this survey. Are you Male Female Please tell us your age How would you describe your ethnicity Do you consider yourself to have a disability Yes No



-

-

To give us your views, complete the questions overleaf and return to us for free - no stamp is required. Fold along the lines, as per the instructions below and put it in the post.

c) Third fold back on this line and tuck in flap

Business Reply Licence Number RTHA-BRBJ-CKXE

2

ուսեսիկի||իկութերկեր

Council Tax & Council Spending Consultation Team 7th Floor Merton Civic Centre London Road MORDEN SM4 5DX

b) Second fold back on this line

a) First fold back on this line

Appendix 2 Analysis of the responses to the Council tax and council spending consultation

Question 1: Please tell us to what extent you agree or disagree with our priorities

This question was completed by 1900 respondents

Response	·		Percentage of Respondents
Strongly agree		454	23.89%
Agree		1046	55.05%
Disagree		175	9.21%
Strongly disagree		72	3.79%
Don't know		153	8.05%

There was no noticeable variation in responses by gender

Older people were more likely to agree strongly

Class peop	IC WCIC III	ore intery to	agree sire	Ji igiy			
Age	All	25 - 34	35 - 44	45 - 54	55 - 64	65 - 74	75 or
	ages						over
Strongly agree	26%	19%	16%	24%	25%	30%	47%
Agree	55%	63%	65%	52%	54%	51%	43%

Disabled respondents were slightly less likely to agree with 18% disagreeing compared to 12% of non-disabled respondents.

Question 2: Please tell us if you think there are any other priorities we should consider

Coding analysis to follow

Question 3: We provide a wide range of services that cost us money to provide. From the list below please tell us which areas you think we should protect MOST of all.

This was completed by 1782 respondents with up to three choices each.

Response	Number of	Percentage of
	Respondents	Respondents

Care services for older or disabled people including homecare and residential care	1452	81.48%
Rubbish collections, street sweeping, litter and fly-tip removal	899	50.45%
Protecting vulnerable children and young people including support for children with disabilities	1159	65.04%
Parks and open spaces	387	21.72%
Libraries	222	12.46%
Leisure centres, playgrounds and sports facilities	237	13.3%
Activities for young people	247	13.86%
Repairs and improvements to roads and pavements	372	20.88%

Female respondents were more likely to select care services (84% compared to 79%) and protecting vulnerable children (68% to 62%); male respondents were more likely to select rubbish and litter (54% to 49%).

Respondents aged over 55 were more likely to select care services for older or disabled people.

Age	All	25 - 34	35 - 44	45 - 54	55 - 64	65 - 74	75 or
	ages						over
% Care		71%	71%	79%	90%	87%	89%
services							

Disabled respondents were less likely to select protecting vulnerable young people, and more likely to select repairs to roads and pavements.

Question 4: Which services do you think we should protect LEAST of all?

This question was answered by 1393 respondents with up to three choices

Response	Number of Respondents	Percentage of Respondents
Care services for older or disabled people including homecare and residential care	90	6.46%
Rubbish collections, street sweeping, litter and fly-tip removal	154	11.06%
Protecting vulnerable children and young people including support for	104	7.47%

children with disabilities		
Parks and open spaces	347	24.91%
Libraries	468	33.6%
Leisure centres, playgrounds and sports facilities	549	39.41%
Activities for young people	678	48.67%
Repairs and improvements to roads and pavements	538	38.62%

There was no significant variation in responses by gender.

Older people (65+) were more likely to select parks and leisure services, and less likely to select repairs of roads and pavements. Disabled respondents were similarly more likely to select parks, libraries, and leisure services and less likely to select repairs to roads and pavements.

Question 5: Do you have any suggestions for how we can reduce spending and/or increase income across our services?

Coding analysis to follow

Question 6: What do you think would be the best choice for Merton's overall council tax in 2017/18 and 2018/19?

This question was answered by 1870 respondents.

Response	Number of Respondents	Percentage of Respondents
Continue to freeze my council tax so I pay Merton the same as last year	411	21.98%
Increase my council tax by 1.99%	233	12.46%
Increase my council tax by 2% to spend on adult social care only	320	17.11%
Increase my council tax by 3.99%	906	48.45%

There were 27 paper responses where more than one option was selected and could therefore not be considered alongside the other results. Of these 14 selected all three options to increase council tax, 10 selected two of the options to increase council tax and three selected the option to freeze Council as well as one of the options to increase it.

Male respondents were more likely to select a freeze in council tax (26% compared to 18%) whilst female respondents were more likely to select an increase of 1.99% or 3.99% (15% to 10% and 50% to 47% respectively).

Younger respondents were more likely to select a freeze in council take whilst older respondents were more likely to select the option of a 2% increase. The full breakdown by age group is set out below.

Age	All ages (base 1676)	25 - 34	35 - 44	45 - 54	55 - 64	65 - 74	75 or over
Freeze	22%	34%	32%	22%	17%	15%	18%
1.99%	13%	14%	14%	11%	12%	13%	16%
increase							
2%	17%	11%	7%	17%	19%	22%	27%
increase							
3.99%	49%	41%	47%	50%	53%	50%	38%
increase							

Disabled respondents were more likely to select either a freeze or a 2% increase than non-disabled respondents as set out below.

	Total (base 1687)	Disabled (base 173)	Non-disabled (base 1514)
Freeze	22%	30%	21%
1.99% increase	13%	13%	13%
2% increase	17%	24%	16%
3.99% increase	48%	33%	50%

Respondents who completed a paper questionnaire were more likely to select a council tax freeze compared to online respondents (30% to 17%) and less likely to select a 3.99% increase (42% to 52%).

There was some variation in responses by post code with CR4 and SM4 more likely to prefer a continuing freeze than in other areas; and SW19 and SW20 more likely to prefer a 3.99% increase than in other areas. The detail is set out below.

Post code	Freeze		1.99		2		3.99	
	Count	%	Count	%	Count	%	Count	%
CR4	49	28%	29	17%	42	24%	55	31%
KT3	13	22%	12	21%	8	14%	24	42%
SM4	96	34%	40	14%	49	17%	93	33%
SW19	177	19%	92	10%	143	16%	475	54%
SW20	56	13%	49	12%	70	17%	244	58%
All	411	22%	233	12%	320	17%	906	48%

The variations by area are further evidenced when postcodes are allocated to council wards. This shows a variation in those wanting council tax to remain frozen from a high of 43% in Ravensbury to a low of 13% in Raynes Park. Four wards saw this option preferred by more than one third of respondents: Ravensbury, St Helier, Pollards Hill and Lavender Fields

The 3.99% option was selected by 60% or more of respondents in Abbey, Hillside, and Raynes Park wards.

Ward	Total	Freeze		1.99		2		3.99	
	responses	Count	%	Count	%	Count	%	Count	%
Abbey	129	25	19%	10	8%	17	13%	77	60%
Cannon Hill	133	26	20%	15	11%	29	21%	63	47%
Colliers	52	13	25%	6	11%	6	11%	27	52%
Wood									
Cricket	41	8	20%	7	17%	8	20%	18	43%
Green									
Dundonald	127	21	17%	15	12%	22	17%	69	54%
Figges	41	11	27%	5	12%	10	24%	15	37%
Marsh									
Graveney	42	12	29%	6	14%	13	31%	11	26%
Hillside	126	21	17%	13	10%	16	13%	76	60%
Lavender	29	11	38%	2	7%	10	34%	6	21%
Fields									
Longthornton	29	8	28%	7	24%	7	24%	7	24%
Lower	60	19	32%	12	20%	7	12%	22	37%
Morden									
Merton Park	265	53	20%	26	10%	68	26%	118	45%
Pollards Hill	27	11	40%	7	26%	1	4%	8	30%
Ravensbury	51	22	43%	11	22%	8	17%	10	20%
Raynes Park	150	19	13%	21	14%	17	11%	93	62%
St Helier	50	21	42%	2	4%	7	14%	20	40%
Trinity	150	36	24%	22	15%	21	14%	71	47%
Village	106	23	22%	15	14%	13	12%	55	52%
West Barnes	113	21	19%	17	15%	14	12%	61	54%
Wimbledon	120	25	21%	10	8%	19	16%	66	55%
Park									
Outside	19	3	16%	2	11	3	16%	11	58%
borough									
Not listed	10	2	20%	2	20%	4	40%	2	20%
All	1870	411	22%	233	12%	320	17%	906	48%
responses									

Question 7: Please tell us if you have any comments about what should happen with council tax in Merton

Coding analysis to follow

Demographics

Age and gender

The gender and age profile of the sample has been compared to the GLA 2015 Round SHLAA-based Capped Household Size Model Population Projections for 2016 (released July 2016). This shows that respondents were more likely to be female and over 45 than the wider population.

Gender	% Respondents	% GLA
Male	46.2	49.6
Female	53.8	50.4

Age group	% Respondents	% GLA (adults only)
16 - 24	1	11
25 - 34	9	24
35 - 44	17	21
45 - 54	21	17
55 - 64	23	12
65 - 74	21	8
75 or over	9	7

Disability

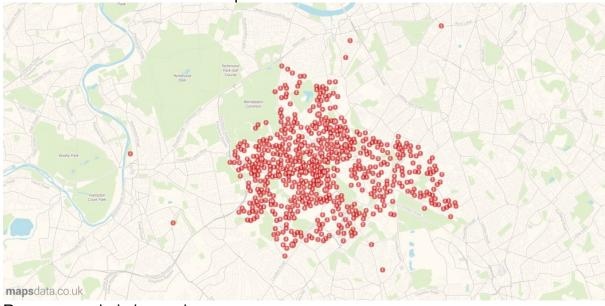
The 2011 census estimated disabled residents to make up 12.6% of the population. This compares to 10.2% of those respondents who answered the question stating that they felt they had a disability. Disabled respondents were more likely to be over 75 than non-disabled respondents (26% compared to 7%) but less likely to be in all other age groups.

Geography

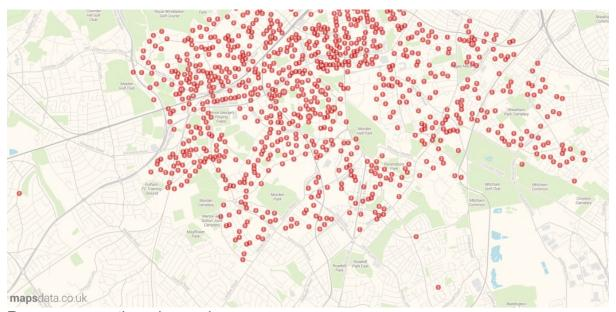
The postcode areas provided by respondents have been compared to the proportion of total postcodes in the borough to give an indication of representation across the borough. This appears to show a skew towards SW19, and mainly away from CR4.

Postcode	Responses by	% of total	% of total borough
	postcode	responses	postcodes
CR4	211	9.6%	23.8%
CR7	1	-	0.3%
KT3	66	3%	3%
SM3	1	-	-
SM4	320	14.5%	14.5%
SW16	25	1.1%	2.6%
SW17	15	0.7%	2.1%
SW18	7	0.3%	0.3%
SW19	1039	47.2%	38.6%
SW20	503	22.8%	14.6%
Outside of borough	14	0.6%	NA
Unknown	2	-	NA

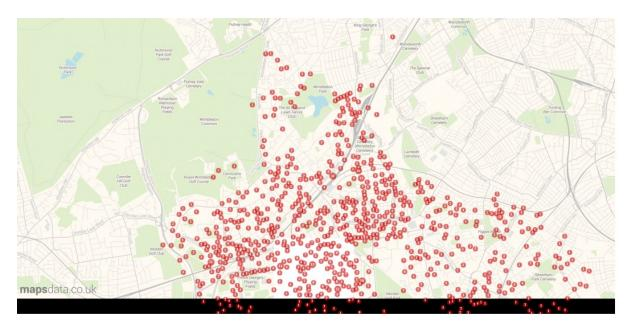
This can also be seen on the maps below.



Responses whole borough



Responses southern borough



Responses northern borough

When responses are allocated to electoral wards this confirms lower response rates from area in the east of the borough, in particular Pollards Hill, Lavender Fields and Longthornton. In comparison responses were much higher from Merton Park ward.

Appendix 3 Organisational Responses

RNIB

Response to Question 2

Thank you for the opportunity to respond to this consultation. We encourage you to consider the crucial role of the vision rehabilitation service delivered by the Merton Council; I hope that the below information is helpful in working towards the best possible outcomes for blind and partially sighted people. There is an urgent need to ensure that vision rehabilitation services get the right resources to 'See, plan and provide':

- See: everyone with a visual impairment receives a specialist face to face assessment.
- Plan: everyone has a plan in place, identifying the outcome of their assessment. The first two steps take place within 28 days of first contact with the council.
- Provide: any agreed vision rehabilitation support starts within 12 weeks of the person's initial contact with the council.

You will no doubt be aware that when vision rehabilitation services are properly resourced, the crucial training and advice they provide can make a huge difference to the daily lives of people experiencing sight loss. People can gain the skills and confidence to maximise their independence, participate in activities and access their community. By supporting blind and partially sighted people to live independently at home, it can also prevent, reduce or delay the need for expensive care packages whilst helping local authorities to meet their duty to provide preventative support under the Care Act. We understand that your council will soon be considering its budget for the coming year. During this process we urge you to consider the vital importance of vision rehabilitation. Given that numbers of blind and partially sighted people are increasing, we believe that ensuring the right resources now will prepare local services for the future. RNIB works with local authorities across the country to promote vision rehabilitation and share examples of best practice. For any support, feel free to contact us on campaigns@rnib.org.uk or visit www.rnib.org.uk/seeandplan

Response to Question 5

Please see response to question 3 regarding preventative value of vision rehabilitation support. RNIB has commissioned new research (scheduled for release in December) to demonstrate the cost savings that can be achieved by effective vision rehabilitation services.





"Council Tax and Council Spending"

Consultation Response from Merton Centre for Independent Living

November 2016

This is a formal consultation response on behalf of Merton Centre for Independent Living. We are a local user-led disabled people's organisation providing a range of services such as advice and advocacy to local disabled people.

Through our work we have direct and first-hand knowledge of what disabled people are experiencing on a day-to-day basis as a result of cuts to support in Adult Social Care (ASC), and in other areas of disabled people's lives. Our sound evidence base also allows us to extrapolate the likely impact of further cuts to services.

We will primarily refer to disabled people throughout this response, as our work is with disabled people, however, we recognise that older people also use ASC and will be facing very similar concerns as those described below.

In this response we will address the following:

- The current position of ASC following cuts
- The impact of future cuts to ASC
- The value and legitimacy of the consultation exercise
- Conclusions and recommended actions

In summary, disabled people in Merton are finding it extremely difficult to live independently due to cuts to ASC, particularly when combined with cuts in other areas of their lives too. Council plans for the year ahead, including further cuts, risk tipping disabled people into crisis. In addition, the consultation process has been divisive and undermines the relationship between disabled people and the Council.

The current position of ASC following cuts in Merton

A report from Healthwatch Merton¹ showed that even before the dramatic cuts of £5 million planned for 2016/17 (the year we are currently in), the quality of existing services was reducing and that preventative work was made impossible by cuts to services. Disabled and older people felt that their wellbeing would be reduced and people's physical health would worsen. Families would be put under immense strain and social connections severed. Disabled and older people would be made vulnerable by these cuts and the ultimate consequence for some was that life was no longer worth living.

In addition, the Council's own Business Plan pointed out that the cuts to services which were being implemented for 2016/17 meant that Merton couldn't meet its statutory duties².

At Merton CIL we have seen first-hand the multiple consequences of cuts to ASC through our work with local disabled people. This covers a diverse range of disabled people, reflective of our diverse society, and includes people with a support budget who are wanting to live a regular active life.

There are a number of problems with **assessments**, including difficulty accessing assessments, particularly for people who have a need, but don't have a formal diagnosis of impairment. There are long waits for assessments and the assessment process itself is lengthy. In some recent cases there has been a 2+ month wait between assessment and panel outcome. There is poor communication around how assessment decisions are made and the approach to reassessments is inconsistent with some people getting a full Care Act assessment and others getting a print out of a previous (non-Care Act) assessment and being asked to comment on it.

For people who receive a **personal budget**, these are not sufficient to meet people's needs and impose restrictions on people's lives such as fixed mealtimes, early bedtimes such as 8pm for a 40 year old man, and little provision for exercise, social lives or personal relationships. Reassessments are resulting in cuts to personal budgets with little justification of how this meets the Care Act.

¹http://www.healthwatchmerton.co.uk/sites/default/files/hwm_asc_focus_groups_write_up_report.pdf

Page 260

² http://democracy.merton.gov.uk/documents/s6630/Budget%20and%20Business%20Plan%202015-19.pdf

In one case, an active volunteer and community member was told he should consider cutting down on his activities - this is a breach of his rights.

Merton Council responded to a Freedom of Information request stating that nearly half of former ILF-users' care hours are being reduced³. As people's needs have not reduced, these cuts are not lawful. In addition, Merton received a £331,038 Former ILF Recipient grant in 2016/17 and another £320,137 is due from Central Government in 2017/18; where has this money gone? Why did the Council ringfence the ILF transition monies in 2015/16 but not in following years?

In one case we know of, there is a 20 per cent cut to someone's support, equivalent to nearly 2 days support a week. This is not uncommon and can be described as a life-limiting cut to support. Given that Merton CIL is in contact with only half of former ILF users, we are concerned for the wellbeing of those people who have not received advocacy support.

Now I have to pay extra if I wake up my carer to take me to the toilet in the night. If I am going out in the evening and having a drink, I have to decide if I should pay more money to get up in the night or if I should wear a [incontinence] pad instead (Merton CIL member)

For people whose support has been frozen following reassessment, increases in care costs mean that this is effectively a cut. We've also been made aware of a number of cases where people have been asked to pay more towards their care, even though they have not had an increase in their income; this is also effectively a cut.

In some cases this additional financial contribution, combined with higher care costs, has resulted in people being asked to pay more for their care than they receive in income such as benefits. This can lead to

³ https://www.inclusionlondon.org.uk/wp-content/uploads/2016/09/InclusionLondon ILF Report 2016.pdf

debt, and anxiety, quite apart from being contrary to Care Act guidance on Charging.

In an example, we have seen a disabled person who was so worried about their reduced package and getting into debt that they became depressed and were referred to counselling. However, the counselling venue was not accessible.

Direct payments users are not receiving the support or budget required to meet their employment obligations, such as not having a high enough personal budget to pay living wage, workplace pensions or to have adequate insurance. This is contrary to Care Act guidance, and as a result, direct payments users are losing their personal assistants (PAs) and finding it difficult to replace them because hourly rates have been frozen by the council for the last five years. In fact, Merton is in the lowest 25% of authorities nationally and one of the lowest in London in terms of the average amount it pays per hour for home care for older and disabled people - and all our neighbouring boroughs pay more.⁴

It is also not possible for direct payment users to hold money in reserve to cover issues such as sickness cover, contingency for differing week patterns, redundancy, etc as money is regularly clawed back by Merton.

In fact, we are aware of several situations where people who have received their personal budget have been unable to spend it because of the near impossibility of finding staff, and as a result have had the money clawed back – rather than, for example, having support to address the issue.

Where personal budgets are cut, there is no provision for direct payments users to manage the change as employers of PAs, for whom there is then no proper redundancy process, contrary to employment law.

There have also been cuts to residential and nursing care providers leading to similar issues around staff retention and being able to deliver quality care to people. This has been highlighted in a recent CQC report.⁵

_

⁴ http://www.ukhca.co.uk/pdfs/ukhca homecare deficit 2016 final.pdf

⁵http://www.cgc.org.uk/content/state-of-care

In yet another example, we are supporting someone who was safeguarded into a nursing home on a temporary basis following abuse, but we then had to raise a second safeguarding alert against what was supposed to be a place of safety due to a range of concerns including deprivation of liberty and failure to give medication appropriately.

This home was known by Merton to be considered one of the worst in the borough following an independent visit by Merton Seniors Forum through their Dignity in Care work⁶ and is rated as requiring improvement by CQC.

Cuts to services including **staffing cuts** at day centres, and cuts to mental health services among others are also having a negative impact.

We are aware of a situation in a day centre for people with learning disabilities where there was a fight between 2 disabled adults and there were no staff available to intervene. This hadn't happened before staffing was reduced.

There are also now fewer excursions and more large group sessions – a return to the days of day centres as "holding pens" rather than "community centres". Additionally, High Path Community Centre is being closed and possibly relocated, again without consultation, as Merton is selling the land to Harris Academy. The Council promised to let centre users know where the new location would be by the end of October. It is now November, and still no news.

The cuts to adult social care have also seen the loss of good social work staff due the pressures of the system. Relationships and expertise are lost which impacts on the quality of service and the direct support disabled people receive.

_

⁶https://mertonseniorsforum.com/dignity-in-care/

In fact, earlier this year we had a call from a social worker alleging that the situation in Merton was dangerous and putting people at risk due to low staffing levels, high sickness absence, loss of senior expertise and use of inexperienced locums.

Any negative impact on the disabled person, impacts **family carers** too. Such poor support for carers means that when resources are cut, such as community centres or adult education, as has happened locally, carers are pushed to breaking point and disabled people either end up in respite, or may no longer be able to live at home with their family.

In one example, we are aware of a disabled person who repeatedly went to the doctor for stomach pains, which were ignored until the point of the person needing hospitalisation. This resulted in an invasive operation and intensive aftercare was required at home. This fell to the family carer, with limited support from district nurses. There was no reassessment of either of their needs, despite the carer repeatedly asking for this. Both the disabled person and the family carer ended up in crisis as a result.

The impact of future cuts to ASC in Merton

Merton Council has cut the Adult Social Care budget by £23,908,000 (£24 million) between $2011/12 - 2016/17^7$. At the same time, as support is being cut, more people need support. In particular, older people, people with dementia, and older people with learning disabilities, are all increasing in number in Merton.⁸ This reflects the national picture⁹, however, it is particularly problematic for Merton which is already a low-spending borough on ASC.¹⁰ In addition, Merton has a large (and statistically significant) gap in how disabled people rate their wellbeing compared to how non-disabled people rate their wellbeing. This should be an area of concern for the Council given the Wellbeing Principle at the heart of the Care Act. 11

⁷ ASC Budget Savings Consultation 2015-2019 (no online copy)

⁸ ASC Budget Savings Consultation 2015-2019 (no online copy)

⁹ http://data.parliament.uk/writtenevidence/committeeevidence.svc/evidencedocument/communitiesand-local-government-committee/social-care/oral/42401.pdf

ASC Budget Savings Consultation 2015-2019 (no online copy)

¹¹ http://www.merton.gov.uk/presentation charts merton residents 2014 .pdf

The current position is that there is a forecast overspend of over £7million¹² for ASC.

Given the already negative impact of cuts highlighted in the previous section, it is evident that this figure is better described not as an "overspend" but is rather as a reflection of the fact that the planned level of cuts to services to date were in fact totally unachievable when faced with the reality of statutory duties and what support people need. In fact, Merton CIL has on a number of occasions made the point that the planned level of cuts to ASC is not achievable.

We have also previously highlighted the cumulative impact of not only cuts to social care but also cuts to other local services including education and housing, which combined with the national austerity agenda is resulting in disabled people facing significant disadvantage across all areas of their lives.

The welfare benefit reforms that the government brought in through the Welfare Reform Act 2012 are having a significant and disproportionate negative impact on Disabled people, which seriously jeopardises Disabled people's standard of living and reduces the level of social protection. Cuts to benefits and Local Government together bear 50% of planned cuts in the Treasury Spending Review. Recently, four four different reports have concluded that the cuts associated with Welfare Reform have disproportionately impacted on disabled people. One report demonstrates that Welfare Reform targets people in poverty and disabled people. Disabled people who need to access both benefits and social care are affected 6 times more than non-disabled people resulting in an annual reduction in income of over £6,000 per person.

¹² http://democracy.merton.gov.uk/documents/s14554/Financial%20Monitoring.pdf

¹³ Evidence of Breaches of Disabled People's Rights Under the UN Convention on the Rights of Persons with Disabilities, Inclusion London, 2015

¹⁴ Wood C (2013) Destination Unknown: April 2013. London, Demos.

¹⁵ Duffy S (2014) Counting the Cuts: what the Government doesn't want the public to know. Sheffield, The Centre for Welfare Reform

¹⁶ Reed H & Portes J (2014) Cumulative Impact Assessment: A Research Report by Landman Economics and the National Institute of Economic and Social Research (NIESR) for the Equality and Human Rights Commission. London, Equality and Human Rights Commission.

¹⁷ Young J (with Nolan A) (2014) (Dignity and Opportunity for All: securing the rights of disabled people in the austerity era. London, Just Fair.

 $^{^{18}}$ Duffy S (2014) Counting the Cuts: what the Government doesn't want the public to know. Sheffield, The Centre for Welfare Reform

As a consequence, Disabled people are facing disadvantage across key areas of their lives¹⁹, and are experiencing significant health inequalities²⁰. Barriers to employment, accessing the community, poverty and homelessness follow.²¹

Within this context of disadvantage and discrimination against disabled people, the failure of Merton Council to draw in all of the funds to which it is entitled, such as the 2% ASC Precept, is, at best, described as short-sighted.

It should be remembered that the precept, worth around £2 million, could have been added to people's Council Tax bills without any impact on people's pockets, because a GLA precept was ending at the same time. This was known to the Council but the decision was still made not to add the precept, against the advice of the voluntary sector and many local residents who responded to petitions and surveys early in 2016.

Merton need to seriously look at themselves because whatever they're doing they're not doing it well (Merton CIL member)

Instead of applying the precept, a Mitigation Fund was set up using funding allocated from elsewhere and which was sold in as a fund for Council officers and the voluntary sector to access to ensure that people weren't being disadvantaged by the cuts. Very quickly after the budget was set in March 2016, it was made clear that this Mitigation Fund was in fact a reserve pot to off-set failure to meet cuts in ASC. At just £1.3milllion, this was clearly inadequate for the purpose.

In addition to more people needing support, a failure to draw in all the money to which the local authority is entitled, and a £7million+ overspend, a further £2 million cut is planned from the ASC 2017/18 budget. Given the existing concerns and impact of cuts to date, the idea that more should be cut, seems irresponsible.

1

¹⁹ The Equality Act 2010: The Impact on Disabled People, House of Lords Select Committee on the Equality Act 2010 and Disability, 2016

²⁰ Is Britain Fairer? Equalities and Human Rights Commission, 2015

²¹ Evidence of Breaches of Disabled People's Rights Under the UN Convention on the Rights of Persons with Disabilities, Inclusion London, 2015

The cuts currently planned in ASC for 2017/18 are²²:

- £600,000 in "prevention" ie voluntary sector grants
- £100,000 in "staff savings"
- £456,000 in "commissioned services" including supporting people
- £1,042,000 in "support packages" ie cuts of 5-15% on average per person

Although 2017/18 budget-setting is now taking place, none of these cuts are available for discussion or scrutiny in any of the papers, such as the latest business plan.²³ None of these £2million-worth of cuts for 2017/18 have undergone any consultation or scrutiny previously, as all of the discussions and consultation in the previous budget-setting process focussed on 2016/17 only, as was made extremely clear at the time.²⁴

The Council's MTFS approach to budget-setting is creating a situation where only new, year-ahead cuts are being scrutinised. For cuts which were put in the budget in previous years, they were not discussed at the time and they don't come up for discussion again in Council papers. In this way, they Council can plan deep cuts 2 or 3 years ahead, and they never get discussed or scrutinised. It is exactly this process which is being used to hide £2 million worth of cuts to ASC next year. In a recent Judicial Review brought by a Merton CIL member, the Council insisted that cuts planned in previous years were provisional and not set in stone. This is clearly not the case given the way budgets are being set and scrutinised.

We have previously raised our concerns about the Councils failure to properly scrutinise cuts to services and the Council has failed to take any action on this matter. We are extremely concerned that cuts are going ahead without scrutiny or consultation, in particular as we appear to be nearing a tipping point in terms of the viability of services²⁵. In short, everything we and our service users have experienced to date indicates that the Healthwatch Merton²⁶ report was an accurate predictor of the

http://democracy.merton.gov.uk/documents/s14555/Business%20Plan.pdf

Page 267

df

²² http://www.merton.gov.uk/asc budget savings consultation 2016-2019 easy read version final.pdf

http://www.merton.gov.uk/health-social-care/adult-social-care/adult-social-care-consultation.htm http://www.parliament.uk/business/committees/committees-a-z/commons-select/communities-and-

local-government-committee/inquiries/parliament-2015/adult-social-care-16-17/ ²⁶http://www.healthwatchmerton.co.uk/sites/default/files/hwm_asc_focus_groups_write_up_report.p

issues facing local older and disabled people following cuts to ASC. As cuts deepen, the wellbeing, dignity, independence and life chances of disabled people are being eroded in Merton.

The value and legitimacy of the consultation exercise

People are saying to me on the streets that they would be happy for council tax to be increased if it means protecting care services with older and vulnerable people (Merton CIL member)

Merton Council is conducting what has been called a consultation on 'Council Tax and Council Spending'. We have already expressed our concerns about this process, and about the rival consultation promoted by the Leader of the Council, on several occasions²⁷.

One of our concerns is that the official consultation risks encouraging people to opt for a Council Tax freeze because of the way in which information is presented; specifically that disabled people are invisible within it, and there is no clear information given on what ASC is for or why it is important - contrary to what was promised by the Leader.²⁸ The information that is available, is misleading and confusing.

Spontaneous reactions to the consultation from our members included people asking why they were being compared to rubbish collection, why the precept was even part of the consultation, why it wasn't properly explained. Some members refused to complete the form at all because they felt it was misleading or "morally vague"

(Merton CIL Members Group November 2016)

I don't understand the difference between the options [1.99%, 2%, 3.99%] (Merton CIL member)

²⁷ To the Leader, the Cabinet Member for ASC, and Director of Social Care and Housing; at the Health and Social Care Forum and Scrutiny; on our website http://www.mertoncil.org.uk/news/news-2016/council-tax-consultation-row-u/ 28 http://www.mertoncil.org.uk/news/news-2016/concerns-about-council-tax-con/

I don't like this consultation. It makes me feel uncomfortable. I'm tired of seeing disabled people take the brunt of the cuts (Merton CIL member)

Quite apart from any moral argument and a breach of commitments made by the Council to have a fair debate, the appearance of a rival consultation²⁹ has additionally created significant confusion around the consultation process and the decision-making process. It is presented in such a way that a reasonable person would believe that this is a Merton Council publication, and therefore, official Merton Council view, and they are likely to believe that this is in fact the official consultation.

Despite being reassured³⁰ that the rival consultation responses won't be counted by the Council, we are very concerned that the distribution of this rival consultation has both undermined the official consultation, and created doubt around the findings of the official consultation; it may reduce responses overall, and residents may be influenced to respond asking for a freeze because they have been told that is what the Leader/Council wants. Certainly it appears that the outcome is predetermined to not raise Council Tax given that the letter signed by the Leader refers is "strongly-minded not to increase your council tax"³¹ and the official consultation says "we have frozen council tax since 2010 and promise to do so until March 2019". ³² It is extremely difficult to see the value of engaging in such a flawed process.

We hear the Leader saying he wants to keep promises but what's one more broken promise if it means protecting people? (Merton CIL member)

At Merton CIL we have been particularly concerned by the way in which the Council focuses very narrowly on budgets, as opposed to looking at the impact of spending and budget cuts. As we have repeatedly pointed

_

²⁹ http://www.mertoncil.org.uk/assets/documents/councillors-rival-survey

³⁰ Email from LBM CEO Ged Curran 27/10/2016

³¹ http://www.mertoncil.org.uk/assets/documents/councillors-rival-survey

³² http://www.mertoncil.org.uk/assets/documents/review-of-council-tax-consulta

out, pound for pound, a cut in support for disabled people has a far greater impact on people's lives, compared to a cut in street sweeping, for example. In fact, the way in which the Council's official consultation asks the public to rank services, as if rubbish collection was equivalent to supporting independence for disabled and older people, is deeply disturbing.

They are comparing disabled people's lives to bin collection. I can't tell you how that makes me feel (Merton CIL member)

Furthermore, the overt focus on cost perpetuates the very negative rhetoric that disabled people are costly; it puts a value equation on our lives which then feeds into discussions of worth. Very quickly this becomes a discourse around scrounging and cheating, and inflames hate crime, which has been seen in national level debates.

Given the inclusion of the precept in the consultation, in essence, this is a process which asks residents to decide whether or not disabled people should be supported to live independent lives. We cannot imagine any other context where it would be deemed acceptable to hand such power to one group over another, and we don't find it acceptable here.

The Council is asking my neighbours to decide whether or not I should live independently and with dignity. They don't have that right! (Merton CIL member)

There are numerous examples of disabled people being invisible within this consultation process and there are strong indications that this is not merely an accidental omission, but rather an active decision on the part of Merton Council. Libraries, parks, leisure centres, waste collections, children and older people are all featured. Given that the precept in particular primarily concerns support for disabled people and older people, why no images of disabled people? Disabled people are only mentioned in the survey itself, and then only in the rankings.

The rival consultation goes further, listing the council's statutory duties, but not mentioning disabled people. It even highlights the fact that the average person is over £1,000 less well off due to austerity, but failing to mention that a disabled social care user is actually over £6,000 less well off. Why are disabled people being erased from the debate in this way?

Conclusions and recommended actions

Merton CIL has been putting significant effort into working together with Merton Council for a number of years and creating an environment where disabled people are able to speak up and be heard.

The instances where disabled people's voices have been pushed aside by Merton this year alone, culminating in this divisive consultation process, take us further apart and makes it increasingly difficult for us to represent the views of our members and service users. This year's consultation has been a retrograde step in terms of engagement compared to last year. This year we had a reasonable expectation that cuts to services would be consulted on with local disabled people, and yet have been told that the Council has taken legal advice and decided not to.

At Merton CIL we have begun to ask ourselves, at what point does poor service and lack of engagement become discrimination against disabled people?

The level of cuts to services, the breaches of the Care Act and failure to understand the wellbeing principle, breaches of people's rights by Merton, some of which are described above, are not inevitable. While we acknowledge the cuts imposed by Central Government, Merton has always had a choice about how it distributes the money it has. Merton has a choice about how it raises income too.

Taking all of the above on board, looking ahead to 2017/18 our recommendations are to:

- Improve scrutiny processes by ensuring the full scale of cuts to services is available to debate
- Improve consultation processes

- Implement the 2% precept
- Remove the £2 million cut from ASC for 2017/18
- Ringfence the Former ILF Recipient Grant for former ILF recipients, in line with previous council policy
- As requested by the Leader, 33 identify "pots" of funding which could be used to support ASC; for example the £2 million expected savings from the move to Wheelie Bins across the borough
- Look to best practice from other Councils who have made different choices, such as cancelling homecare charging and setting up a local disabled people's commission³⁴, or having strength-based conversations with people, rather than the deficit model³⁵
- Write-off the £7 million overspend (cover from reserves of £101million³⁶) in order to bring in some stability to ASC and enable planning from a realistic starting point
- Take responsibility for ensuring that independence and dignity is a "doorstep issue" in Merton

Abbreviations

ASC Adult Social Care

CEO Chief Executive Officer
CQC Care Quality Commission

CIL Centre for Independent Living

ILF Independent Living FundGLA Greater London AuthorityLBM London Borough of Merton

MTFS Medium Term Financial Strategy

PA Personal Assistant

For more information contact:

Lyla Adwan-Kamara

Email: <u>lyla@mertoncil.org</u> Telephone: 0203 397 3119

www.mertoncil.org.uk

http://www.mertoncil.org.uk/assets/documents/call-in-letter

https://www.lbhf.gov.uk/articles/news/2016/08/hf-council-launch-disabled-people-s-commission

http://data.parliament.uk/writtenevidence/committeeevidence.svc/evidencedocument/communities-and-local-government-committee/social-care/oral/42401.pdf

³⁶ http://www.merton.gov.uk/appendix 1 - summary accounts.pdf

This is the response of the Merton Liberal Democrats to Merton Council's "Have your say on council tax and council spending".

Our views are as follows:

- A. We feel this consultation is poorly drafted, and we cannot be sure that the results will be representative (and therefore conclusive). The difficulties with the consultation are multitude lack of information, unclear questions, lack of detail on weighting or demographic monitoring to ensure a representative response. In an open letter to Merton's leader and Chief Executive, Cllr Mary-Jane Jeanes highlighted a number of these issues and asked for specific assurances, but has so far not received a reply. Furthermore, it's clear that this consultation is merely to paper over disagreements in the local Labour party. As such, we have concerns about the results of this consultation being used to direct administration policy and the claims that will be made about the consultation.
- B. *In response to Question 1:* our local address is FREEPOST RRZS-UZCX-BAGL, 35 Linkway, London, SW20 9AT.
- C. In response to Question 2: that we feel the failure to use the adult social care precept in the current financial year, when it wouldn't have cost residents a penny, was a failure to meet the administration's stated priority to "Maintain services within limits to the vulnerable and elderly" and has made it more difficult to do that in future years. We wonder what they consider "All the rest should be open for discussion" actually means in the context of such wide and vague priorities?
- D. In response to Question 3: Merton Liberal Democrats believe that radical thinking is needed about how we fund local services sustainably in the current environment specifically adult care services and protecting vulnerable children. This should be the administration's priority. There is little-to-no evidence this is happening at the moment. Asking people which of 0%, 2% or 3.99% they prefer each year, for the next two years, isn't really the right question. Merton's administration is literally ticking boxes (or indeed, asking the public to do so). Merton Liberal Democrats have previously raised ideas like a "wellbeing innovation fund" to try to test and develop new services that would increase wellbeing and resilience. We have also called for "budget open days" to increase public knowledge about, and engagement in, setting the budget.
- E. *In response to Question 4*: we believe that the administration should fully protect services that give people the opportunity to live their lives to their full potential. The three options we would tick from the list are:
 - Care services for older or disabled people including homecare and residential care
 - Protecting vulnerable children and young people including support for children with disabilities
 - Activities for young people
- F. In response to Question 5: How are we protecting these services at the moment? How would Merton "protect them least of all"? It actually looks like we're being asked which services should have less money spent on them than currently? If so, we need to know how much they've already been cut and what the impact would be of cutting them further, to make a decision.
- G. In response to Question 6: Merton Liberal Democrats would encourage work towards real participatory democracy on budgets, both to increase understanding of the decisions needed and their impacts, but also to increase democratic control and the possibility of innovation by getting more people involved.
- H. In reponse to Question 7: we reject the idea that we can answer this question as part of a box ticking exercise to cover the cracks in Labour's local leadership. The public deserve better than that, and some real political leadership and bravery. We believe that the adult

- social care precept should have been levied in 2016/17 (when it wouldn't have resulted in residents paying more council tax); and that Merton Council should definitely levy it in 2017/18 to at least restore the council tax base to where it should have been this year. Probably it should be used in 2018/19 too, but it's a poorly worded question that expects us to tick one of four options to cover 2 years' worth of decisions.
- I. In response to Question 8: See our comments in paras A, D above. Further to the ideas outlined in these paragraphs, Merton Liberal Democrats feel that as part of the consultation, the administration should be working in partnership with the local NHS and should have an understanding of the impact of social care investment on NHS services i.e. if we don't spend additional money on social care services will it have an even bigger impact on the NHS? Could additional investment free up some NHS services and prevent 'bed blocking' etc? So far the consultation completely sidesteps any links between social care and healthcare more broadly.



Merton CCG 5th Floor 120 Broadway London SW19 1RH Tel No 020 3668 1917

Ged Curran
Chief Executive
London Borough of Merton

By Email

3 November 2016

Dear Ged.

RE St Helier

I was very disappointed to read the letter and questionnaire sent out to residents in St Helier ward that appeared to be signed off by the leader of the council. The opinion of our governing body is that the letter is misleading and fails to inform residents of all the key issues involved in the decision on whether to increase council tax and/or levy the social care precept.

The attached questionnaire seems to be a parallel survey to the official consultation survey and is so leading as to be meaningless if the intention is genuinely to engage with an informed population on this critical issue. Without some prior knowledge of the underlying issues, it would be very hard to imagine anyone responding to this questionnaire in any way other than to support the leader's recommendation to not increase council tax.

In our meetings when we discussed the consultation we had been led to believe that there would be an open and honest attempt to determine the views of the population on whether to raise the social care precept. This is only possible if the people of Merton are fairly presented with the facts and their views are tested with a well-designed and impartial survey. The letter sent out to St Helier residents obviously falls far short of what we had been led to expect.

Please could you explain how the council is going to deal with responses to the parallel questionnaire that was sent out to St Helier residents. We are firmly of the belief that these cannot be given the same weight as either responses to the official consultation

survey or considered written responses to the consultation. Please do treat this letter from me as an additional part of Merton CCG's response to the consultation (further to the letter that I previously sent setting out our organisation's position).

With best wishes,

Dr Andrew Murray Clinical Chair Merton CCG



c/o 120 The Broadway 5th Floor Wimbledon SW19 1RH Tel: 020 8668 8165

Councillor Stephen Alambritis, Leader of the Council Ged Curran, Chief Executive London Borough of Merton

BY EMAIL

11 October 2016

Dear Stephen and Ged

Re: Better Care Fund and mandatory contribution towards social care funding

Following our meeting on 21st September we agreed that I would write formally to you to be clear regarding Merton CCG's position related to the Better Care Fund (BCF) investment into 2017/18 and the interrelationship with the adult social care precept. This has been discussed with our Governing Body in detail and I have their full support in this approach.

A total of 144 out of 152 London boroughs, counties, metropolitan districts and unitaries in England will have deployed the adult social care precept over 2016-17, raising £382m. Government figures show average council tax will have climbed 3.1% on last year. The figure would have risen just 1.6% without the adult social care precept, which added 1.5% towards the rise. The Local Government Association has consistently warned the precept will fail to raise sufficient funding to cover social care costs.

The decision made by the London Borough Merton to freeze 2016/17 council tax, and not add on the Adult Social Care precept of 2%, has in our opinion, driven a significant variance to the financial position of adult social care. This has resulted in a challenging environment in which health and care commissioners are operating. We are supportive of the current consultation that is being undertaken by the London Borough of Merton and hope that following this consultation the council will take the positive decision to increase the amount of money it has available to spend on adult social care services.

Our position is therefore as follows:

- At our meeting we confirmed that Merton Clinical Commissioning Group (MCCG) is in a financially challenged position and has agreed a deficit plan with our regulator, NHS England (NHSE). We have produced a Financial Recovery Plan (FRP) to demonstrate a return to financial balance in 2017-18, which incorporates a complete review of all expenditure.
- During 2016/17 we invested £2m above the mandated amount into the BCF. As part of our financial turnaround plan we had considered not proceeding with this additional investment for 2016/17. However, owing to the late notice, our desire to build a constructive working partnership with Merton Council and following agreement on key deliverables for the extra investment, we did invest the extra £2m.
- As a result of this Merton CCG's actions were subject to considerable scrutiny by NHSE and it has been made clear that any investment made into the BCF for 2017/18 by Merton CCG will be subject to further intense scrutiny in the context of Merton Council's reduced funding of Adult Social Care.
- We noted that in 2016/17 the cost of delivering social care coupled with the increased demand for social care has, along with healthcare, risen nationally. For this reason the vast majority of local authorities raised their council tax, including the addition of the precept, to assist in covering these increases. We are disappointed that Merton Council did not do this opting instead to freeze council tax and reduce investment in social care. This was done at a time that Merton CCG invested £2m above the mandated amount. Despite our investment, during our meeting you described the negative impact you are experiencing. This is greatly troubling and I cannot see how this position is tenable.
- For 2017/18 we will not be in a position to provide any extra investment above the mandatory contribution towards social care funding.
- For 2017/18 we will also need to consider whether we can even invest the full mandated amount, especially in light of Richmond CCG's decision to reduce their investment below the mandated amount as part of their financial turnaround.
- Our view is that Merton Council should as a minimum deploy the Adult Social Care precept in 17/18.
- We would also encourage Merton Council to provide additional investment in Adult Social Care and note that raising council tax would facilitate this.
- We would consider extra joint investment into BCF projects with the Council only
 if we were satisfied that the Council was providing adequate funding for social
 care (including use of the precept for this purpose) and were confident that we
 could demonstrate savings for the wider health and social care system as a result
 of any investment.
- Merton CCG will respond to Merton Council's consultation on council tax.

Due to the timing of the consultation, we feel that Merton Council should plan on the basis of a maximum CCG transfer of the mandatory contribution towards social care funding into the BCF, which is currently £3,428K in 2017/18. This will be subject to review and may be increased (as stated above) if the Council takes the appropriate steps to raise council tax and the precept.

I would ask you, on behalf of Merton Council, to consider the concerns the CCG has raised and to respond in a constructive manner to enable us to continue to work together collaboratively.

With best wishes,

Dr Andrew Murray Clinical Chair

Merton CCG

c.c. Karen Parsons - Chief Officer (Designate) and Director of Commissioning Operations, Merton CCG

Andrew Hyslop - Chief Finance Officer, Merton CCG

Simon Williams – Director of Communities and Housing, London Borough of Merton



Mitcham and Morden Labour Party

1 Crown Road Morden SM4 5DD

Tel No: 020 8542 4835

Ged Curran
Chief Executive
London Borough of Merton

By e-mail

25 November 2016

RE: Labour Party Council Tax Survey Results

Dear Ged,

I am writing to advise you of the results of the consultation on Council Tax levels undertaken by myself and the Mitcham & Morden Labour Party.

Our consultation with residents was undertaken to complement the Council's own consultation, and to ensure that the voice of residents in the less affluent east of the borough was heard. Unfortunately, historically, consultations conducted by the Council do not have a very high response rate in this part of the borough, and more often than not the responses that are received come from residents and organisations based in the more affluent, western side of the borough.

This remained the case with regards to the Council's consultation on Council Tax, which saw most responses returned from postcodes primarily based in the Wimbledon constituency. Indeed, the top three postcodes in terms of responses received by the Council are all from Wimbledon, and are all over-represented in terms of the proportion of borough residents they represent. On the other hand, Mitcham – represented by the CR4 postcode – and statistically the less well-off part of our borough, was significantly under-represented in terms of responses received.



On an issue such as Council Tax – a regressive form of taxation that impacts more heavily on the less well-off – I felt that it was important that the voices of <u>all</u> residents were heard. I believe that the results of the Labour Party consultation will be helpful as we seek to represent <u>all</u> the residents of the borough, and will go some way towards balancing the Council's consultation.

You can find the detailed results of our consultation below, as at 24 November. Cabinet will need to take these in to account when making their decision, and they should be included in the report on the consultation.

Constituency Response Totals:

Surveys distributed – c35,000 Total Responses - **2,670** Response rate – 7.5%

- No increase in Council Tax (continue freeze) 1,943 (73%)
- In favour of Council Tax increase 645 (24%)
- Spoiled Ballots 83 (3%)

Of the 24% in favour of a Council Tax rise the breakdown was as follows:

- In favour of Council Tax rise by 1.99% 185 (7%)
- In favour of Council Tax rise by 2.00% for adult social care 268 (10%)
- o In favour of Council Tax rise by 3.99% − **192 (8%)**

Spoiled Ballots

- No Address/Postcode Provided 51
- More than one option voted for 18
- No option voted for 13
- Return Form Shredded/Unreadable 1

Warm regards,

Cllr Stephen Alambritis
Leader of Merton Council

Spephen Hambitis

